## Zibo Seno Electronic Engineering Co., Ltd.



## 10A05G - 10A10G



### lead-free 2002/95/EC

#### **Features**

- Glass Passivated Die Construction
- Low Forward Voltage Drop
- High Current Capability
- High Reliability
- High Surge Current Capability

#### **Mechanical Data**

Case: R-6 / P-600, Molded Plastic

Terminals: Plated Leads Solderable per

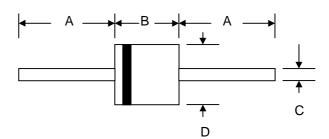
MIL-STD-202, Method 208

Polarity: Cathode Band

Weight: 2.1 grams (approx.)

Mounting Position: AnyMarking: Type Number

• Lead Free: For RoHS / Lead Free Version



10.0A GLASS PASSIV ATED RECTIFIER

R-6/P-600							
Dim	Min	Max					
Α	25.4	_					
В	8.60	9.10					
С	1.10	1.30					
D	8.60	9.10					
All Dimensions in mm							

#### Maximum Ratings and Electrical Characteristics @T<sub>A</sub>=25°C unless otherwise specified

Single Phase, half wave, 60Hz, resistive or inductive load. For capacitive load, derate current by 20%.

Characteristic	Symbol	10A05	10A1	10A2	10A4	10A6	10A8	10A10	Unit
Peak Repetitive Reverse Voltage Working Peak Reverse Voltage DC Blocking Voltage	Vrrm Vrwm Vr	50	100	200	400	600	800	1000	V
RMS Reverse Voltage	VR(RMS)	35	70	140	280	420	560	700	V
Average Rectified Output Current (Note 1) @T <sub>A</sub> = 50°C	lo	10						А	
Non-Repetitive Peak Forward Surge Current 8.3ms Single half sine-wave superimposed on rated load (JEDEC Method)	IFSM	250						Α	
Forward Voltage @I <sub>F</sub> = 10A	VFM	1.00							V
Peak Reverse Current @T <sub>A</sub> = 25°C At Rated DC Blocking Voltage @T <sub>A</sub> = 100°C	lгм	2.0 100							μΑ
Typical Junction Capacitance (Note 2)	Cj	150 80					pF		
Typical Thermal Resistance Junction to Ambient (Note 1)	$R_{ heta}$ JA	10				°C/W			
Operating Temperature Range	Tj	-55 to +150					°C		
Storage Temperature Range	Тѕтс	-55 to +150						°C	

Note: 1. Leads maintained at ambient temperature at a distance of 9.5mm from the case

2. Measured at 1.0 MHz and applied reverse voltage of 4.0V D.C.

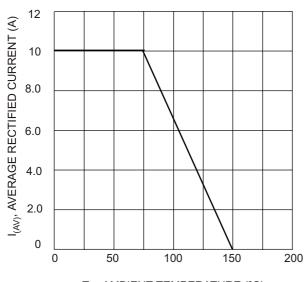
## Zibo Seno Electronic Engineering Co., Ltd.



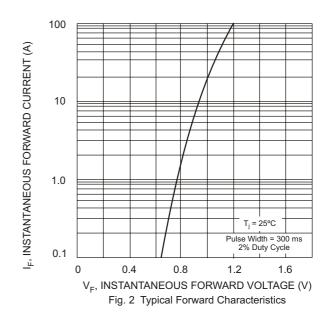
# 10A05G - 10A10G

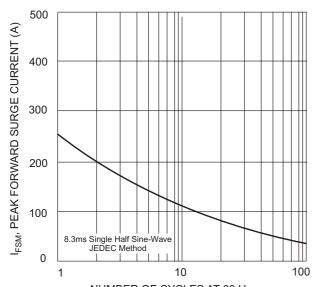






T<sub>A</sub>, AMBIENT TEMPERATURE (°C) Fig. 1 Forward Current Derating Curve





NUMBER OF CYCLES AT 60 Hz Fig. 3 Maximum Non-Repetitive Peak Forward Surge Current

