2SA1603

FOR LOW FREQUENCY AMPLIFY APPLICATION SILICON PNP EPITAXIAL TYPE(Super mini type)

DESCRIPTION

2SA1603 is a super mini package resin sealed silicon PNP epitaxial transistor,

It is designed for low frequency voltage application.

.

FEATURE

Small collector to emitter saturation voltage.

VCE(sat)=-0.3V max

Excellent linearity of DC forward gain.

Super mini package for easy mounting

APPLICATION

For Hybrid IC,small type machine low frequency voltage Amplify application.

MAXIMUM RATINGS(Ta=25)

Symbol	Parameter Ratings		Unit
V_{CBO}	Collector to Base voltage	-50	V
V_{CEO}	Collector to Emitter voltage	-50	V
V_{EBO}	Emitter to Base voltage	-6	V
I _o	Collector current	-100	mA
P _c	Collector dissipation	150	mW
T _j	Junction temperature	+ 125	
T_{stg}	Storage temperature	-55 ~ +125	

JEITA: SC-70 TERMINAL CONNECTER : BASE : EMITTER : COLLECTOR

ELECTRICAL CHARACTERISTICS (Ta=25)

Doromotor	Cumbal	Took and distance		Limits		
Parameter	Symbol	Symbol Test conditions		Тур	Max	Unit
C to E break down voltage	V(BR)ceo	I_{C} =-100 μ A ,R $_{BE}$ =	-50	-	-	V
Collector cut off current	ICBO	V_{CB} =-50 V , I_{E} =0 mA	-	-	-0.5	μА
Emitter cut off current	IEBO	V _{EB} =-4V, I _C =0mA	-	-	-0.5	μА
DC forward current gain	hFE	V_{CE} =-6 V , I_{C} =-1 mA	120	-	820	
DC forward current gain	hFE	V_{CE} =-6 V , I_{C} =-0.1 mA	70	-	-	
C to E Saturation Vlotage	VCE(sat)	I _C =-30mA ,I _B =-1.5mA	-	-	-0.3	V
Gain bandwidth product	fT	V _{CE} =-6V, I _E =10mA	-	200	-	MHz
Collector output capacitance	Cob	V _{CB} =-6V, I _E =0,f=1MHz	_	2.5	_	pF

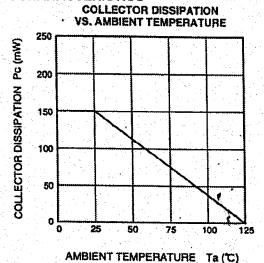
) It shows hFE classification in below table.

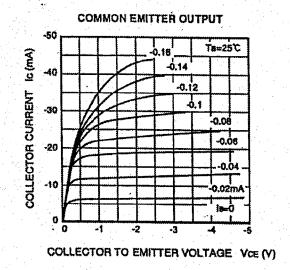
I t em	Q	R	S	Т
h F E Item	120~270	180~390	270~560	390~820

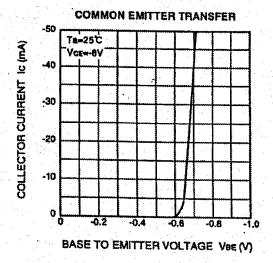
2SA1603

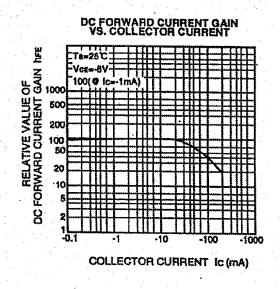
For Low Frequency Amplify Application Silicon PNP Epitaxial Type (Super Mini type)

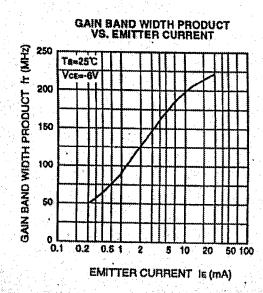
TYPICAL CHARACTERISTICS

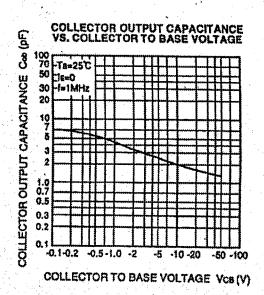














Marketing division, Marketing planning department 6-41 Tsukuba, Isahaya, Nagasaki, 854-0065 Japan

Keep safety first in your circuit designs!

ISAHAYA Electronics Corporation puts the maximum effort into making semiconductor products better and more reliable, but there is always the possibility that trouble may occur with them. Trouble with semiconductors may lead to personal injury, fire or property damage. Remember to give due consideration to safety when making your circuit designs, with appropriate measures such as (1) placement of substitutive, auxiliary, (2) use of non-farmable material or (3) prevention against any malfunction or mishap.

Notes regarding these materials

- These materials are intended as a reference to our customers in the selection of the ISAHAYA products best suited to the customer's application; they don't convey any license under any intellectual property rights, or any other rights, belonging
- Customer's application; they don't convey any license under any intellectual property rights, or any other rights, belonging ISAHAYA or third party.

 ISAHAYA or third party.

 ISAHAYA Electronics Corporation assumes no responsibility for any damage, or infringement of any third party's rights, originating in the use of any product data, diagrams, charts or circuit application examples contained in these materials.

 All information contained in these materials, including product data, diagrams and charts, represent information on products at the time of publication of these materials, and are subject to change by ISAHAYA Electronics Corporation without notice due to product improvements or other reasons. It is therefore recommended that customers contact ISAHAYA Electronics Corporation or an authorized ISAHAYA products distributor for the latest product information before purchasing product listed becomes
- ISAHAYA Electronics Corporation products are not designed or manufactured for use in a device or system that is used under circumstances in which human life is potentially at stake. Please contact ISAHAYA electronics corporation or an authorized ISAHAYA products distributor when considering the use of a product contained herein for any specific purposes, such as apparatus or systems for transportation, vehicular, medical, aerospace, nuclear, or undersea repeater use.

 The prior written approval of ISAHAYA Electronics Corporation is necessary to reprint or reproduce in whole or in part these
- If these products or technologies are subject to the Japanese export control restrictions, they must be exported under a license from the Japanese government and cannot be imported into a country other than the approved destination. Any diversion or re-export contrary to the export control laws and regulations of Japan and/or the country of destination is prohibited.

 •Please contact ISAHAYA Electronics Corporation or authorized ISAHAYA products distributor for further details on these
- materials or the products contained therein.