

Silicon PNP Epitaxial Type Transistor

Features

- High DC current gain:hFE=200TYP
- (VCE=6.0V,IC=1.0mA).
- High Voltage:VCEO=50V
- · RoHS compliant package

Applications

NPN Silicon Epitaxial Planar Transistor.

Audio frequency general purpose amplifier.

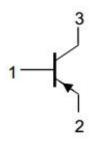
Packing & Order Information

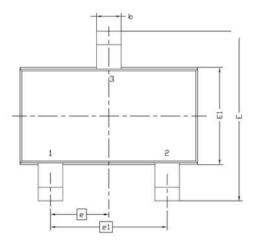
3,000/Reel

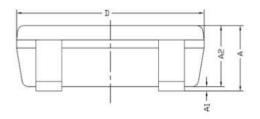


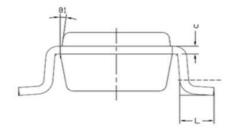
RoHS COMPLIANT

Graphic symbol









Cumbal	MILLIMETERS		
Symbol	MIN	MAX	
Α	0.8	1.2	
A1	0	0.1	
A2	0.7	1.1	
b	0.3	0.5	
С	0.1	0.2	
D	2.7	3.1	
E	2.6	3	
E1	1.4	1.8	
е	0.95 BSC		
e1	1.9 BSC		
L	0.3	0.6	
A1	7° NOM		



Silicon PNP Epitaxial Type Transistor

MAXIMUM RATINGS AND ELECTRICAL CHARACTERISTICS

MAXIMUM RATING @ Ta=25°C unless otherwise specified				
Symbol	Parameter	Value	Unit	
V_{CBO}	Collector-Base Voltage	60	V	
V_{CEO}	Collector-Emitter Voltage	50	V	
V_{EBO}	Emitter-Base Voltage	5	V	
I _C	Collector Current	100	mA	
Pc	Collector Dissipation	200	mW	
Tj,Tstg	Junction and Storage Temperature	-55 to +150	°C	

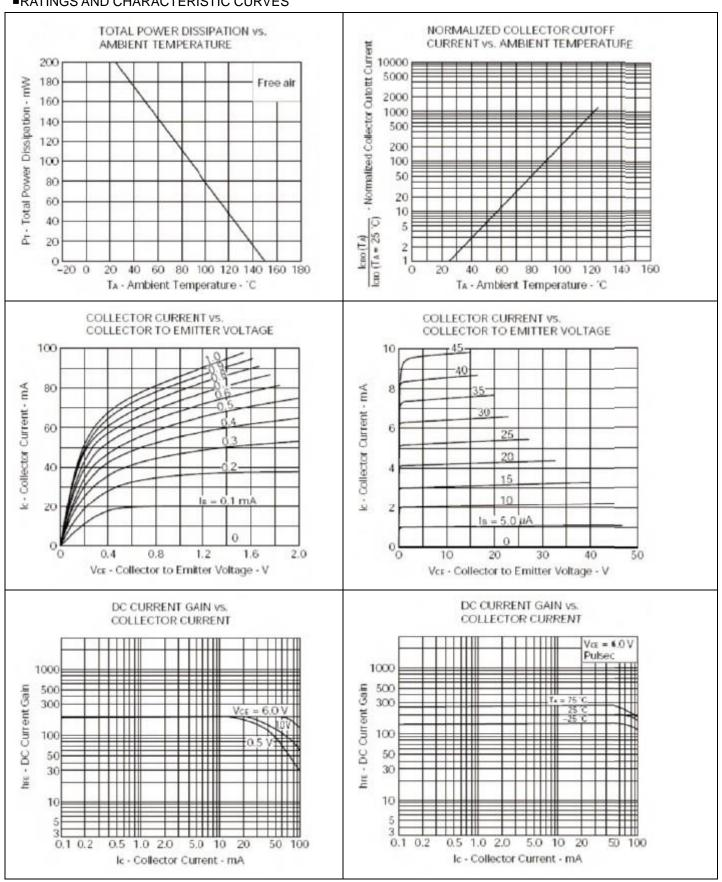
ELECTRICA	ELECTRICAL CHARACTERISTICS @ Ta=25°C unless otherwise specified					
Symbol	Parameter	Test Conditions	MIN	TYP	MAX	UNIT
$V_{(BR)CBO}$	Collector-base breakdown voltage	$I_{C} = 100 \mu A$, $I_{E} = 0$	60			V
$V_{(BR)CEO}$	Collector-emitter breakdown voltage	$I_{C} = 1 \text{mA}$, $I_{B} = 0$				V
$V_{(BR)EBO}$	Emitter-base breakdown voltage	$I_E = 100 \mu A$, $I_C = 0$	5			V
I _{CBO}	Collector cut-off current	$V_{CB} = 60 \text{ V} , I_{E} = 0$				uA
I _{EBO}	Emitter cut-off current	V _{EB} = 5 V , I _C = 0				uA
h _{FE}	DC current gain	$V_{CE} = 6 \text{ V}, I_{C} = 1 \text{ mA}$	90	200	600	
$V_{CE(sat)}$	Collector-emitter saturation voltage	I _C = 100mA , I _B = 10mA		0.15	0.3	V
$V_{BE(sat)}$	Base-emitter saturation voltage	I _C = 100mA , I _B = 10mA		0.86	1.0	V
V_{BE}	Base Emitter Voltage	$V_{CE} = 6 \text{ V}$, $I_C = 1 \text{ mA}$	0.55	0.62	0.65	V
f _T	Transition frequency	$V_{CE} = 6 \text{ V}, I_{E} = -10 \text{ mA}$		250		MHz
C _{ob}	Output capacitance	$V_{CB} = 6 \text{ V}, I_{E} = 0$ f = 1.0MHz		3.0		pF

CLASSIFICATION OF hFE(1)					
Rank	L4	L5	L6	L7	
Range	90-180	135-270	200-400	300-600	
Marking	L4	L5	L6	L7	



Silicon PNP Epitaxial Type Transistor

■RATINGS AND CHARACTERISTIC CURVES





Silicon PNP Epitaxial Type Transistor

Disclaimer

ALL PRODUCT, PRODUCT SPECIFICATIONS AND DATA ARE SUBJECT TO CHANGE WITHOUT NOTICE TO IMPROVE RELIABILITY, FUNCTION OR DESIGN OR OTHERWISE. Bruckewell Technology Inc., its affiliates, agents, and employees, and all persons acting on its or their behalf (collectively, "Bruckewell"), disclaim any and all liability for any errors, inaccuracies or incompleteness contained in any datasheet or in any other disclosure relating to any product. Bruckewell makes no warranty, representation or guarantee regarding the suitability of the products for any particular purpose or the continuing production of any product. To the maximum extent permitted by applicable law, Bruckewell disclaims

- (i) Any and all liability arising out of the application or use of any product.
- (ii) Any and all liability, including without limitation special, consequential or incidental damages.
- (iii) Any and all implied warranties, including warranties of fitness for particular purpose, non-infringement and merchantability.

Statements regarding the suitability of products for certain types of applications are based on Bruckewell's knowledge of typical requirements that are often placed on Bruckewell products in generic applications.

Such statements are not binding statements about the suitability of products for a particular application. It is the customer's responsibility to validate that a particular product with the properties described in the product specification is suitable for use in a particular application. Parameters provided in datasheets and/or specifications may vary in different applications and performance may vary over time.

Product specifications do not expand or otherwise modify Bruckewell's terms and conditions of purchase, including but not limited to the warranty expressed therein.