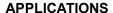


isc Silicon NPN Power Transistor

DESCRIPTION

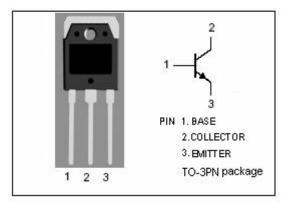
- · High Breakdown Voltage-
 - : V_{(BR)CBO}= 800V(Min)
- · High Switching Speed
- Low Collector Saturation Voltage
- Minimum Lot-to-Lot variations for robust device performance and reliable operation

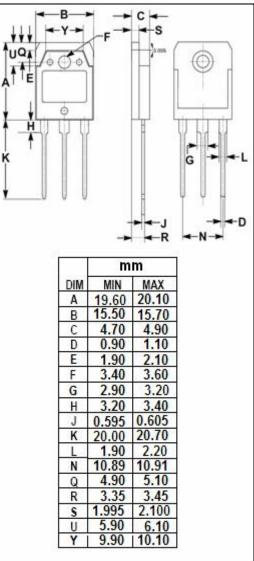


· Designed for high speed switching applications.

ABSOLUTE MAXIMUM RATINGS(Ta=25℃)

SYMBOL	PARAMETER	VALUE	UNIT	
V _{CBO}	Collector-Base Voltage	800	V	
Vceo	Collector-Emitter Voltage	llector-Emitter Voltage 500		
V _{EBO}	Emitter-Base Voltage 8		V	
Ic	Collector Current-Continuous	5	А	
Ісм	Collector Current-Peak	10	А	
l _Β	Base Current-Continuous	3	А	
P _C	Collector Power Dissipation @ T _C =25℃	70	W	
	Collector Power Dissipation @ T _a =25℃	2.5		
TJ	Junction Temperature	150	$^{\circ}$	
T _{stg}	Storage Temperature Range	-55~150	$^{\circ}$ C	







isc Silicon NPN Power Transistor

2SC2833

ELECTRICAL CHARACTERISTICS

Tc=25℃ unless otherwise specified

TC-20 © unicos otherwise specificu								
SYMBOL	PARAMETER	CONDITIONS	MIN	TYP.	MAX	UNIT		
V _{CEO(SUS)}	Collector-Emitter Sustaining Voltage	I _C = 30mA, I _B = 0	500			V		
V _{CE(sat)}	Collector-Emitter Saturation Voltage	I _C = 3A; I _B = 0.6A			1.0	V		
$V_{BE(sat)}$	Base-Emitter Saturation Voltage	I _C = 3A; I _B = 0.6A			1.5	V		
I _{CBO}	Collector Cutoff Current	V _{CB} = 800V; I _E = 0			0.1	mA		
ІЕВО	Emitter Cutoff Current	V _{EB} = 5V; I _C = 0			0.1	mA		
h _{FE-1}	DC Current Gain	I _C = 0.1A; V _{CE} = 5V	15					
h _{FE-2}	DC Current Gain	I _C = 3A; V _{CE} = 5V	8					
f⊤	Current-Gain—Bandwidth Product	I _C = 0.5A; V _{CE} = 10V		3		MHz		
Switching times								
t _{on}	Turn-on Time				1.0	μς		
t _{stg}	Storage Time	I _C = 3A, I _{B1} = -I _{B2} = 0.6A; V _{CC} = 200V			3.0	μς		
t _f	Fall Time				1.0	μS		

Notice:

ISC reserves the rights to make changes of the content herein the datasheet at any time without notification. The information contained herein is presented only as a guide for the applications of our products.

ISC products are intended for usage in general electronic equipment. The products are not designed for use in equipment which require specialized quality and/or reliability, or in equipment which could have applications in hazardous environments, aerospace industry, or medical field. Please contact us if you intend our products to be used in these special applications.

ISC makes no warranty or guarantee regarding the suitability of its products for any particular purpose, nor does ISC assume any liability arising from the application or use of any products, and specifically disclaims any and all liability, including without limitation special, consequential or incidental damages.