

isc Silicon NPN Power Transistor

2SD1530

DESCRIPTION


- Low Collector Saturation Voltage
 : V_{CE(sat)}= 0.5V(Max)@ I_C= 2A
- Collector-Emitter Breakdown Voltage-
- : V_{(BR)CEO}= 80V (Min)
- · Good Linearity of hFE
- High Speed Switching
- Minimum Lot-to-Lot variations for robust device performance and reliable operation

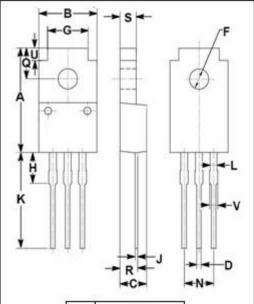
APPLICATIONS

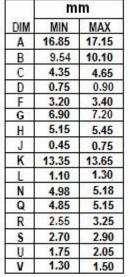
• Designed for power amplifier, power switching applications.

SYMBOL	PARAMETER	VALUE	UNIT	
V _{CBO}	Collector-Base Voltage	130	V	
V_{CEO}	Collector-Emitter Voltage	80	V	
Vebo	Emitter-Base Voltage	7	V	
Ic	Collector Current-Continuous	3	А	
I _{CM}	Collector Current-Peak	6	A	
Pc	Collector Power Dissipation @ T _C =25℃	30	W	
	Collector Power Dissipation @ T _a =25℃	2		
TJ	Junction Temperature	150	°C	
T _{stg}	Storage Temperature Range	-55~150	°C	









isc website: <u>www.iscsemi.com</u>



isc Silicon NPN Power Transistor

2SD1530

ELECTRICAL CHARACTERISTICS

$T_{c}\text{=}25^{\circ}\!\!\!\mathrm{C}$ unless otherwise specified

SYMBOL	PARAMETER	CONDITIONS	MIN	TYP.	MAX	UNIT
V _{(BR)CEO}	Collector-Emitter Breakdown Voltage	I _C = 10mA; I _B = 0	80			V
V _{CE(sat)}	Collector-Emitter Saturation Voltage	I _C = 2A; I _B = 0.1A			0.5	V
V _{BE(sat)}	Base-Emitter Saturation Voltage	Ic= 2A; I _B = 0.1A			1.2	V
I _{CBO}	Collector Cutoff Current	V _{CB} = 100V; I _E = 0			10	μA
I _{EBO}	Emitter Cutoff Current	V _{EB} = 5V; I _C = 0			50	μA
h _{FE-1}	DC Current Gain	I _C = 0.1A; V _{CE} = 2V	45			
h _{FE-2}	DC Current Gain	I _C = 1A; V _{CE} = 2V	60		260	
f⊤	Current-Gain—Bandwidth Product	I _C = 0.5A; V _{CE} = 10V; f= 10MHz		25		MHz

Switching times

t _{on}	Turn-on Time			0.5	μ S
tstg	Storage Time	I _C = 2A; I _{B1} = I _{B2} = 0.1A; V _{CC} = 50V		1.5	μs
tf	Fall Time			0.5	μ S

h_{FE-2} classifications

R	Q	Р
60-120	90-180	130-260

NOTICE:

ISC reserves the rights to make changes of the content herein the datasheet at any time without notification. The information contained herein is presented only as a guide for the applications of our products.

ISC products are intended for usage in general electronic equipment. The products are not designed for use in equipment which require specialized quality and/or reliability, or in equipment which could have applications in hazardous environments, aerospace industry, or medical field. Please contact us if you intend our products to be used in these special applications.

ISC makes no warranty or guarantee regarding the suitability of its products for any particular purpose, nor does ISC assume any liability arising from the application or use of any products, and specifically disclaims any and all liability, including without limitation special, consequential or incidental damages.