

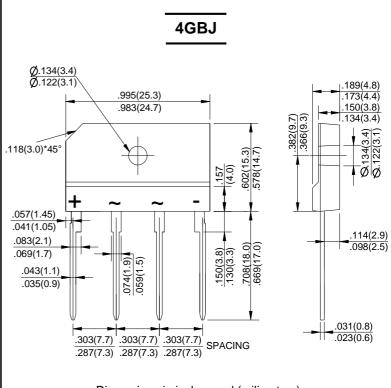
GLASS PASSIVATED BRIDGE RECTIFIERS

REVERSE VOLTAGE FORWARD CURRENT

- 600 Volts
- 8.0 Amperes

FEATURES

- ●Rating to 600V PRV
- Ideal for printed circuit board
- Low forward voltage drop, high current capability
- Reliable low cost construction utilizing molded plastic technique results in inexpensive product
- The plastic material has U/L flammability classification 94V-0



Dimensions in inches and (milimeters)

MAXIMUM RATINGS AND ELECTRICAL CHARACTERISTICS

Rating at 25°C ambient temperature unless otherwise specified.

Single phase, half wave ,60Hz, resistive or inductive load.

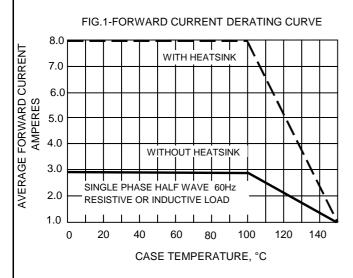
For capacitive load, derate current by 20%

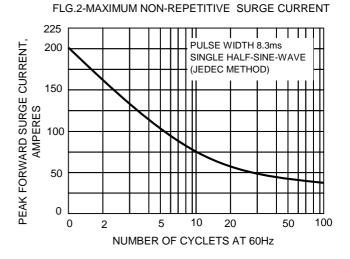
Tor capacitive load, detaile current by 2070			
CHARACTERISTICS	SYMBOL	4GBJ806U	UNIT
Maximum Recurrent Peak Reverse Voltage	VRRM	600	V
Maximum RMS Voltage	VRMS	420	V
Maximum DC Blocking Voltage	VDC	600	V
Maximum Average Forward (with heatsink Note 2) Rectified Current @ Tc=100℃ (without heatsink)	I(AV)	8.0 2.9	Α
Peak Forward Surge Current 8.3ms Single Half Sine-Wave Super Imposed on Rated Load (JEDEC Method)	Ігѕм	200	А
Typical Forward Voltage at4.0A DC	VF	0.89	V
Maximum Forward Voltage at 4.0A DC	VF	0.9	V
Maximum DC Reverse Current @ TJ=25℃ at Rated DC Blocking Voltage @ TJ=125℃	lr	10.0 120	μА
I ² t Rating for Fusing (t<8.3ms)	l ² t	166	A ² s
Typical Junction Capacitance Per Element (Note1)	Сл	55	pF
Typical Thermal Resistance	Rejc	1.8	°C/W
Operating Temperature Range	TJ	-55 to +150	$^{\circ}$
Storage Temperature Range	Тѕтс	-55 to +150	$^{\circ}$

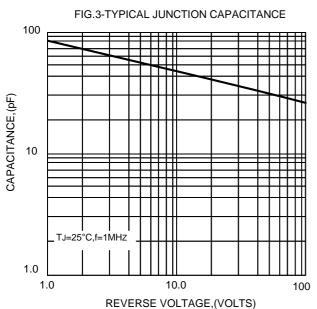
NOTES: 1.Measured at 1.0MHz and applied reverse voltage of 4.0V DC.

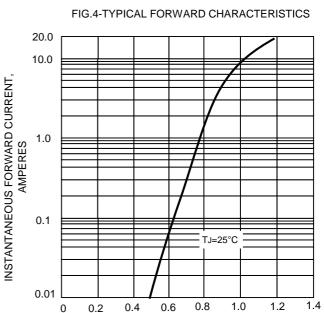
- 2.Device mounted on 75mm*75mm*1.6mm Cu plate heatsink.
- 3.The typical data above is for reference only(典型值仅供参考).



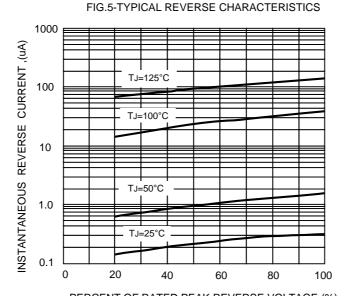








INSTANTANEOUS FORWARD VOLTAGE. VOLTS



PERCENT OF RATED PEAK REVERSE VOLTAGE,(%)

The cruve graph is for reference only, can't be the basis for judgment(曲线图仅供参考)!