AED/ALD17

150 Watts

Total Power: 150 Watts Input Voltage: 48V # of Outputs: Single

Special Features

- High efficiency (96% Typical)
- Industry standard package 16th Brick 0.90" x 1.30"
- High capacitive load limit on start-up
- Output Enable Pin
- Undervoltage lockout
- Over Temperature Protection
- Meets Basic Insulation
- EU directive 2002/95/EC compliant for RoHS



Rev. 04.02.08 AED/ALD17

Electrical Specifications

Input

Input range 36V to 55V

Efficiency 96%@ 9.6V (typical)

Over Voltage Protection 60V typical Input UVLO 36 to 37.5V

Output

Output current 17A max

Line regulation -25% / +15% Vo, nom
Load regulation 5% Vo (typical)
Noise/ripple¹ 90mV (typical)
Over current limit Auto-restart

Over temperature protection 115°C average PCB temperature (autorecovery)

Switching frequency 165kHz

Control

Enable TTL compatible (positive or negative enable logic)

Isolation Voltage

Input to Output 2000Vdc max

Environmental Specifications Operating ambient temperature range -40°C to +85°

Operating ambient temperature range -40°C to +85°C ambient Storage temperature -55°C to +125°C MTBF >1 million hours

Safety
UL, cUL 60950
TUV EN60950





Rev. 04.02.08 AED/ALD17 2 of 2

Americas

5810 Van Allen Way Carlsbad, CA 92008 USA

Telephone: +1 (760) 930 4600 Facsimile: +1 (760) 930 0698

Europe (UK)

Waterfront Business Park Merry Hill, Dudley West Midlands, DY5 1LX United Kingdom

Telephone: +44 (0) 1384 842 211 Facsimile: +44 (0) 1384 843 355

Asia (HK)

14/F, Lu Plaza 2 Wing Yip Street Kwun Tong, Kowloon Hong Kong Telephone: +852 2176 3333

Telephone: +852 2176 3333 Facsimile: +852 2176 3888

For global contact, visit:

www.powerconversion.com techsupport.embeddedpower @emerson.com

While every precaution has been taken to ensure accuracy and completeness in this literature, Emerson Network Power assumes no responsibility, and disclaims all liability for damages resulting from use of this information or for any errors or omissions.

Emerson Network Power.

The global leader in enabling business-critical continuity.

- AC Power
- Connectivity
- DC Power
- Embedded Computing
- Embedded Power
- Monitoring
- Outside Plant
- Power Switching & Controls
- Precision Cooling
- Racks & Integrated Cabinets
- Services
- Surge Protection

EmersonNetworkPower.com

Emerson Network Power and the Emerson Network Power logo are trademarks and service marks of Emerson Electric Co. ©2008 Emerson Electric Co.

Ordering Information Input Voltage Output Current Efficiency² Model Number 38 - 55V 9.6V 17A 96% Typ A(X)D17Q50(N)-(6)(L)

Options:

(X) : "L" = Open Frame / Low Profile

"E" = Heatplate Construction

(N) : "N" = designates Negative Logic Enable (default is Positive Enable with no suffix "N" required)

(6) : "-6" = 3.7mm nominal pin length (default is 5mm nominal pin length with no suffix "-6" required)

(L) : "L" = RoHS Compliant (RoHS 6)

without "L" = RoHS Compliant with lead (Pb) in solder exemption (RoHS 5)

Pin Assignments

Single Output

1. +Vin

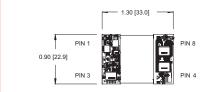
- 2. Enable
- 3. -Vin
- 4. -Vout
- 5. Blank
- 6. Blank
- 7. Blank
- 8. +Vout

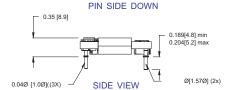
Notes:

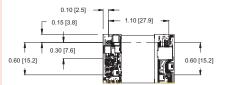
- 20 MHz bandwidth. External 10 uF tant. capacitor in parallel with 1 uF ceramic capacitor placed across the output and secondary return ground.
- Efficiency measurements are typical values taken at 48V input, nominal output, full load
- and $T_A = 25$ °C. 3. All specifications are typical at nominal line, full
- load and T_A = 25°C unless otherwise noted.
 All specifications subject to change without notice.
- Mechanical drawings are for reference only. Dimensions are in inches [millimeters]. Pin placement tolerance ± 0.005 [0.127]. Mechanical Tolerance ± 0.02 [0.5]. Pin diameter, Ø = 0.06" for Pin 4 (-Vout) and Pin 8
- (+Vout), the rest of the pins are Ø = 0.04".6. Technical Reference Notes should be consulted for detailed information when available.
- 7. Warranty 1yr.

Mechanical Drawing

ALD Series

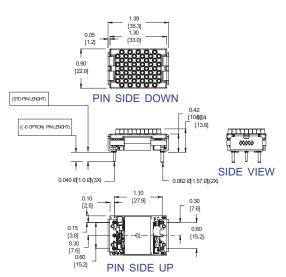






PIN SIDE UP

AED Series



^{*} This is a Preliminary Data Sheet. Astec Power reserves the right to make changes to the information contained herein without notice and assumes no liability as a result of its use or application.