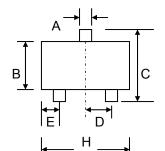


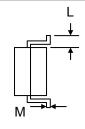
SURFACE MOUNT FAST SWITCHING DIODE



Features

- Very Low Leakage Current
- Dual Diode Series
- Surface Mount Package Ideally Suited for Automatic Insertion
- For General Purpose Switching Applications
- Plastic Material UL Recognition Flammability Classification 94V-0





Mechanical Data

Case: SOT-23, Molded Plastic

 Terminals: Plated Leads Solderable per MIL-STD-202, Method 208

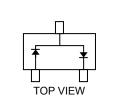
Polarity: See Diagram

Weight: 0.008 grams (approx.)

Mounting Position: Any

Marking: JY

Lead Free: For RoHS / Lead Free Version,
 Add "-LF" Suffix to Part Number, See Page 4



SOT-23			
Dim	Min	Max	
Α	0.37	0.51	
В	1.19	1.40	
С	2.10	2.50	
D	0.89	1.05	
E	0.45	0.61	
G	1.78	2.05	
Н	2.65	3.05	
J	0.013	0.15	
K	0.89	1.10	
L	0.45	0.61	
М	0.076	0.178	
All Dimensions in mm			

Maximum Ratings @TA=25°C unless otherwise specified

Characteristic		Symbol	Value	Unit
Peak Repetitive Reverse Voltage Working Peak Reverse Voltage DC Blocking Voltage		VRRM VRWM VR	85	V
Forward Continuous Current		lF	215	mA
Repetitive Peak Forward Current		IFRM	500	mA
Non-Repetitive Peak Forward Surge Current	@ t = 1.0µs @ t = 1.0s	IFSM	4.0 0.5	А
Operating and Storage Temperature Range		ТJ, Tsтg	-55 to +150	°C

Thermal Characteristics

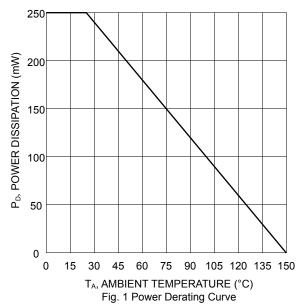
Characteristic	Symbol	Value	Unit
Power Dissipation (Note 1)	PD	250	mW
Thermal Resistance, Junction to Ambient (Note 1)	R JA	500	°C/W

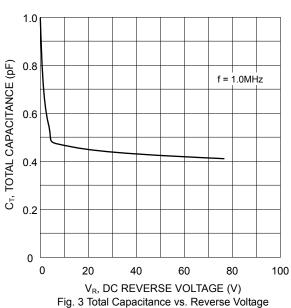
Note: 1. Mounted on FR-4 PC board with minimum recommended pad layout.

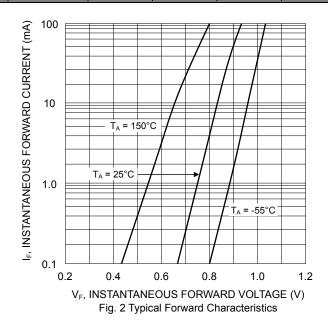


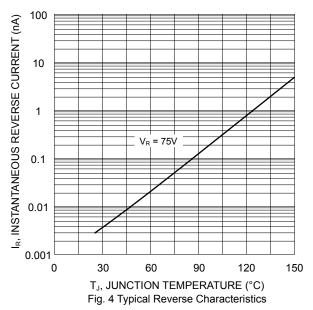
Electrical Characteristics @TA=25°C unless otherwise specified

Characteristic		Symbol	Min.	Тур.	Max.	Unit
Reverse Breakdown Voltage	@ IR = 100µA	V(BR)	85			V
Forward Voltage Drop	@ IF = 1.0mA @ IF = 10mA @ IF = 50mA @ IF = 150mA	VFM			0.9 1.0 1.1 1.25	V
Peak Reverse Leakage Current	@ VR = 75V, TJ = 25°C @ VR = 75V, TJ = 150°C	Irm			5.0 80	nA
Diode Capacitance (VR = 0V, f = 1.0MHz)		C _D			2.0	pF
Reverse Recovery Time (IF = IR = 10mA, IRR = 0.1 x IR, RL = 100Ω)		trr			3.0	μS





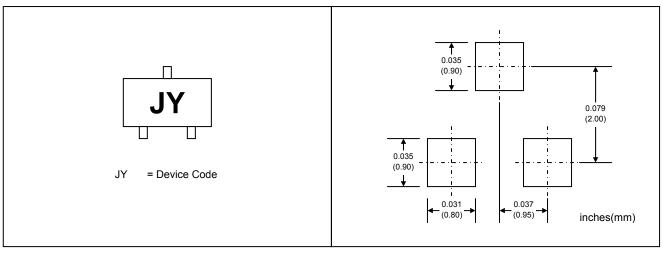




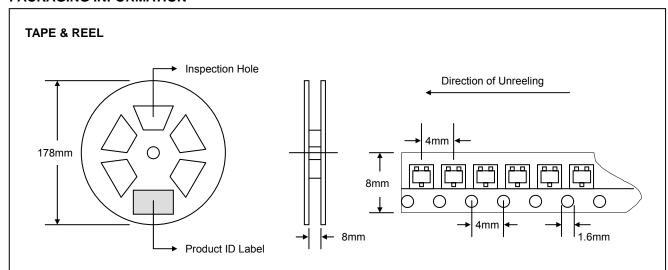


MARKING INFORMATION

RECOMMENDED FOOTPRINT



PACKAGING INFORMATION



Reel Diameter (mm)	Quantity (PCS)	Inner Box Size L x W x H (mm)	Quantity (PCS)	Carton Size L x W x H (mm)	Quantity (PCS)	Approx. Gross Weight (KG)
178	3,000	187 x 187 x 65	15,000	390 x 240 x 420	150,000	10.0

Note: 1. Anti-static plastic reel, white, water clear or blue color. Inspection hole might be varied in different alignment.

2. Components are packed in accordance with EIA standard 481-1 and 481-2.



ORDERING INFORMATION

Product No.	Package Type	Shipping Quantity
BAV199-T1	SOT-23	3000/Tape & Reel

- Shipping quantity given is for minimum packing quantity only. For minimum order quantity, please consult the Sales Department.
- To order RoHS / Lead Free version (with Lead Free finish), add "-LF" suffix to part number above. For example, BAV199-T1-LF.

WON-TOP ELECTRONICS and are registered trademarks of Won-Top Electronics Co., Ltd (WTE). WTE has checked all information carefully and believes it to be correct and accurate. However, WTE cannot assume any responsibility for inaccuracies. Furthermore, this information does not give the purchaser of semiconductor devices any license under patent rights to manufacturer. WTE reserves the right to change any or all information herein without further notice.

WARNING: DO NOT USE IN LIFE SUPPORT EQUIPMENT. WTE power semiconductor products are not authorized for use as critical components in life support devices or systems without the express written approval.

Won-Top Electronics Co., Ltd. No. 44 Yu Kang North 3rd Road,

Chine Chen Dist., Kaohsiung 806, Taiwan **Phone:** 886-7-822-5408 or 886-7-822-5410

Fax: 886-7-822-5417
Email: sales@wontop.com
Internet: http://www.wontop.com

We power your everyday.