

BAV19W~BAV21W

SURFACE MOUNT SWITCHING DIODES

Voltage Range 120-250 Volts Power 410 Watts

Features

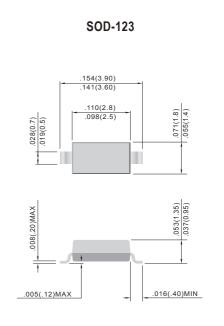
- * Fast switching speed.
- * Surface mount package Ideally Suited for Automatic insertion
- * Electrically Identical to Standard JEDEC
- * High Conductance

Mechanical Data Case: SOD-123, Plastic

Approx. Weight: 0.0104 gram

* Pb free product are available : 99% Sn above can meet Rohs environment substance directive request

Terminals: Solderable per MIL-STD-202G, Method 208



Dimensions in millimeters

Maximum Ratings and Electrical Characteristics

Ratings at 25°C ambient temperature unless otherwise specified. For capacitive load, derate current by 20%.

PARAMETER	SYMBOL	BAV19W	BAV20W	BAV21W	UNITS
Marking Code		A8	A80	A82	
Reverse Voltage	VR	100	150	200	V
Peak Reverse Voltage	Vrm	120	200	250	V
Rectified Current (Average), Half Wave Rectification with Resistive Load and f >=50 Hz	lo	200			mA
Peak Forward Surge Current,1.0us	lfsm	2.5			A
Power Dissipation Derate Above 25°C	Ртот	410			mW
Maximum Forward Voltage at 0.1A	VF	1.0			V
Maximum Reverse Current at TJ=25°C	R	0.1@100	0.1@150	0.1@200	uA
Typical Junction Capacitance(Notes1)	Cl	5.0			pF
Maximum Reverse Recovery (Notes2)	Trr	50			ns
Maximum Thermal Resistance	R∂JA	450			°C / W
Operating Junction and Storage Temperature Range	Tj, Tstg	-55 to +150			°C

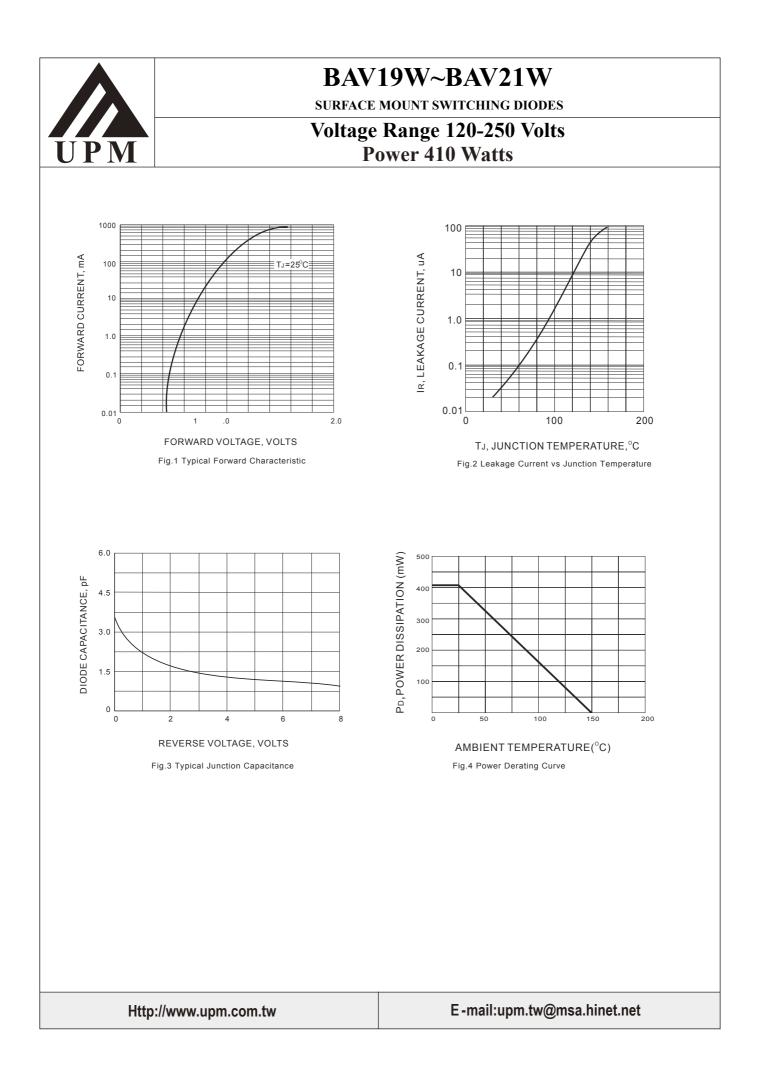
NOTE:

1. CJ at VR=0, f=1MHZ

2.From IF=10mA to IR=1mA, VR=6Volts, RL=100 Ω

Http://www.upm.com.tw

E-mail:upm.tw@msa.hinet.net



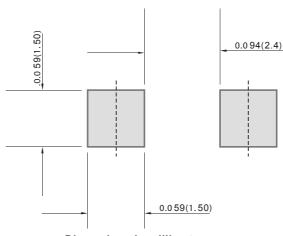


BAV19W~BAV21W

SURFACE MOUNT SWITCHING DIODES

Voltage Range 120-250 Volts Power 410 Watts

Mounting Pad Layout



Dimensions in millimeters

Order Information

Packing information

T/R - 10K per 13" plastic Reel T/R - 3K per 7" plastic Reel

Legal Statement

* Important Notice

This information is intended to unambiguously characterize the product in order to facilitate the customer's evaluation of the device in the application. The information will help the customer's technical experts determine that the device is compatible and interchangeable with similar devices made by other vendors. The information in this data sheet is believed to be reliable and accurate. The specifications and information herein are subject to change without notice. New products and improvements in products and product characterization are constantly in process. Therefore, the factory should be consulted for the most recent information and for any special characteristics not described or specified.

All rights reserved. Reproduction in whole or in part is prohibited without the prior written consent of the copyright owner.

The information presented in this document does not form part of any quotation or contract. The information presented is believed to be accurate and reliable, and may change without notice in advance. No liability will be accepted by the publisher for any consequence of use.Publication thereof does not convey nor imply any license under patent or other industrial or intellectual property rights.