



Temperature Conditioned Low Loss RA SMA Male to TNC Female Bulkhead Cable LL142 Coax

Temperature conditioned low loss RA SMA Male to TNC Female Bulkhead cable assemblies with RF test reports from Fairview Microwave are part of our full line of reliable RF components available to ship same day. These COTS (commercial-off-the-shelf) cable assemblies using LL142 triple shielded coax with expanded PTFE dielectric have traceable processes and materials that are recorded and provided in the included test report. The temperature pre-conditioned coaxial cable and captivated stainless steel RF connectors are assembled with J-STD-001 soldering processes and meet WHMA-A-620 workmanship criteria. The carefully selected materials, temperature conditioning, assembly processes and test sequence ensure a dependable cable assembly for high-reliability applications with wide temperature excursions and where the cost of failure is high. Each serialized SMA to TNC low loss cable assembly is traceable to its component lots and test data ships with every cable.

The data sheet for this low loss temperature tolerant hi-rel cable assembly using LL142 expanded PTFE cable includes specifications, CAD drawing and dimensions that are shown below. Fairview Microwave offers these high-reliability RF cable assemblies with test data and many other RF, microwave and millimeter wave components which allow designers to configure and customize their signal systems however they like. Whether the need is to provide reliable interconnects over wide temperature extremes or have supporting test reports, Fairview Microwave has the right cable assemblies for the job. Fairview can also expertly build your custom RF cable assemblies for you and ship same day.

Referenced Specifications

IPC/V	VHMA-A-620	Requirements and Acceptance for Cable and Wire
		Harness Assemblies
MIL-S	STD-348	Radio Frequency Connector Interfaces for MIL-
		DTL-3643, MIL-DTL-3650, MIL-DTL-3655, MIL-
		DTL-25516, MIL-PRF-31031, MIL-PRF-39012,
		MIL-PRF-49142, MIL-PRF
IPC J	-STD-001	Requirements for Soldered Electrical and Electronic
		Assemblies
IPC J	-STD-006	Requirements for Electronic Grade Solder Alloys and
		Fluxed and Non-Fluxed Solid Solders for Electronic
		Soldering Applications
SAE	AS5942	Marking of Electrical Insulating Materials
SAE	AS23053	Insulation Sleeving, Electrical, Heat Shrinkable, General
		Specifications For

Material Specifications

Component Specification

	•
Cable	LL142 per LL142 datasheet
Connector 1	FMCN1083 per MIL-STD-348
Connector 2	FMCN1077 per MIL-STD-348
Heat Shrink 1	SUMITUBE W3B2(4X) 12/3 per SAE AS23053 as applicable
Heat Shrink 2	SUMITUBE W3B2(4X) 12/3 per SAE AS23053 as applicable
Heat Shrink 3	M23053/4-303-0 per SAE AS23053
Heat Shrink 4	M23053/4-303-0 per SAE AS23053
Solder	SN63 per J-STD-006



Configuration:

- Connector 1: FMCN1083 (SMA Male Right Angle)
- Connector 2: FMCN1077 (TNC Female Bulkhead)
- · Cable: LL142

Features:

- Max Frequency 18 GHz
- 80% Phase Velocity
- Triple Shielded
- FEP Jacket
- Temperature Pre-Conditioned Cable
- J-STD Soldering
- Lot Traceability
- Captivated Stainless Steel Connectors
- Expanded PTFE dielectric
- Serialized Test Data & Report
- In-stock and ships same day

Applications:

- General Purpose
- Laboratory Use
- Extreme Temperatures
- Hi-Reliability
- Unmanned Systems
- COTS Solutions
- Avionics
- Electronic

Countermeasures (ECM)

Fairview Microwave 301 Leora Ln., Suite 100 Lewisville, TX 75056

Tel: 1-800-715-4396 / (972) 649-6678

Fax: (972) 649-6689 www.fairviewmicrowave.com sales@fairviewmicrowave.com





Electrical Specifications

Description	Min	Тур	Max	Units
Frequency Range	DC		18	GHz
VSWR			1.42:1	
Velocity of Propagation		80		%
Capacitance		25 [82.02]	pF/ft [pF/m]
Dielectric Withstanding Voltage (AC)			500	Vrms

Specifications by Frequency

Description	F1	F2	F3	F4	F5	Units
Frequency	1	2	4.5	9	18	GHz
Insertion Loss (Max.)	0.082	0.118	0.172	0.257	0.376	dB/ft
	0.27	0.39	0.56	0.84	1.23	dB/m

Electrical Specification Notes:

Insertion Loss does not include the loss of the connectors. Insertion Loss is estimated as 0.2 dB for the SMA Male Right Angle connector and 0.06*SQRT(FGHz) dB for the TNC Female Bulkhead connector.

Mechanical Specifications

Cable Assembly

Description	Min	Тур	Max	Units
Cable Outer Diameter	0.19	0.195	0.2	in
Weight			0.14 [63.5]	lbs [g]

Ca	ы		Ch			c+	~ =	ict	icc	
c.a	nı	ıe	C.n	ıa	ra	CT	er	ISI	16	

Component		Specification		
Cable Type		LL142		
Impedance		50 Ohms		
Inner Conductor Type		Solid		
Inner Conductor Mat. & Plat.		Copper, Silver		
Dielectric Type		Expanded PTFE Tape		
Number of Shields		3		
Shield Layer 1	S	ilver Plated Copper Tape		
Shield Layer 2		Aluminum Polyester		
Shield Layer 3		Silver Plated Copper Wire		
Jacket Material		FEP		





Connector Characteristics

Description Coni		Connector 1		Conne	ector 2	
Type S		MA Male Right Angle		TNC Female Bulkhead		
Specification		MIL-STD-348		MIL-S	ΓD-348	
Impedance		50 Ohms		50 C)hms	
Contact Mat. & Plat.	Berylliu	m Copper, Gold over Nick	el	Beryllium Copper	, Gold over Nickel	
Contact Plating Spec.		50 μin minimum		50 μin n	ninimum	
Dielectric Type		PTFE		PTFE		
Outer Conductor Mat. & Pla	at.			Passivated S	tainless Steel	
Outer Conductor Plating Sp	ec.			SAE-AN	1S-2700	
Body Mat. & Plat.	Pas	sivated Stainless Steel		Passivated Stainless Steel		
Body Plating Spec.		SAE-AMS-2700		SAE-AMS-2700		
Coupling Nut Mat. & Plat.	Pas	sivated Stainless Steel				
Coupling Nut Plating Spec.		SAE-AMS-2700				
Hex Size		5/16 inch				
Seal Gasket Material		Silicone Rubber				
Contact Gage Spec.		0.000 in min		0.187 in min		
Insulator Gage Spec.		0.000 in min	0.000 in min 0.188 to 0.208 in		0.208 in	

Environmental Specifications

Description		Specification
Temperature Operating Ran	nge -	55 to +125 deg C

Compliance Certifications (see product page for current document)

Process Specifications

Process	Specification
Cable Preconditioning	5 cycles, -55 °C to +125°C, 20 minute dwells
Soldering	in accordance with J-STD-001, class 3
Marking	shall meet the adherence requirements of SAE AS5942
Workmanship	shall be in accordance with IPC/WHMA-A-620, class 3

Tests and Inspections

Test	Sampling
Connector Gaging (pin and insulator position)	100%
Insertion Loss	100%
VSWR	100%
Dielectric Withstanding Voltage (DWV)	100%
Visual - workmanship, configuration and marking	100%
Length	C=0, 1.5 AQL

301 Leora Ln., Suite 100, Lewisville, TX 75056 | Tel: 1-800-715-4396 / (972) 649-6678 / Fax: (972) 649-6689





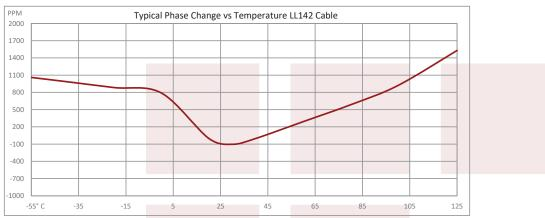
Mass C=0, 1.5 AQL

Plotted and Other Data

Notes:

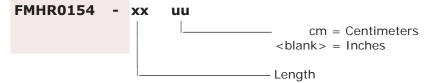
• Values at 25°C, sea level.

Typical Performance Data



How to Order

Part Number Configuration:



Example: FMHR0154-12 = 12 inches long cable

FMHR0154-100cm = 100 cm long cable





Cable Assembly Length Tolerances:

Imperial	English	Metric		
"L" ≤ 1 ft	+0.5 in / -0 in	"L" ≤ 0.3 m	+12.5 mm / -0 mm	
1 ft < "L" ≤ 5 ft	+1 in / -0 in	0.3 m < "L" ≤ 1.5 m	+25 mm / -0 mm	
5 ft < "L" ≤ 10 ft	+2 in / -0 in	1.5 m < "L" ≤ 3 m	+50 mm / -0 mm	
10 ft < "L" ≤ 25 ft	+3 in / -0 in	3 m < "L" ≤ 7.5 m	+75 mm / -0 mm	
25 ft < "L"	+2%"L" / -0%"L"	7.5 m < "L"	+2%"L" / -0%"L"	

^{*} Cable Length = "L"

Temperature Conditioned Low Loss RA SMA Male to TNC Female Bulkhead Cable LL142 Coax from Fairview Microwave has same day shipment for domestic and International orders. Our RF, microwave and fiber optic products maintain a 99% availability and are part of the broadest selection in the industry.

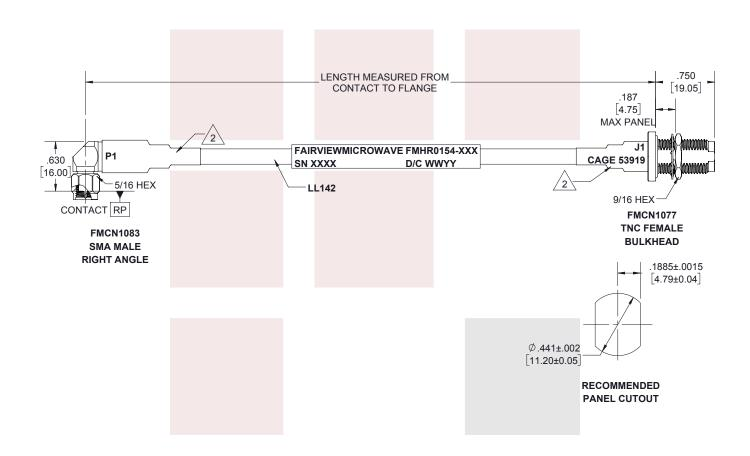
Click the following link to obtain additional part information: Temperature Conditioned Low Loss RA SMA Male to TNC Female Bulkhead Cable LL142 Coax FMHR0154

URL: https://www.fairviewmicrowave.com/temperature-conditioned-ra-sma-male-tnc-female-cable-II142-coax-fm-hr0154-p.aspx

The information contained in this document is accurate to the best of our knowledge and representative of the part described herein. It may be necessary to make modifications to the part and/or the documentation of the part, in order to implement improvements. Fairview Microwave reserves the right to make such changes as required. Unless otherwise stated, all specifications are nominal. Fairview Microwave does not make any representation or warranty regarding the suitability of the part described herein for any particular purpose, and Fairview Microwave does not assume any liability arising out of the use of any part or documentation.







STANDARD TOLERANCES

.X ±0.2 .XX ±0.01 .XXX ±0.005

*STANDARD TOLERANCES APPLY ONLY TO DIMENSIONS IN INCHES

NOTES:

- 1. ALL BLACK HEAT SHRINK WITH WHITE MARKINGS.
- TOP LAYER: SUMITUBE W3B2 (4X) SIZE 12/3. BOTTOM LAYER: M23053/4-303-0

Fairview Microwave	NOTES: 1. UNLESS OTHERWISE SPECIFIED ALL DIMENSIONS ARE NOMINAL. 2. ALL SPECIFICATIONS ARE SUBJECT TO CHANGE WITHOUT NOTICE AT ANY TIME. 3. DIMENSIONS ARE IN INCHES [mm].					
TITLE Temperature Conditioned Low Loss RA SMA Male to TNC Female Bulkhead Cable LL142 Coax	DWG NO FMHR0154			CAGE CODE 3FKR5		
	CAD FILE 02/15/19	SHEET 1 OF 1	SCAL	E N/A	SIZE A	CN2379