

# FMHR0205 DATA SHEET

## **Temperature Conditioned Low Loss TNC Male to TNC Female Bulkhead Cable LL160 Coax**

Temperature conditioned low loss TNC Male to TNC Female Bulkhead cable assemblies with RF test reports from Fairview Microwave are part of our full line of reliable RF components available to ship same day. These COTS (commercial-off-the-shelf) cable assemblies using LL160 triple shielded coax with expanded PTFE dielectric have traceable processes and materials that are recorded and provided in the included test report. The temperature pre-conditioned coaxial cable and captivated stainless steel RF connectors are assembled with J-STD-001 soldering processes and meet WHMA-A-620 workmanship criteria. The carefully selected materials, temperature conditioning, assembly processes and test sequence ensure a dependable cable assembly for high-reliability applications with wide temperature excursions and where the cost of failure is high. Each serialized TNC to TNC low loss cable assembly is traceable to its component lots and test data ships with every cable.

This low loss temperature tolerant hi-rel cable assembly using LL160 expanded PTFE cable datasheet PDF contains specifications, CAD drawing and dimensions that are shown below. Fairview Microwave offers these high-reliability RF cable assemblies with test data and many other RF, microwave and millimeter wave components which allow designers to configure and customize their signal systems however they like. Whether the need is to provide reliable interconnects over wide temperature extremes or have supporting test reports, Fairview Microwave has the right cable assemblies for the job. Fairview can also expertly build your custom RF cable assemblies for you and ship same day.

## **Referenced Specifications**

IPC/WHMA-A-620	Requirements and Acceptance for Cable and Wire
MIL-STD-348	Harness Assemblies Radio Frequency Connector Interfaces for MIL-
	DTL-3643, MIL-DTL-3650, MIL-DTL-3655, MIL- DTL-25516, MIL-PRF-31031, MIL-PRF-39012, MIL-PRF-49142, MIL-PRF
IPC J-STD-001	Requirements for Soldered Electrical and Electronic Assemblies
IPC J-STD-006	Requirements for Electronic Grade Solder Alloys and Fluxed and Non-Fluxed Solid Solders for Electronic Soldering Applications
SAE AS5942	Marking of Electrical Insulating Materials
SAE AS23053	Insulation Sleeving, Electrical, Heat Shrinkable, General Specifications For

## **Material Specifications**

. .

. . . . . .

Component	Specification
Cable	LL160 per LL160 datasheet
Connector 1	FMCN1468 per MIL-STD-348
Connector 2	FMCN1469 per MIL-STD-348
Heat Shrink 1	SUMITUBE W3B2(4X) 12/3 per SAE AS23053 as applicable
Heat Shrink 2	SUMITUBE W3B2(4X) 12/3 per SAE AS23053 as applicable
Heat Shrink 3	M23053/4-303-0 per SAE AS23053
Heat Shrink 4	M23053/4-303-0 per SAE AS23053
Solder	SN63 per J-STD-006



## **Configuration:**

- Connector 1: FMCN1468
  (TNC Male)
- Connector 2: FMCN1469 (TNC Female Bulkhead)
- Cable: LL160

## **Features:**

- Max Frequency 18 GHz
- 82.5% Phase Velocity
- Triple Shielded
- FEP Jacket
- Temperature Pre-Conditioned Cable
- J-STD Soldering
- Lot Traceability
- Captivated Stainless Steel Connectors
- Expanded PTFE dielectric
- Serialized Test Data & Report
- In-stock and ships same day

## **Applications:**

- General Purpose
- Laboratory Use
- Extreme Temperatures
- Hi-Reliability
- Unmanned Systems
- COTS Solutions
- Avionics
- Electronic

Countermeasures(ECM)

## **Cable Diagram:**

Fairview Microwave 301 Leora Ln., Suite 100 Lewisville, TX 75056 Tel: 1-800-715-4396 / (972) 649-6678 Fax: (972) 649-6689 www.fairviewmicrowave.com sales@fairviewmicrowave.com an INFINIT<sup>®</sup> brand



## **Electrical Specifications**

Description	Min	Тур	Max	Units
Frequency Range	DC		18	GHz
VSWR			1.37:1	
Velocity of Propagation		82.5		%
Capacitance		25 [82.02	]	pF/ft [pF/m]
Dielectric Withstanding Voltage (AC)			1,000	Vrms

## Specifications by Frequency

Description	F1	F2	F3	F4	F5	Units
Frequency	1	2	4.5	9	18	GHz
Insertion Loss (Max.)	0.11	0.16	0.24	0.35	0.51	dB/ft
	0.36	0.52	0.79	1.15	1.67	dB/m

Electrical Specification Notes:

Insertion Loss does not include the loss of the connectors. Insertion Loss is estimated as 0.04\*SQRT(FGHz) dB per connector.

## **Mechanical Specifications**

#### **Cable Assembly**

Description	Min	Тур	Мах	Units
Cable Outer Diameter	0.155	0.16	0.165	in
Weight			0.16 [72.57]	lbs [g]

## **Cable Characteristics**

Component	Specification		
Cable Type	LL160		
Impedance	50 Ohms		
Inner Conductor Type	Solid		
Inner Conductor Mat. & Plat.	Copper, Silver		
Dielectric Type	Expanded PTFE Tape		
Number of Shields	3		
Shield Layer 1	Silver Plated Copper		
Shield Layer 2	Aluminum Polyester		
Shield Layer 3	Silver Plated Copper Wire		
Jacket Material	FEP		





## **Connector Characteristics**

Description	Connector 1	Connector 2		
Туре	TNC Male	TNC Female Bulkhead		
Specification	MIL-STD-348	MIL-STD-348		
Impedance	50 Ohms	50 Ohms		
Contact Mat. & Plat.	Beryllium Copper, Gold over Nickel	Beryllium Copper, Gold over Nickel		
Contact Plating Spec.	50 µin minimum	50 µin minimum		
Dielectric Type	PTFE	PTFE		
Outer Conductor Mat. & Plat.		Passivated Stainless Steel		
Outer Conductor Plating Spec.		SAE-AMS-2700		
Body Mat. & Plat.	Passivated Stainless Steel	Passivated Stainless Steel		
Body Plating Spec.	SAE-AMS-2700	SAE-AMS-2700		
Coupling Nut Mat. & Plat.	Passivated Stainless Steel			
Coupling Nut Plating Spec.	SAE-AMS-2700			
Hex Size	9/16 inch			
Seal Gasket Material	Silicone Rubber			
Contact Gage Spec.	0.210 to 0.230 in	0.187 in min		
Insulator Gage Spec.	0.208 to 0.228 in	0.188 to 0.208 in		

## **Environmental Specifications**

Description		Sp	ecification
Temperature Operating Ran	ige	-55	to +125 deg C

## Compliance Certifications (see product page for current document)

## **Process Specifications**

•	
Process	Specification
Cable Preconditioning	5 cycles, -55 °C to +125°C, 20 minute dwells
Soldering	in accordance with J-STD-001, class 3
Marking	shall meet the adherence requirements of SAE AS5942
Workmanship	shall be in accordance with IPC/WHMA-A-620, class 3

## **Tests and Inspections**

Sampling		
100%		
100%		
100%		
100%		
100%		
C=0, 1.5 AQL		

an INFINIT<sup>®</sup> brand



Mass

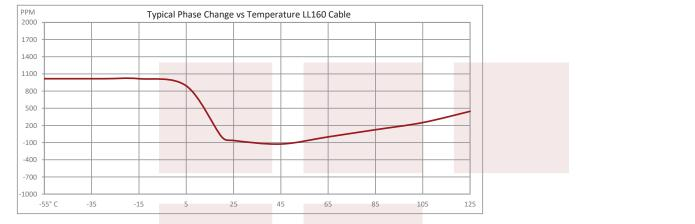
C=0, 1.5 AQL

## **Plotted and Other Data**

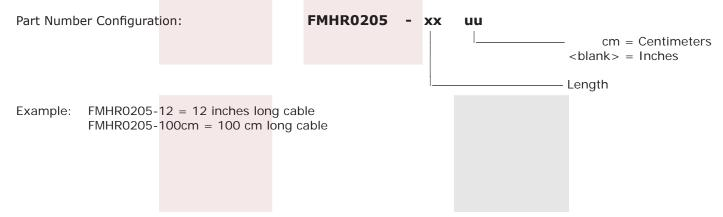
Notes:

• Values at 25°C, sea level.

#### **Typical Performance Data**



## How to Order



Fairview Microwave

an INFINIT<sup>©</sup> brand



Cable Assembly Length Tolerances:

Imperial	Imperial English		tric
"L" ≤ 1 ft	+0.5 in / -0 in	"L" ≤ 0.3 m	+12.5 mm / -0 mm
1 ft < "L" ≤ 5 ft	+1 in / -0 in	0.3 m < "L" ≤ 1.5 m	+25 mm / -0 mm
5 ft < "L" ≤ 10 ft	+2 in / -0 in	1.5 m < "L" ≤ 3 m	+50 mm / -0 mm
10 ft < "L" ≤ 25 ft	+3 in / -0 in	3 m < "L" ≤ 7.5 m	+75 mm / -0 mm
25 ft < "L"	+2%"L" / -0%"L"	7.5 m < "L"	+2%"L" / -0%"L"

\* Cable Length = "L"

Temperature Conditioned Low Loss TNC Male to TNC Female Bulkhead Cable LL160 Coax from Fairview Microwave has same day shipment for domestic and International orders. Our RF, microwave and fiber optic products maintain a 99% availability and are part of the broadest selection in the industry.

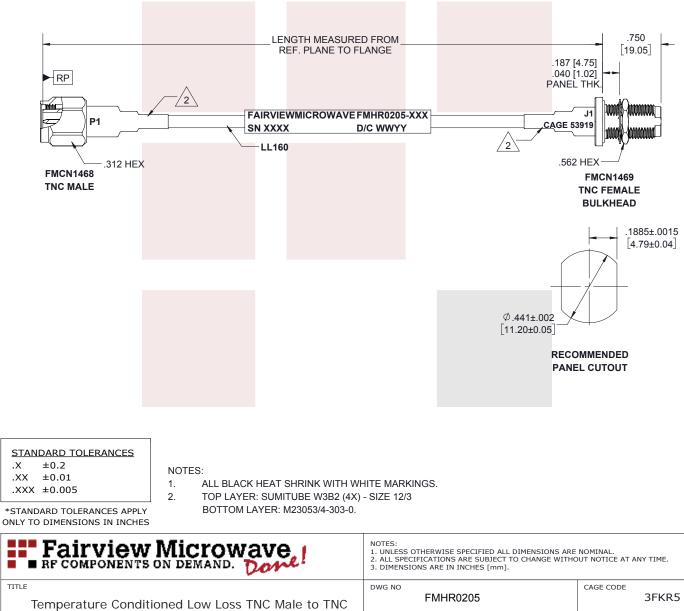
Click the following link to obtain additional part information: Temperature Conditioned Low Loss TNC Male to TNC Female Bulkhead Cable LL160 Coax FMHR0205

URL: https://www.fairviewmicrowave.com/temperature-conditioned-tnc-male-tnc-female-cable-II160-coax-fmhr0205-p. aspx

The information contained in this document is accurate to the best of our knowledge and representative of the part described herein. It may be necessary to make modifications to the part and/or the documentation of the part, in order to implement improvements. Fairview Microwave reserves the right to make such changes as required. Unless otherwise stated, all specifications are nominal. Fairview Microwave does not make any representation or warranty regarding the suitability of the part described herein for any particular purpose, and Fairview Microwave does not assume any liability arising out of the use of any part or documentation.







Female Bulkhead Cable LL160 Coax

NC	DWG NO FMHR0205					ode 3	FKR5
	CAD FILE 02/19/19	SHEET	1 OF 1	SCAL	E N/A	SIZE A	CN2379