

INCHANGE SEMICONDUCTOR

Isc N-Channel MOSFET Transistor

IRFS4020PBF

FEATURES

- With TO-263(D² PAK) packaging
- · High speed switching
- · Low gate input resistance
- Standard level gate drive
- · Easy to use
- 100% avalanche tested
- Minimum Lot-to-Lot variations for robust device performance and reliable operation

APPLICATIONS

- Power supply
- Switching applications

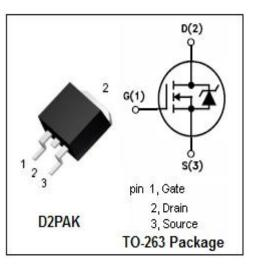
• ABSOLUTE MAXIMUM RATINGS(Ta=25°C)

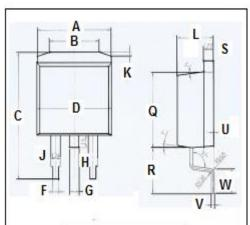
SYMBOL	PARAMETER	VALUE	UNIT	
V _{DSS}	Drain-Source Voltage	200	V	
V_{GS}	Gate-Source Voltage	±20	V	
ID	Drain Current-Continuous	A		
P _D	Total Dissipation @T _c =25°C 100		W	
Tj	Max. Operating Junction Temperature	-55~175	°C	
T _{stg}	Storage Temperature	-55~175	°C	

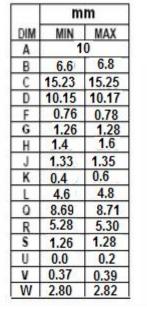
THERMAL CHARACTERISTICS

SYMBOL	PARAMETER	МАХ	UNIT
Rth(j-c)	Channel-to-case thermal resistance	1.43	°C/W

1









Isc N-Channel MOSFET Transistor

IRFS4020PBF

ELECTRICAL CHARACTERISTICS

T_c=25℃ unless otherwise specified

SYMBOL	PARAMETER	CONDITIONS	MIN	ТҮР	МАХ	UNIT
BV _{DSS}	Drain-Source Breakdown Voltage	V _{GS} =0V; I _D = 250uA	200			V
V _{GS} (th)	Gate Threshold Voltage	V _{DS} =V _{GS} ; I _D = 100 μ A	3		4.9	V
R _{DS(on)}	Drain-Source On-Resistance	V _{GS} = 10V; I _D = 11A		85	105	mΩ
I _{GSS}	Gate-Source Leakage Current	V_{GS} = ±20V; V_{DS} = 0V			±100	nA
I _{DSS}	Drain-Source Leakage Current	V _{DS} = 200V; V _{GS} = 0V			20	μA
V _{SD}	Diode forward voltage	I _s = 11A, V _{GS} = 0V			1.3	V



NOTICE:

ISC reserves the rights to make changes of the content herein the datasheet at any time without notification. The information contained herein is presented only as a guide for the applications of our products.

ISC products are intended for usage in general electronic equipment. The products are not designed for use in equipment which require specialized quality and/or reliability, or in equipment which could have applications in hazardous environments, aerospace industry, or medical field. Please contact us if you intend our products to be used in these special applications. ISC makes no warranty or guarantee regarding the suitability of its products for any particular purpose, nor does ISC assume any liability arising from the application or use of any products, and specifically disclaims any and all liability, including without limitation special, consequential or incidental damages.