

3.0x2.0mm SURFACE MOUNT LED LAMP

Part Number: KA-3021CGCKT Green

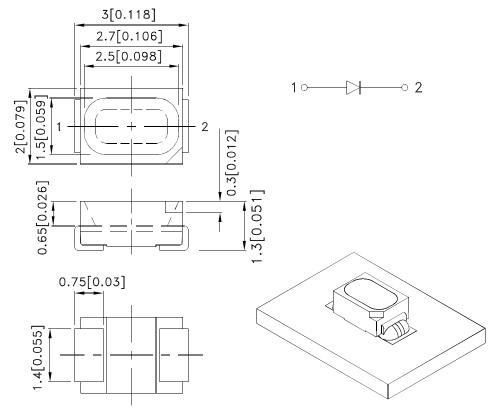
Features

- 3.0mm x 2.0mm, 1.3mm high, only minimum space required.
- Suitable for compact optoelectronic applications.
- Low power consumption.
- Package: 2000pcs / reel.
- Moisture sensitivity level : level 4.
- RoHS compliant.

Description

The Green source color devices are made with AlGaInP on GaAs substrate Light Emitting Diode.

Package Dimensions



- 1. All dimensions are in millimeters (inches).
- 2. Tolerance is $\pm 0.2(0.008")$ unless otherwise noted.
- 3. The specifications, characteristics and technical data described in the datasheet are subject to change without prior notice.

 4. The device has a single mounting surface. The device must be mounted according to the specifications.

SPEC NO: DSAK1344 **REV NO: V.2** DATE: APR/29/2010 PAGE: 1 OF 5 APPROVED: WYNEC **CHECKED: Allen Liu** ERP: 1201005782 **DRAWN: SHANW**

Selection Guide

Part No.	Dice	Lens Type	lv (mcd) [2] @ 20mA		Viewing Angle [1]
		2.	Min.	Тур.	201/2
KA-3021CGCKT	Green (AlGaInP)	WATER CLEAR	50	85	125°

- 1. θ1/2 is the angle from optical centerline where the luminous intensity is 1/2 of the optical peak value. 2. Luminous intensity/ luminous Flux: +/-15%.

Electrical / Optical Characteristics at TA=25°C

	•					
Symbol	Parameter	Device	Тур.	Max.	Units	Test Conditions
λpeak	Peak Wavelength	Green	574		nm	IF=20mA
λD [1]	Dominant Wavelength	Green	570		nm	IF=20mA
Δλ1/2	Spectral Line Half-width	Green	20		nm	IF=20mA
С	Capacitance	Green	15		pF	VF=0V;f=1MHz
VF [2]	Forward Voltage	Green	2.1	2.5	V	I=20mA
lr	Reverse Current	Green		10	uA	V _R =5V

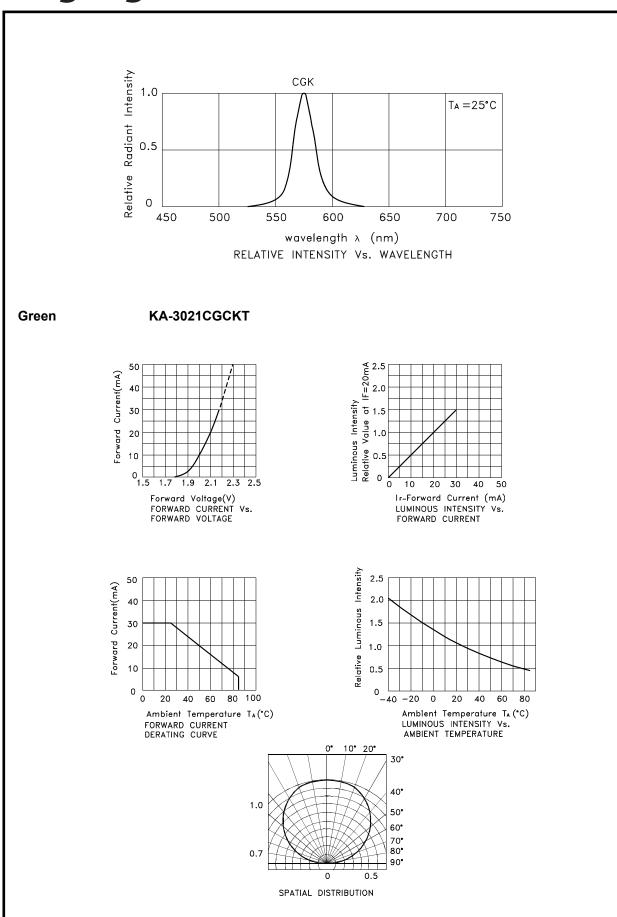
- 1.Wavelength: +/-1nm.
- 2. Forward Voltage: +/-0.1V.

Absolute Maximum Ratings at TA=25°C

Parameter	Green			
Power dissipation 75		mW		
DC Forward Current	30	mA		
Peak Forward Current [1]	150	mA		
Reverse Voltage	5	V		
Operating Temperature	-40°C To +85°C			
Storage Temperature	-40°C To +85°C			

Note: 1. 1/10 Duty Cycle, 0.1ms Pulse Width.

SPEC NO: DSAK1344 REV NO: V.2 DATE: APR/29/2010 PAGE: 2 OF 5 APPROVED: WYNEC **CHECKED: Allen Liu DRAWN: SHANW** ERP: 1201005782

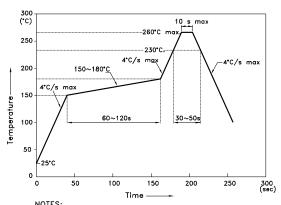


SPEC NO: DSAK1344 REV NO: V.2 DATE: APR/29/2010 PAGE: 3 OF 5
APPROVED: WYNEC CHECKED: Allen Liu DRAWN: SHANW ERP: 1201005782

KA-3021CGCKT

Reflow soldering is recommended and the soldering profile is shown below. Other soldering methods are not recommended as they might cause damage to the product.

Reflow Soldering Profile For Lead-free SMT Process.



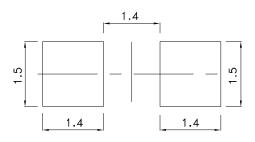
- NOTES:

 1.We recommend the reflow temperature 245°C(+/-5°C). The maximum soldering temperature should be limited to 260°C.

 2.Don't cause stress to the epoxy resin while it is exposed to high temperature.
- to high temperature.

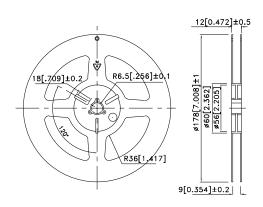
 3.Number of reflow process shall be 2 times or less.

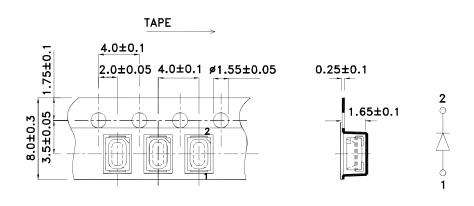
Recommended Soldering Pattern (Units: mm; Tolerance: ± 0.1)



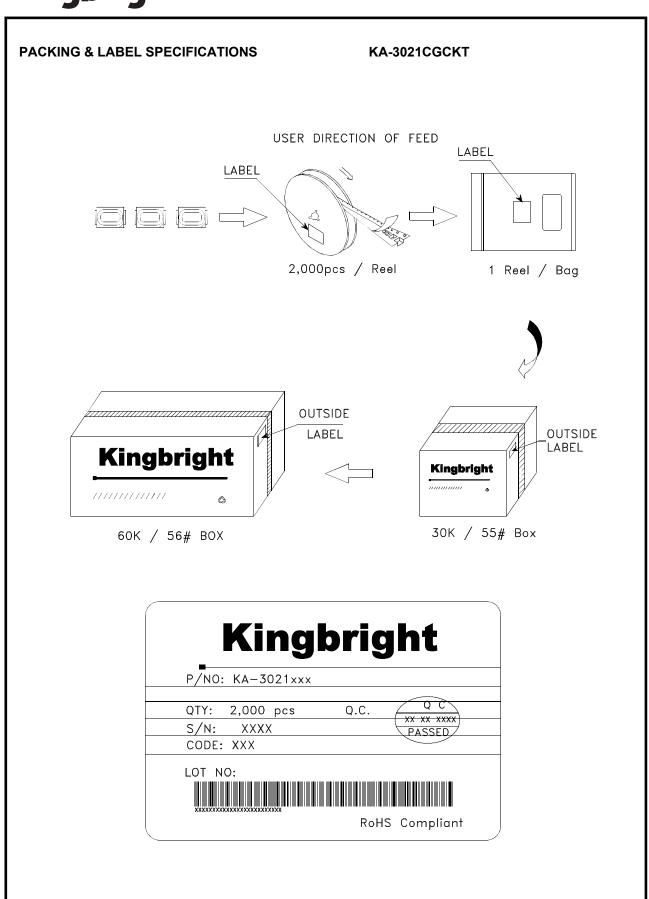
Tape Dimensions (Units : mm)

Reel Dimension





SPEC NO: DSAK1344 REV NO: V.2 DATE: APR/29/2010 PAGE: 4 OF 5
APPROVED: WYNEC CHECKED: Allen Liu DRAWN: SHANW ERP: 1201005782



SPEC NO: DSAK1344 APPROVED: WYNEC REV NO: V.2 CHECKED: Allen Liu DATE: APR/29/2010 DRAWN: SHANW PAGE: 5 OF 5 ERP: 1201005782