Rev. 03.24.08 LPT60 Series 1 of 3

# **LPT60 Series**

60 Watts

**Total Power:** 60 - 80 Watts **Input Voltage:** 85 - 264 VAC 120 - 300VDC

# of Outputs: Triple



- Universal input
- 3" x 5" footprint
- Remote sense on main output
- Built-in EMI filter
- Low output ripple
- Adjustable main output
- Overvoltage protection
- Overload protection
- 110 KHz switching frequency
- LPX60 enclosure kit available



**VDE:** 0805/EN60950 (IEC950)

11774-3336-1255

(LC #86665)

**UL:** UL1950

E132002

**CSA:** CSA 22.2-234 Level 3

LR53982C

**NEMKO:** EN 60950/EMKO-TUE

P95100123 (74-sec) 203

**CB:** Certificate and report

1518, 1519, 1520

**CE:** Mark (LVD)





Input

Input range: 85-264VAC 120-300VDC Frequency: 47-440Hz

Inrush current: <18A peak @ 115VAC;

<36A peak @ 230VAC, cold start @ 25°C

Input current: 1.5A max. (RMS) @ 115VAC

Efficiency: 70% typical at full load (60% for LPT61)

EMI: FCC Class B conducted; CISPR 22 Class B conducted

EN55022 Class B conducted; VDE 0878 PT3 Class B conducted <0.5 mA @ 50/60 Hz, 264 VAC input

Safety ground leakage current:

Output

Maximum Power: 60W for convection (LPT61, 35W);

80W with 30CFW forced air (LPT61, 55W)

Cross regulation: ±2% on output 1; ±5% on outputs 2, 3

Adjustment range: -5, +10% minimum

Hold-up time: 20ms @ 40W load, 115 VAC nominal line

Overload protection: Short circuit protection on all outputs. Case overload

protected @ 110% to 145% above peak rating

Overvoltage protection: 5.7 to 6.7 VDC on the main output

LPT41: 3.6 to 4.6VDC

Remote sense: Compensates for 0.5 V lead drop min. Will operate without

remote sense connected. Reverse connection protected.





Rev. 03.24.08 LPT60 Series 2 of 3

# **Environmental Specifications**

Operating temperature: 0° to 50°C ambient derate each output at 2.5% per degree

from 50° to 70°C, -20°C startup

Electromagnetic susceptibility:

Designed to meet IEC 801, -2, -3, -4, -5, -6, Level 3

Humidity: Operating; non-condensing 5% to 95%

Vibration: Three orthogonal axes, sweep at 1 oct/min, 5 min. dwell

at four major resonances 0.75G peak 5 Hz to 500 Hz,

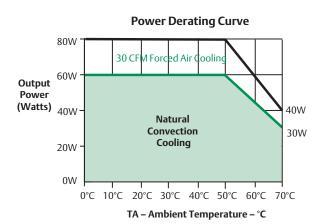
operational

Storage temperature: -40° to 85°C Temperature coefficient: ±.04% per °C

MTBF demonstrated: >550,000 hours at full load and 25°C ambient conditions

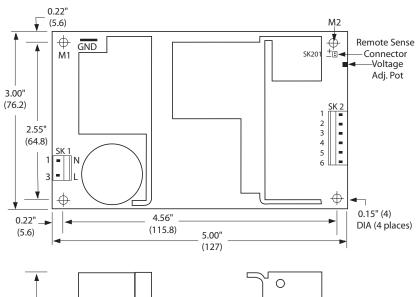
Ordering Information											
Model Number	Output Voltage	Minimum Load	Maximum Load with Convnection cooling	Maximum Load with 30CFM Forced Air	Peak Load¹	Regulation <sup>2</sup>	Ripple P/P (PARD) <sup>3</sup>				
LPT61	+3.3V	0.7A	5A	8.5A	9.5A	±2%	50mV				
	+5V	0A	2.5A	3.0A	3.3A	±2%	50mV				
	+12V	0A	0.5A	1.0A	1A	±5%	120mV				
LPT62	+5V	0.7A	7A	8A	10A	±2%	50mV				
	+12V	0.3A	3A	3.5A	6A	±5%	120mV				
	-12V	0A	0.7A	1A	1.5A	±5%	120mV				
LPT63	+5V	0.7A	7A	8A	10A	±2%	50mV				
	+15V	0.3A	2.8A	3.3A	4A	±5%	150mV				
	-15V	0A	0.7A	1A	1.5A	±5%	150mV				
LPT64	+5V	0.7A	7A	8A	10A	±2%	50mV				
	+12V	0.3A	3A	3.5A	6A	±5%	120mV				
	-5V	0A	0.7A	1A	1.5A	±5%	50mV				
LPT65	+5V	0.7A	7A	8A	10A	±2%	50mV				
	+24V	0.1A	1.5A	2.0A	3A	±7%	240mV				
	+12V	0A	0.7A	1A	1.5A	±5%	120mV				

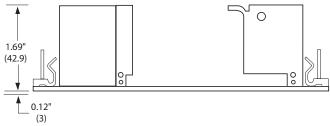
- 1. Peak current lasting <30 seconds with a maximum 10% duty cycle.
- 2. At 25°C including initial tolerance, line voltage, load currents and output voltages adjusted to factory settings.
- 3. Peak-to-peak with 20 MHz bandwidth and 10  $\mu F$  in parallel with a 0.1  $\mu F$  capacitor at rated line voltage and load ranges.
- 4. Minimum Loads are required.



Rev. 03.24.08 LPT60 Series 3 of 3

# Mechanical Drawing





Pin Ass	in Assignments									
Connector	LPT61	LPT62	LPT63	LPT64	LPT65					
SK1-1	Neutral	Neutral	Neutral	Neutral	Neutral					
SK1-3	Line	Line	Line	Line	Line					
SK2-1	5V	+12V	+15V	+12V	+24V					
SK2- 2	3.3V	+5V	+5V	+5V	+5V					
SK2-3	3.3V	+5V	+5V	+5V	+5V					
SK2-4	Common	Common	Common	Common	Common					
SK2-5	Common	Common	Common	Common	Common					
SK2-6	+12V	-12V	-15V	-5V	+12V					
SK201-1	+Sense	+Sense	+Sense	+Sense	+Sense					
SK201-2	-Sense	-Sense	-Sense	-Sense	-Sense					

#### **Mating Connectors**

**AC Input:** Molex 09-50-8031 (USA) 09-91-0300 (UK)

09-91-0300 (UK) PINS: 08-58-0111 Molex 09-50-8061 (USA) 09-91-0600 (UK)

PINS: 08-52-0113

Remote Sense: Molex 22-01-2025

PINS: 08-52-0113
Astec Connector Kit #70-841-006, includes all of the above

- 1. Specifications subject to change without notice.
- 2. All dimensions in inches (mm), tolerance is  $\pm 0.02$ " ( $\pm 0.5$ mm)
- 3. Mounting holes M1 and M2 should be grounded for EMI purposes.
- 4. Mounting hole M1 is safety ground connection.
- Specifications are for convection rating at factory settings at 115 VAC input, 25°C unless otherwise stated.
- 6. Warranty: 2 year

DC Outputs:

7. Weight: 0.75lbs/0.34kg

#### **Americas**

5810 Van Allen Way Carlsbad, CA 92008 USA

Telephone: +1 (760) 930 4600 Facsimile: +1 (760) 930 0698

### Europe (UK)

Waterfront Business Park Merry Hill, Dudley West Midlands, DY5 1LX United Kingdom

Telephone: +44 (0) 1384 842 211 Facsimile: +44 (0) 1384 843 355

# Asia (HK)

14/F, Lu Plaza 2 Wing Yip Street Kwun Tong, Kowloon Hong Kong

Telephone: +852 2176 3333 Facsimile: +852 2176 3888

For global contact, visit:

www.powerconversion.com techsupport.embeddedpower @emerson.com

While every precaution has been taken to ensure accuracy and completeness in this literature, Emerson Network Power assumes no responsibility, and disclaims all liability for damages resulting from use of this information or for any errors or omissions.

## **Emerson Network Power.**

The global leader in enabling business-critical continuity.

AC Power

Connectivity

DC Power

Embedded Computing

Embedded Power

Monitoring

Outside Plant

Power Switching & Controls

Precision Cooling

Racks & Integrated Cabinets

Services

Surge Protection

#### EmersonNetworkPower. com

Emerson Network Power and the Emerson Network Power logo are trademarks and service marks of Emerson Electric Co. ©2008 Emerson Electric Co.