Fiber Optic Transmitter

OPF352A—Obsolete (replacement OPF372A)

Features:

- 850 nm LED technology
- Popular ST[®] style receptacle
- Pre-tested with fiber to assure performance
- Component pre-mounted and ready to use
- 35MHz operation

IT

Electronics

Description:

The OPF352A fiber optic transmitters are high performance devices packaged for data communication links. This transmitter is an 850nm GaAlAs LED and is specifically designed to efficiently launch optical power into fibers ranging in size from 50/125µm up to 200/300 µm diameter fiber. Multiple power ranges with upper and lower limits are offered which allows the designer to select a device best suited for the application.

This product's combination of features including high speed and efficient coupled power makes it an ideal transmitter for integration into all types of data communications equipment.

The mechanical design of this packaged is intended for PC Board or panel mounting. It is shipped with a lock washer, jam nut, 2 #2-56 screws, and a protective dust cap.

Applications:

- Power generation communication
- Industrial Ethernet equipment
- Copper-to-fiber media conversion
- Intra-system fiber optic links
- Video surveillance systems

Typical Coupled Power I _F = 100mA, 25° C							
Fiber Size	Туре	N.A.	OPF352A				
50/125 μm	Graded Index	0.20	29 µW				
62.5/125 μm	Graded Index	0.28	83 μW				
100/140 μm	Graded Index	0.29	240 μW				
200/300 μm	Step Index	0.41	810 μW				

All Optek OPF LED emitters are AEL Class I as defined by IEC 60825-1 and are Risk Group 1 (Low-Risk) as defined by IEC 62471.



 $ST^{\mathbb{R}}$ is a registered trademark of AT&T.

General Note

TT Electronics reserves the right to make changes in product specification without notice or liability. All information is subject to TT Electronics' own data and is considered accurate at time of going to print.

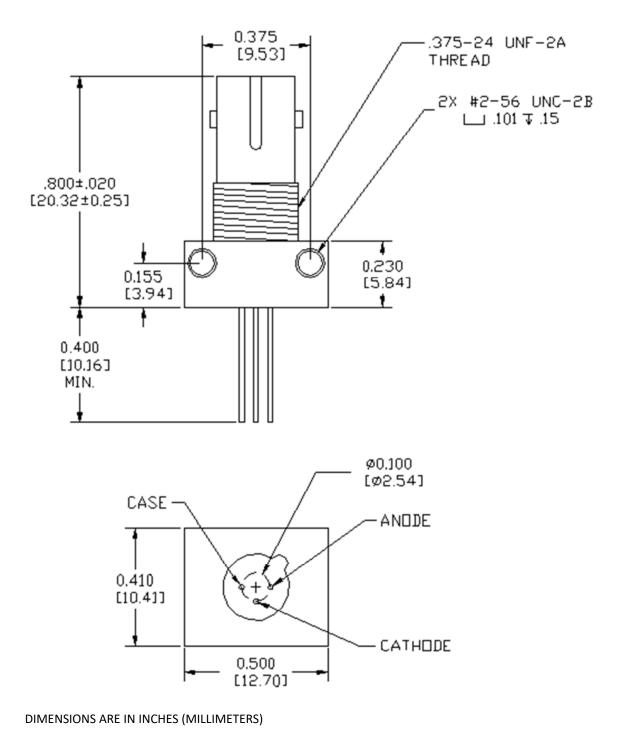
TT Electronics | OPTEK Technology 2900 E. Plano Pkwy, Plano, TX 75074 | Ph: +1 972 323 2200 www.ttelectronics.com | sensors@ttelectronics.com

TT Electronics reserves the right to make changes in product specification without notice or liability. All information is subject to TT Electronics' own data and is considered accurate at time of going to print.

General Note

OPF352A—Obsolete (replacement OPF372A)

Mechanical Data



TT Electronics | OPTEK Technology

2900 E. Plano Pkwy, Plano, TX 75074 | Ph: +1 972 323 2200

www.ttelectronics.com | sensors@ttelectronics.com

372A) **T**Electronics

Fiber Optic Transmitter

OPF352A—Obsolete (replacement OPF372A)



Electrical Specifications

Absolute Maximum Ratings (T_A = 25° C unless otherwise noted)

Storage Temperature Range	-55° C to +100° C
Operating Temperature Range	-40° C to +85° C
Lead Soldering Temperature ⁽¹⁾	260° C
Continuous Forward Current ⁽²⁾	100 mA
Maximum Reverse Voltage	1.0 V

Electrical Characteristics (T_A = 25° C unless otherwise noted)

SYMBOL	PARAMETER		MIN	ТҮР	MAX	UNITS	TEST CONDITIONS
P _{oc}	Total Coupled Power 50/125 μm Fiber, NA = 0.20	OPF352A	25.0	29.0		μW	I _F = 100 mA
V _F	Forward Voltage			1.8	2.2	V	I _F = 100 mA
V _R	Reverse Voltage		1.8			v	I _R = 100 μA
λ	Wavelength		830	850	870	nm	I _F = 50 mA
Dλ	ολ Optical Bandwidth			50	60	nm	I _F = 50 mA
t _r ,t _f	r _f Rise and Fall Time			6.0	10.0	ns	I _F = 100 mA; 10% to 90% ⁽³⁾

Notes:

- 1. Maximum of 5 seconds with soldering iron. Duration can be extended to 10 seconds when flow soldering. RMA flux is recommended.
- 2. De-rate linearly at 1.33mA /°C above 25°C .
- 3. No Pre-bias.
- 4. All Optek fiber optic LED products are subjected to 100% burn-in as part of its quality control process. The burn-in
- 5. conditions are 96 hours at 100mA drive current and 25°C ambient temperature.

General Note

TT Electronics reserves the right to make changes in product specification without notice or liability. All information is subject to TT Electronics' own data and is considered accurate at time of going to print.

TT Electronics | OPTEK Technology 2900 E. Plano Pkwy, Plano, TX 75074 | Ph: +1 972 323 2200 www.ttelectronics.com | sensors@ttelectronics.com

General Note

TT Electronics reserves the right to make changes in product specification without notice or liability. All information is subject to TT Electronics' own data and is considered accurate at time of going to print.

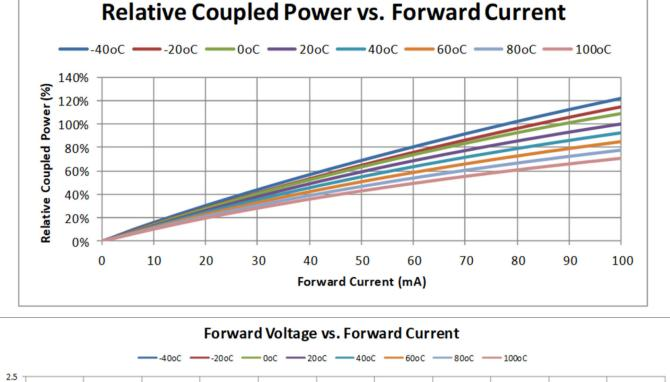
Rev B 03/2022 Page 4

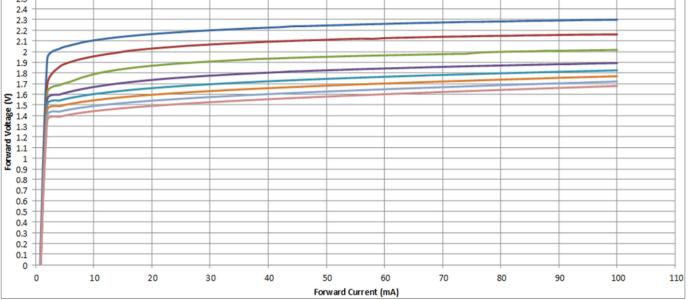
TT Electronics | OPTEK Technology

2900 E. Plano Pkwy, Plano, TX 75074 | Ph: +1 972 323 2200

www.ttelectronics.com | sensors@ttelectronics.com

Performance





Fiber Optic Transmitter

OPF352A—Obsolete (replacement OPF372A)

TT Electronics