

THE CONNOR-WINFIELD CORP.

2111 COMPREHENSIVE DRIVE. AURORA, IL 60505. FAX (630) 851-5040. PHONE (630) 851-4722. WWW.CONWIN.COM

PRODUCT DATA SHEET



CRYSTAL CONTROLLED OSCILLATORS



Control Voltage

PIN DIP 5.0V SINEWAVE OCVCXO

(Vc)

ABSOLUTE MAXIMUM RATINGS TABLE 1.0 PARAMETER UNITS MINIMUM NOMINAL MAXIMUM UNITS NOTE Storage Temperature -55 125 °C Supply Voltage (Vcc) -0.5 7.0 Vdc

-0.5

7.0

Vdc

OPERATING SPECIFIC ATIONS

TAD	1 = 2 /

PARAMETER		MINIMUM	NOMINAL	MAXIMUM	UNITS	NOTE
Center Frequency	(Fo)	6.4	-	25	MHz	
Frequency Calibration		-1.5		1.5	ppm	1, 4
Frequency Stability		-	-	0.25	ppm	2
Frequency vs. Change in Supply Voltage		-0.05	-	0.05	ppm	3
Aging (Daily		-30	-	30	ppb	4
Aging (20 years)		-2.5	-	2.5	ppm	
Total Frequency Tolerance		-4.6	-	4.6	ppm	5
Operating Temperature Range		0	-	70	°C	
Supply Voltage	(Vcc)	4.75	5.00	5.25	Vdc	
Supply Current	(lcc)	-	-	300	mA	
Steady State Supply Current @ 25°C		-	150	-	mA	
Phase Jitter (BW =10KHz to Fo/2)		-	-	1	ps RMS	
Phase Jitter (BW =10Hz to Fo/2)		-	-	3	ps RMS	
Period Jitter		-	-	3	ps RMS	
Start-Up Time: Oscillator		-	-	35	ms	
Warm Up Time		-	-	5	Minutes	6
TDEV at 1.0 seconds		-	-	1	ns	
TDEV at 4.0 seconds		-	-	2	ns	

INPUT CHARACTERISTICS

TAB	LE 3.	.0

PARAMETER		MINIMUM	NOMINAL	MAXIMUM	UNITS	NOTE
Control Voltage Range	(Vc)	0.5	2.0	4.1	Vdc	
Frequency at Vc=0.5 Vdc		-		-5	ppm	7
Frequency at Vc=4.1 Vdc		5		-	ppm	7
Slope of Frequency Adjust		2.8	-	-	ppm/V	
Input Impedance		100k	-	-	Ohm	

SINEWAVE OUTPUT CHARACTERISTICS

TABLE 4.0

PARAMETER	MINIMUM	NOMINAL	MAXIMUM	UNITS	NOTE
LOAD	45	50	55	Ohms	
Output Power	0	3	-	dBm	
Spurious Output			-80	dBc	
SSB Phase Noise at 1Hz offset	-	-60	-	dBc/Hz	
SSB Phase Noise at 10Hz offset	-	-90	-	dBc/Hz	
SSB Phase Noise at 100Hz offset	-	-120	-	dBc/Hz	
SSB Phase Noise at 1KHz offset	-	-140	-	dBc/Hz	
SSB Phase Noise at 10KHz offset	-	-150	-	dBc/Hz	

PACKAGE CHARACTERISTICS

Package

TABLE 5.0

14 pin DIP, hermetically sealed, welded package.

Specifications subject to change without notice. © Copyright 2001 Connor-Winfield all rights reserved.

CW 0650 OVA5AB1BA • 10MHz

OVA5AB1BA

DESCRIPTION

The Connor-Winfield OVA5AB1BA is a hermetically sealed 14 Pin DIP, 5.0V Voltage Controlled Oven Stabilized Crystal Oscillator (OCVCXO) with a Sinewave output. The OVA5AB1BA is designed for applications requiring low jitter and tight frequency stability.

FEATURES

5.0V OPERATION
OCVCXO
SINEWAVE OUTPUT
LOW JITTER <1pS RMS
FREQUENCY STABILITY:
0.25ppm ABSOLUTE
TOTAL FREQUENCY TOLERANCE:
±4.6ppm OVER TWENTY YEARS
TEMPERATURE RANGE:
0 to 70°C
HERMETICALLY SEALED
14 PIN DIP PACKAGE
ROHS COMPLIANT / LEAD FREE

Specifications subject to about a without notice

OCXO

ordering information
OVA5AB1BA - 10MHz

CENTER FREQUENCY 2111 COMPREHENSIVE DRIVE. AURORA, IL 60505. FAX (630) 851-5040. PHONE (630) 851-4722. WWW.CONWIN.COM



PRODUCT DATA SHEET

CRYSTAL CONTROLLED OSCILLATORS

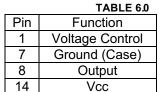
Notes:

- 1) Initial calibration @ 25 C, Vc = 2.0 Vdc.
- 2) Frequency stability, absolute over the temperature range of 0 to 70 C.
- 3) Frequency stability per 5% change in supply voltage.
- 4) At the time of shipment after 48 hours of operation.
- Inclusive of calibration, operating temperature range, supply voltage change, shock and vibration and aging (20 years).
- 6) Measured @ 25 C, within 5 minutes, the unit will be within +/-0.1ppm of its reference frequency, measured after 30 minutes of continuous operation at a stable 25 C.
- 7) Referenced to Fo @ 25°C, Positive Transfer Characteristic.

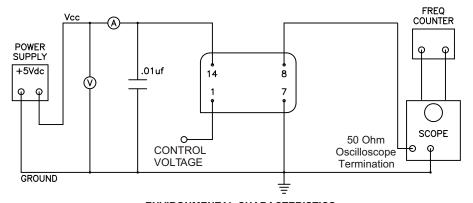
Package Layout

510 MAX 815 MAX (20.70mm) (12.95mm) .400 MAX (10.16 mm) 25 .018 DIA (6.35mm) .02 TYP GLASS STANDOFF .600 (.51mm) (4 PLACES) (15.24mm) 0 .150 ا⊚ **Dimensional Tolerance:** (3.81mm) Ó .300 0 ±.005 (.127mm) 0 (7.62mm) စ DIMENSIONS: in .480 (12.19mm)

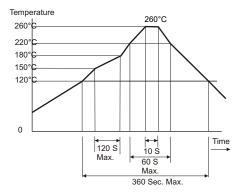
Pin Connections



Test Circuit



Solder Profile



ENVIRONMENTAL CHARACTERISTICS

Temperature Cycle: Per MIL-STD-883, Method 1010, Condition B. -55°C to 125°C, 300 cycles, 10 minute dwell, 1minute transition.

<u>Gross Leak Test:</u> Per MIL-STD-202, Method 112, Condition D. No Bubbles in flourinert (FC-43) at 125°C ±5°C for 20 seconds.

SOLDERING

Pin Solderability: Per MIL-STD-883, Method 2003. 8 hour steam age prior to 254°C ±5°C Solder pot dip, 95% Coverage.

Resistance to Solder Heat: Per MIL-STD-202, Method 210, Condition C. Wave: Topside board-mount product, 260°C ±5°C for 20 seconds.

MECHANICAL CHARACTERISTICS

<u>Vibration:</u> Per MIL-STD-202, Method 204, Condition A. 10G's peak, 10Hz to 500Hz, 15 minute cycles 12 times each perpendicular ax is.

Shock: Per MIL-STD-202, Method 213, Condition F. 1500G's, 0.5ms, half sine, 3 shocks per direction.

Moisture Resistance: Per MIL-STD-202, Method 106. 95% RH @ 65°C, 10 cycles 10°C to 65°C.

Specifications subject to change without notice.