agere

R2860E Digital Receiver OC-192/STM-64



Features

- High sensitivity, -20 dBm typical
- Wide dynamic range, 2 dBm overload typical
- High transimpedance, 1200 Ω typical
- Hermetically sealed
- Optimized for multiple supply voltages, including ±5 V dual supplies, 8 V only, or –8 V only
- ac-coupled output

Applications

- 10 Gbits/s short, intermediate, and long-haul systems
- SONET/SDH equipment
- Datacom equipment

Description

The R2860E receiver module incorporates a highspeed planar PIN diode and a GaAs PHEMT preamplifier to provide exceptionally high performance. The unit provides high bandwidth and sensitivity to operate with long, dispersive fibers, plus wide dynamic range for operation over a variety of loss budgets. High transimpedance coupled with a nonquantizing limiting buffer output provides high gain while limiting the maximum output signal swing, thereby simplifying the interface to subsequent stages.

Agere Systems Inc. offers several 1R and 2R highspeed receiver components for 10 Gbits/s and 12.5 Gbits/s applications. APD and PIN versions are available in a 6-pin hermetic package with coaxial output. In addition, Agere Systems also offers a PIN receiver with coplanar waveguide in a multisource agreement form-factor or a smaller, space sensitive package. For more information about the complete line of high-speed receiver products, please visit the Agere Systems' website at www.agere.com/opto.

Absolute Maximum Ratings

Stresses in excess of the absolute maximum ratings can cause permanent damage to the device. These are absolute stress ratings only. Functional operation of the device is not implied at these or any other conditions in excess of those given in the operational sections of the data sheet. Exposure to absolute maximum ratings for extended periods can adversely affect device reliability.

Parameter	Symbol	Min	Мах	Unit
Operating Temperature Range	Тор	-5	70	٥C
Storage Case Temperature Range	Tstg	-40	85	۵°C
Preamp Supply Voltage	VCC-VEE	_	12	V
Photodiode Bias Voltage	VPD-VEE	_	20	V
Optical Input Power	Pin	_	4	dBm

Electrical/Optical Characteristics

Table 1. Electrical and Optical	Characteristics	(25 °C Case Te	mperature)
	••••••••••••••••	1-0 0 0 0 0 0 0	

Parameter	Symbol	Min	Тур	Max	Unit
Optical Wavelength Range	λ	1280	—	1580	nm
Sensitivity (10 ⁻¹⁰ BER, PRBS 2 ²³ – 1)	—		-20	-18	dBm
Overload (10 ⁻¹³ BER, PRBS 2 ²³ – 1)	—	0	2	_	dBm
Responsivity	R	0.7	0.8	_	A/W
Dark Current	lD	—	—	1.0	nA
High-Frequency Cutoff	—	8.0	9.0	—	GHz
Low-Frequency Cutoff	—	—	—	30	kHz
Transimpedance	Z	800	1200	—	Ω
Maximum ac Output Voltage Swing	—	—	450	—	mV p-p
RF Output Return Loss (0.1 GHz—10 GHz)	RLRF	—	—	10	dB
Optical Return Loss	RL	27	—	_	dB
Logic Sense	—	—	Noninverting	_	—
Photodiode Supply Voltage*	Vpd	3	5	7	V
Positive Supply Voltage*	Vcc	4	5	5.5	V
Negative Supply Voltage*	VEE	-5.5	-5	-4	V
Supply Current	ICC, –IEE		80	120	mA

* Floating supply capability allows alternate powering configurations such as VPD = 8 V, Vcc = 8 V, and VEE = GND, or VPD = GND, Vcc = GND, and VEE = -8 V.

Pin Information

Table 2. Pin Descriptions

Pin No.	Description	
1	NC	
2	Vcc	
3	Vpd	
4	VEE	
5	NC	
6	Ground	

Characteristic Curve

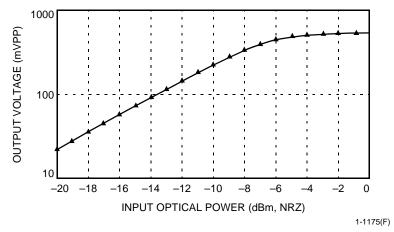
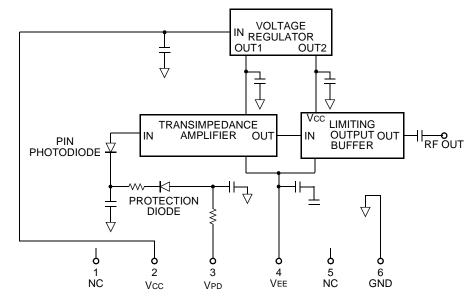


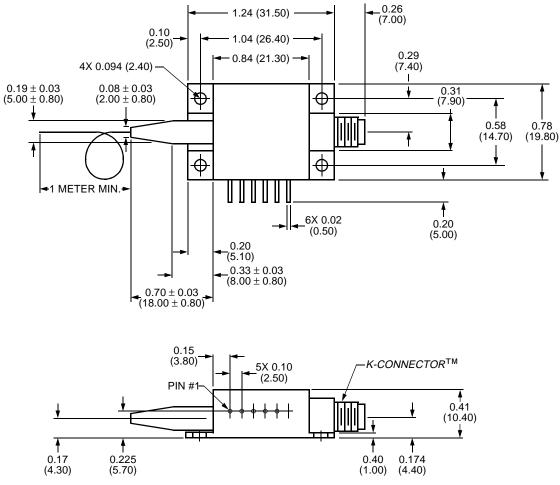
Figure 1. R2860E Typical Electrical Output Voltage vs. Optical Input Power



Block Diagram

Outline Diagram

Dimensions are in inches and (millimeters).



1-1169(F).c

Ordering Information

Table 3. Ordering Information¹

Device Code	Description	Connector	Pigtail	Comcode
R2860E023	Digital Receiver 800 Ω min. TIA gain, ac-coupled output	FC/SPC, Standard	<i>SMF-28</i> ™ (1 m min.)	108870270
R2860E040	Digital Receiver 800 Ω min. TIA gain, ac-coupled output	SC/UPC	<i>SMF-28</i> (1 m min.)	108870288

1. Other options available. For additional ordering information, please contact an account manager at Opto West, Agere Systems Inc., 1-800-362-3891 (for sales staff, please press option 2).

K-Connector is a trademark of Anritsu Company. *SMF-28* is a trademark of Corning Incorporated.



agere

Agere Systems Inc. reserves the right to make changes to the product(s) or information contained herein without notice. No liability is assumed as a result of their use or application.

Copyright © 2001 Agere Systems Inc. All Rights Reserved