



Wirewound Rheostat / Potentiometer



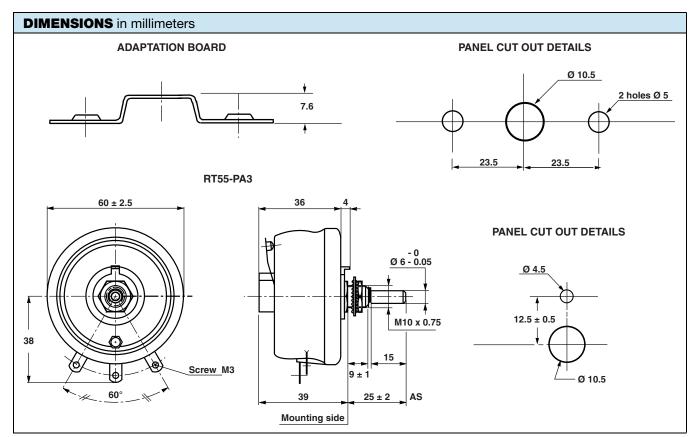
FEATURES

- 55 W at 25 °C
- CCTU 05-03B (PA3)



ROHS

 Material categorization: for definitions of compliance please see www.vishay.com/doc?99912



STANDARD ELECTRICAL SPECIFICATIONS							
MODEL	RESISTANCE RANGE Ω	TOLERANCE ± %	RATED POWER P _{25 °C} W	VARIATION LAW STANDARD (1)	LIMITING ELEMENT VOLTAGE V	DIELECTRIC STRENGTH V _{RMS}	$\begin{array}{c} \text{INSULATION} \\ \text{RESISTANCE} \\ \Omega \end{array}$
RT55	1 to 10K	10	55	Linear	500 (linear law)	1000	10 ³ M (500 V _{CC})

Note

(1) On request: sectorial winding

CLIMATIC SPECIFICATIONS			
Temperature range	-55 °C; +320 °C		
Climatic category	CCTU 454 CEI 55 / 200 / 56		

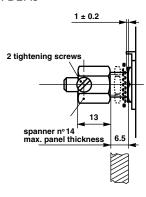
MECHANICAL SPECIFICATIONS			
Mechanical protection	Vitreous		
Mechanical travel	300° ± 5°		
Operating torque	2 Ncm to 15 Ncm		
End stop torque	100 Ncm		
Unit weight	175 g		



LOCKING DEVICE

This is supplied as an option. The available spindle length is according to the panel thickness.

Order reference: DBA6



ADAPTATION BOARD

This enables 2 point mounting instead of bush mounting. The adaptation board is supplied as an option with 2 mounting screws.

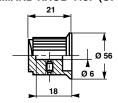
SPINDLES				
Ø mm	DISTANCE TO MOUNTING PLATE mm	SCREW DRIVER SLOT	CODE	
6	22	Without	AD	
	22	With	ADF	
	25	Without	AS	
	23	With	ASF	
	50	Without	AL	

Note

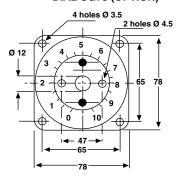
 For any special requirement on request: spindle flats, etc. Please supply detailed drawing.

PARTICULAR CHARACTERISTICS			
NOMINAL RESISTANCE Ω	MAX. SERVICE VOLTAGE V	MAX. CURRENT THROUGH WIPER A	
1	7.41	7.41	
1.5	9.08	6.05	
2.2	11	5	
3.3	4.7	6.8	
4.7	16.1	3.42	
6.8	19.3	2.84	
10	23.5	2.35	
15	28.7	1.91	
22	34.8	1.58	
33	42.6	1.29	
47	50.8	1.08	
68	61.2	0.9	
100	74.1	0.74	
150	90.8	0.6	
220	110	0.5	
330	135	0.4	
470	161	0.34	
680	193	0.28	
1K	235	0.23	
1.5K	287	0.19	
2.2K	348	0.16	
3.3K	426	0.13	
4.7K	500	0.11	
5.6K	500	0.09	
10K	500	0.05	

COMMAND KNOB 41JF (OPTION)



DIAL CG78 (OPTION)



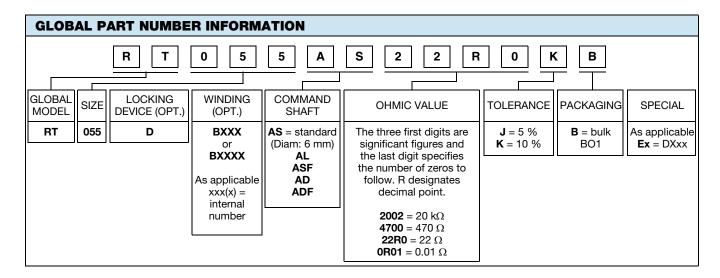
MARKING

Vishay Sfernice trademark, series, style, ohmic value (in Ω or $k\Omega$), tolerance (in %), maximum current in A, manufacturing date.



Vishay Sfernice

ORDERING I	NFORMATION					
RT	055	AS	4701	K	В	xxx
MODEL	STYLE	SPINDLE	OHMIC VALUE	TOLERANCE	PACKAGING	SPECIAL DESIGN



RELATED DOCUMENTS			
APPLICATION NOTES			
Potentiometers and Trimmers	www.vishay.com/doc?51001		
Guidelines for Vishay Sfernice Resistive and Inductive Components	www.vishay.com/doc?52029		



Legal Disclaimer Notice

Vishay

Disclaimer

ALL PRODUCT, PRODUCT SPECIFICATIONS AND DATA ARE SUBJECT TO CHANGE WITHOUT NOTICE TO IMPROVE RELIABILITY, FUNCTION OR DESIGN OR OTHERWISE.

Vishay Intertechnology, Inc., its affiliates, agents, and employees, and all persons acting on its or their behalf (collectively, "Vishay"), disclaim any and all liability for any errors, inaccuracies or incompleteness contained in any datasheet or in any other disclosure relating to any product.

Vishay makes no warranty, representation or guarantee regarding the suitability of the products for any particular purpose or the continuing production of any product. To the maximum extent permitted by applicable law, Vishay disclaims (i) any and all liability arising out of the application or use of any product, (ii) any and all liability, including without limitation special, consequential or incidental damages, and (iii) any and all implied warranties, including warranties of fitness for particular purpose, non-infringement and merchantability.

Statements regarding the suitability of products for certain types of applications are based on Vishay's knowledge of typical requirements that are often placed on Vishay products in generic applications. Such statements are not binding statements about the suitability of products for a particular application. It is the customer's responsibility to validate that a particular product with the properties described in the product specification is suitable for use in a particular application. Parameters provided in datasheets and / or specifications may vary in different applications and performance may vary over time. All operating parameters, including typical parameters, must be validated for each customer application by the customer's technical experts. Product specifications do not expand or otherwise modify Vishay's terms and conditions of purchase, including but not limited to the warranty expressed therein.

Except as expressly indicated in writing, Vishay products are not designed for use in medical, life-saving, or life-sustaining applications or for any other application in which the failure of the Vishay product could result in personal injury or death. Customers using or selling Vishay products not expressly indicated for use in such applications do so at their own risk. Please contact authorized Vishay personnel to obtain written terms and conditions regarding products designed for such applications.

No license, express or implied, by estoppel or otherwise, to any intellectual property rights is granted by this document or by any conduct of Vishay. Product names and markings noted herein may be trademarks of their respective owners.