# Vz = 23.0 V (typ.) Automotive Alternator Diode SG-C17LXZ Series



### Description

The SG-C17LXZ series are the rectification diodes designed for alternator circuit of automotives, and have zener characteristics with high surge capability.

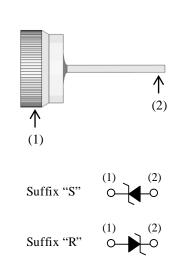
They are provided in a press-fit type package that has high heat release capability, and high reliability for high temperature and humid environment. In addition, the bridge circuit can be configured easily in small area by using suffix "R" type and suffix "S" type of reverse polarity type.

#### Features

- T<sub>J</sub> = 235 °C Capability Suitable for High Reliability and Automotive Requirement
- Thermal Fatigue Capability: 5,000 cyc.
- High Surge Capability
- RoHS Compliant

#### Applications

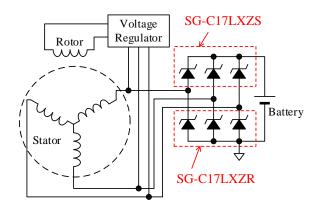
• Alternator Circuit for the 12 V Battery Automotive



Not to scale

Pin No.	Suffix "S"	Suffix "R"
(1)	Cathode	Anode
(2)	Anode	Cathode

## **Typical Application**



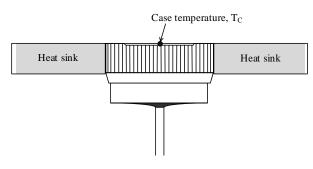
#### **Selection Guide**

Package Press-fit

Part Number	I <sub>F(AV)</sub>	T <sub>J</sub> (Max.)	Vz		
Part Number			Min.	Max.	
SG-C17LXZS	35 A	225 °C	20.0 V	26 0 V	
SG-C17LXZR	55 A	255 C	20.0 V	20.0 V	

### **Absolute Maximum Ratings**

Unless otherwise specified, $T_A = 2$	5 °C			
Parameter	Symbol	Conditions	Rating	Unit
Peak Reverse Voltage	V <sub>RM</sub>		17	V
Average Forward Current	$I_{F(AV)}$	See Figure 1 and Figure 3.	35	А
Surge Forward Current	I <sub>FSM</sub>	Half cycle sine-wave, positive side, 10ms, one shot.	350	А
Surge Reverse Voltage	V <sub>RSM</sub>	One shot, see Figure 2.	50	V
Junction Temperature	TJ		-40 to 235	°C
Case Temperature	T <sub>C</sub>		-40 to 215	°C
Storage Temperature	T <sub>STG</sub>		-40 to 215	°C



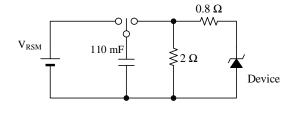


Figure 1. Case Temperature Measurement Conditions

Figure 2. Surge Reverse Voltage Measurement Circuit (JASO A-1)

## **Electrical Characteristics**

Unless otherwise specified,  $T_A = 25 \ ^{\circ}C$ 

Parameter	Symbol	Conditions	Min.	Тур.	Max.	Unit
Forward Voltage Drop	$V_{\rm F}$	$I_F = 100 \text{ A}, t = 5 \text{ ms}$	_	_	1.25	V
Reverse Leakage Current	I <sub>R</sub>	$V_R = V_{RM}$	_	_	1	μA
Breakdown Voltage	Vz	$I_Z = 10 \text{ mA}$	20.0	23.0	26.0	V
Thermal Resistance	R <sub>th(j-C)</sub>	(1)			0.6	°C/W

 $<sup>^{(1)}\,</sup>R_{th(j\text{-}C)}$  is thermal resistance between junction and case. Case temperature is measured as shown in Figure 1.

**Rating and Characteristic Curves** 

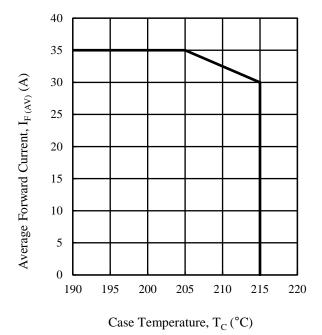


Figure 3. Power Dissipation Curves<sup>(2)</sup>

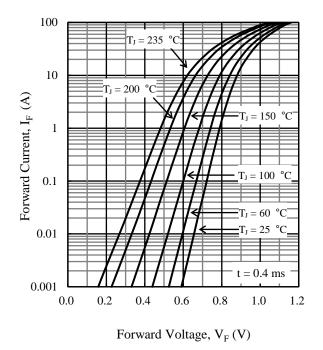


Figure 4. IF vs. VF Typical Characteristics

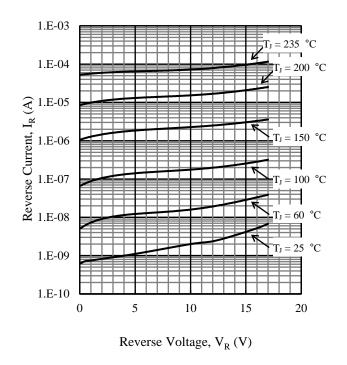


Figure 5. I<sub>R</sub> vs. V<sub>R</sub> Typical Characteristics

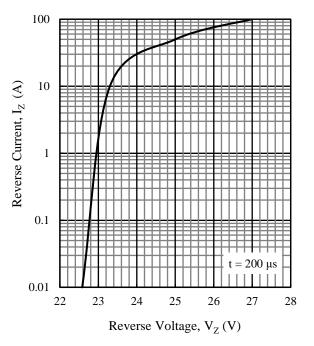


Figure 6. Iz vs. Vz Typical Characteristics

<sup>(2)</sup> See Figure 1 for the measurement conditions of case temperature.

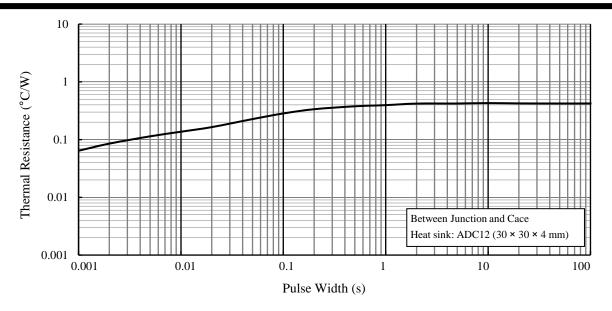
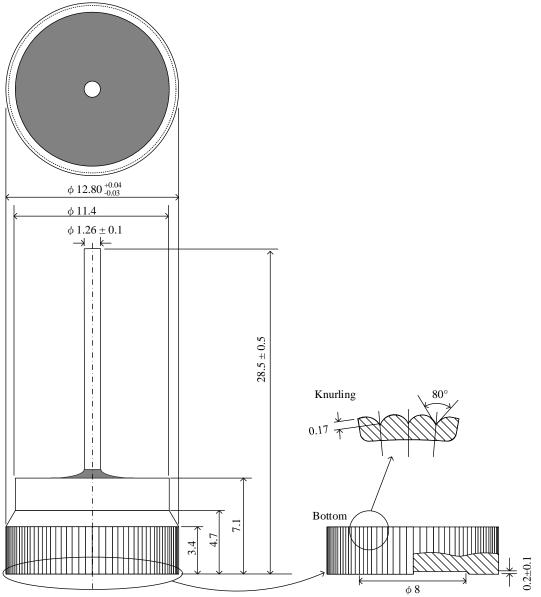


Figure 7. Typical Transient Thermal Resistance <sup>(3)</sup>

<sup>&</sup>lt;sup>(3)</sup> See Figure 1 for measurement conditions of lead temperature.

### **Physical Dimensions**

• Press-fit



#### NOTES:

- Dimensions in millimeters
- Knurling number: 78
- Lead treatment: Pb-free (RoHS compliant)
- Must be press-fit into the heatsink when used.
- Dimensions without tolerances have a tolerance of  $\pm 0.2$ .

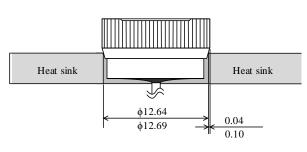
#### • Heatsink

- Recommended hole size and interference: See Figure 8
- Recommended heatsink material: ADC12 or the aluminum die-casting that has same characteristics as ADC12
- Recommended heatsink material strength: 140 to 160 Hv

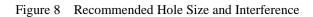
#### • How to Press-fit

Note followings when the product is pressed into the heatsink.

- Press pin contact area: See Figure 9 (The press pin must not be pressed to "No press area")
- Recommended press pin form: See Figure 10
- Contact area between the press pin and the product: ≥30 mm<sup>2</sup> (If the contact area is too small, the product package is deformed and the product damage may be caused.)
- Maximum press load: ≤10,000 N (See Figure 11)



Unit: mm



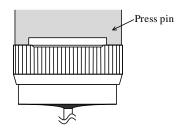


Figure 10 Recommended Press Pin Form

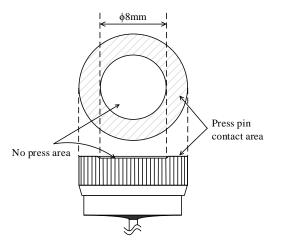


Figure 9 Press Pin Contact Area

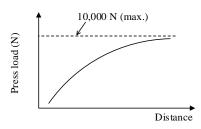


Figure 11 Maximum Press Load

## **Marking Diagram**

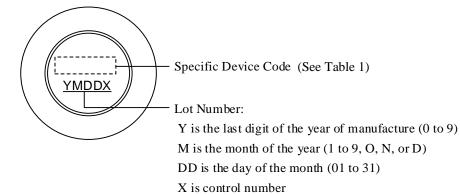


Table 1. Specific Device Code

Specific Device Code	Part Number		
AC23S	SG-C17LXZS		
AC23R	SG-C17LXZR		

#### **Important Notes**

- All data, illustrations, graphs, tables and any other information included in this document (the "Information") as to Sanken's products listed herein (the "Sanken Products") are current as of the date this document is issued. The Information is subject to any change without notice due to improvement of the Sanken Products, etc. Please make sure to confirm with a Sanken sales representative that the contents set forth in this document reflect the latest revisions before use.
- The Sanken Products are intended for use as components of electronic equipment or apparatus (transportation equipment and its control systems, home appliances, office equipment, telecommunication equipment, measuring equipment, etc.). Prior to use of the Sanken Products, please put your signature, or affix your name and seal, on the specification documents of the Sanken Products and return them to Sanken. If considering use of the Sanken Products for any applications that require higher reliability (traffic signal control systems or equipment, disaster/crime alarm systems, etc.), you must contact a Sanken sales representative to discuss the suitability of such use and put your signature, or affix your name and seal, on the specification documents of the Sanken Products and return them to Sanken, prior to the use of the Sanken Products. The Sanken Products are not intended for use in any applications that require extremely high reliability such as: aerospace equipment; nuclear power control systems; and medical equipment or systems, whose failure or malfunction may result in death or serious injury to people, i.e., medical devices in Class III or a higher class as defined by relevant laws of Japan (collectively, the "Specific Applications"). Sanken assumes no liability or responsibility whatsoever for any and all damages and losses that may be suffered by you, users or any third party, resulting from the use of the Sanken Products in the Specific Applications or in manner not in compliance with the instructions set forth herein.
- In the event of using the Sanken Products by either (i) combining other products or materials or both therewith or (ii) physically, chemically or otherwise processing or treating or both the same, you must duly consider all possible risks that may result from all such uses in advance and proceed therewith at your own responsibility.
- Although Sanken is making efforts to enhance the quality and reliability of its products, it is impossible to completely avoid the occurrence of any failure or defect or both in semiconductor products at a certain rate. You must take, at your own responsibility, preventative measures including using a sufficient safety design and confirming safety of any equipment or systems in/for which the Sanken Products are used, upon due consideration of a failure occurrence rate and derating, etc., in order not to cause any human injury or death, fire accident or social harm which may result from any failure or malfunction of the Sanken Products. Please refer to the relevant specification documents and Sanken's official website in relation to derating.
- No anti-radioactive ray design has been adopted for the Sanken Products.
- The circuit constant, operation examples, circuit examples, pattern layout examples, design examples, recommended examples, all information and evaluation results based thereon, etc., described in this document are presented for the sole purpose of reference of use of the Sanken Products.
- Sanken assumes no responsibility whatsoever for any and all damages and losses that may be suffered by you, users or any third party, or any possible infringement of any and all property rights including intellectual property rights and any other rights of you, users or any third party, resulting from the Information.
- No information in this document can be transcribed or copied or both without Sanken's prior written consent.
- Regarding the Information, no license, express, implied or otherwise, is granted hereby under any intellectual property rights and any other rights of Sanken.
- Unless otherwise agreed in writing between Sanken and you, Sanken makes no warranty of any kind, whether express or implied, including, without limitation, any warranty (i) as to the quality or performance of the Sanken Products (such as implied warranty of merchantability, and implied warranty of fitness for a particular purpose or special environment), (ii) that any Sanken Product is delivered free of claims of third parties by way of infringement or the like, (iii) that may arise from course of performance, course of dealing or usage of trade, and (iv) as to the Information (including its accuracy, usefulness, and reliability).
- In the event of using the Sanken Products, you must use the same after carefully examining all applicable environmental laws and regulations that regulate the inclusion or use or both of any particular controlled substances, including, but not limited to, the EU RoHS Directive, so as to be in strict compliance with such applicable laws and regulations.
- You must not use the Sanken Products or the Information for the purpose of any military applications or use, including but not limited to the development of weapons of mass destruction. In the event of exporting the Sanken Products or the Information, or providing them for non-residents, you must comply with all applicable export control laws and regulations in each country including the U.S. Export Administration Regulations (EAR) and the Foreign Exchange and Foreign Trade Act of Japan, and follow the procedures required by such applicable laws and regulations.
- Sanken assumes no responsibility for any troubles, which may occur during the transportation of the Sanken Products including the falling thereof, out of Sanken's distribution network.
- Although Sanken has prepared this document with its due care to pursue the accuracy thereof. Sanken does not warrant that it is error free and Sanken assumes no liability whatsoever for any and all damages and losses which may be suffered by you resulting from any possible errors or omissions in connection with the Information.
- Please refer to our official website in relation to general instructions and directions for using the Sanken Products, and refer to the relevant specification documents in relation to particular precautions when using the Sanken Products.
- All rights and title in and to any specific trademark or tradename belong to Sanken and such original right holder(s).