

# SMLV56 Series

## SRGB2

3528(1411) 3.5×2.8mm(t=0.6mm)

#### **Features**

- ·High Brightness Tri-Color LEDs
- ·Low height and improved color mixture made possible by flat frame structure.





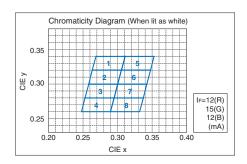
#### **Product Specifications**

	Chip Structure		Absolute Maximum Ratings (Ta=25°C)					Electrical and Optical Characteristics (Ta=25°C)											
Part No.		Emitting Color	Power Dissipation PD(mW)	Forward Current IF(mA)	Peak Forward Current IFP(mA)			Temperature			May		Domin Min.* <sup>1</sup> (nm)	Typ.	May *1	th λD IF(mA)	Lumino Min. (mcd)		nsity Iv IF(mA)
•	AlGaInP on Si	Red		50					2.1		10	5	619	624	629		450	700	
■SMLV56RGB1W	InGaN	Green	400	40	100	5	-40 to +85	-40 to +100	3.3	20			520	527	535	20	710	1200	20
•	on SiC	Blue		40					3.3			-	465	470	475		220	400	

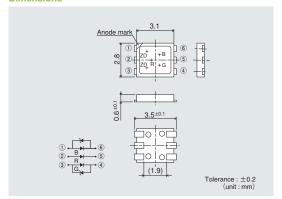
\*1=Reference

#### **Chromaticity Coordinates**

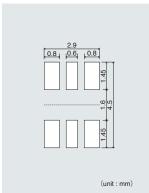
Electrical and Optical Characteristics (Ta=25°C)											
	Chromaticity Coord		Luminous intensity Iv								
	(x, y)	IF(mA)	Min. (mcd)	Typ. (mcd)	IF(mA)						
		(R)12			(R)12						
	(0.30, 0.30)	(G)15	1100	1700	(G)15						
		(B)12			(B)12						



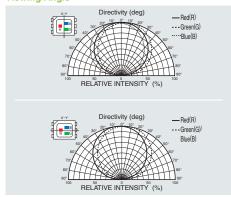
#### Dimensions



#### **Recommended Solder Pattern**

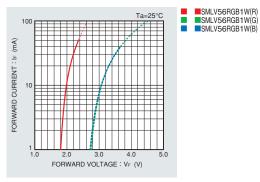


Viewing Angle

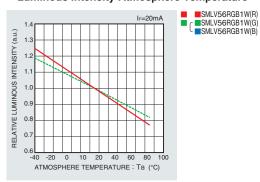


#### **Electrical Characteristics Curves**

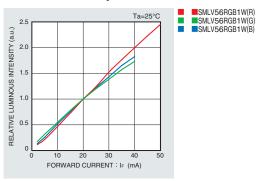
#### Forward Current-Forward Voltage



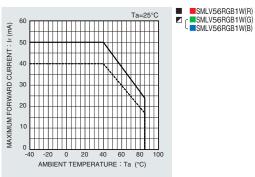
#### Luminous Intensity-Atmosphere Temperature



#### Luminous Intensity-Forward Current



### Derating



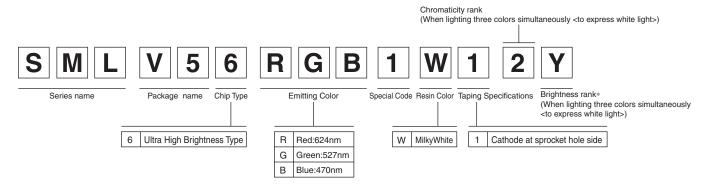
#### **Rank Reference of Brightness**

#### ■SMLV56RGB1W

SIVILVO	ond	DIW									(-	Га=25°С, I	F=20mA)	
	Package	Height	Luminous											
	Package size (mm)	(mm)		220 to 280	280 to 360	355 to 460	450 to 560	560 to 710	710 to 900	900 to 1100	1100 to 1400	1400 to 1800	1800 to 2200	
			Red					R						
Chip LEDs	3528	0.0	Green							(	3			
with Reflector	3526	0.6	Blue	В										
ricilector			White									WB		

\*When lighting three colors simultaneously <to express white light>

#### Part No. Construction



- \* Concerning the Brightness rank
- Please refer to the rank chart above for luminous intensity classification.
- Please refer to the Chromaticity diagram for color classification.
- Part name is individual for each rank.
- When shipped as sample, the part name will be a representative part name.

  General products are free of ranks. Please contact sales if rank appointment is needed.

#### **Packing Specification**

ROHM LED products are being shipped with desiccant (silica gel) concluded in moisture-proof bags.

Please contact the nearest sales office or distributer if necessary.

#### Notes

No copying or reproduction of this document, in part or in whole, is permitted without the consent of ROHM Co.,Ltd.

The content specified herein is subject to change for improvement without notice.

The content specified herein is for the purpose of introducing ROHM's products (hereinafter "Products"). If you wish to use any such Product, please be sure to refer to the specifications, which can be obtained from ROHM upon request.

Examples of application circuits, circuit constants and any other information contained herein illustrate the standard usage and operations of the Products. The peripheral conditions must be taken into account when designing circuits for mass production.

Great care was taken in ensuring the accuracy of the information specified in this document. However, should you incur any damage arising from any inaccuracy or misprint of such information, ROHM shall bear no responsibility for such damage.

The technical information specified herein is intended only to show the typical functions of and examples of application circuits for the Products. ROHM does not grant you, explicitly or implicitly, any license to use or exercise intellectual property or other rights held by ROHM and other parties. ROHM shall bear no responsibility whatsoever for any dispute arising from the use of such technical information.

The Products specified in this document are intended to be used with general-use electronic equipment or devices (such as audio visual equipment, office-automation equipment, communication devices, electronic appliances and amusement devices).

The Products specified in this document are not designed to be radiation tolerant.

While ROHM always makes efforts to enhance the quality and reliability of its Products, a Product may fail or malfunction for a variety of reasons.

Please be sure to implement in your equipment using the Products safety measures to guard against the possibility of physical injury, fire or any other damage caused in the event of the failure of any Product, such as derating, redundancy, fire control and fail-safe designs. ROHM shall bear no responsibility whatsoever for your use of any Product outside of the prescribed scope or not in accordance with the instruction manual.

The Products are not designed or manufactured to be used with any equipment, device or system which requires an extremely high level of reliability the failure or malfunction of which may result in a direct threat to human life or create a risk of human injury (such as a medical instrument, transportation equipment, aerospace machinery, nuclear-reactor controller, fuel-controller or other safety device). ROHM shall bear no responsibility in any way for use of any of the Products for the above special purposes. If a Product is intended to be used for any such special purpose, please contact a ROHM sales representative before purchasing.

If you intend to export or ship overseas any Product or technology specified herein that may be controlled under the Foreign Exchange and the Foreign Trade Law, you will be required to obtain a license or permit under the Law.



Thank you for your accessing to ROHM product informations. More detail product informations and catalogs are available, please contact us.

## ROHM Customer Support System

http://www.rohm.com/contact/