

650V N-Channel MOSFET


FEATURES

- Fast switching
- 100% avalanche tested
- Improved dv/dt capability

APPLICATIONS

- Switch Mode Power Supply (SMPS)
- Uninterruptible Power Supply (UPS)
- Power Factor Correction (PFC)

Device Marking and Package Information					
Device	Package	Marking			
TMA4N65L	TO-220F	A4N65L			
TMP4N65L	TO-220	P4N65L			
TMU4N65L	TO-251	U4N65L			
TMD4N65L	TO-252	D4N65L			



Absolute Maximum Ratings $T_c = 25^{\circ}C$, unless otherwise noted							
Deveneder	Symbol	Value				11	
Parameter		TO-220F	TO-220	TO-251	TO-252	Unit	
Drain-Source Voltage ($V_{GS} = 0V$)	V _{DSS}	650			V		
Continuous Drain Current	I _D	3			A		
Pulsed Drain Current (note1)	I _{DM}	12				А	
Gate-Source Voltage	V _{GSS}	±30				V	
Single Pulse Avalanche Energy (note2)	E _{AS}	90			mJ		
Avalanche Current (note1)	I _{AR}	3			А		
Repetitive Avalanche Energy (note1)	E _{AR}	10			mJ		
Power Dissipation ($T_c = 25^{\circ}C$)	P _D	30 45			W		
Operating Junction and Storage Temperature Range	T _J , T _{stg}	-55~+150			°C		

Thermal Resistance							
Beremeter	Symbol	Value				l lm it	
Parameter		TO-220F	TO-220	TO-251	TO-252	Unit	
Thermal Resistance, Junction-to-Case	R _{thJC}	4.1	2.8		°C/W		
Thermal Resistance, Junction-to-Ambient	R _{thJA}	62.5	60				



Specifications $T_J = 25^{\circ}C$, unless otherwise noted									
Densmalar		T	Value						
Parameter	Symbol	Test Conditions	Min.	Тур.	Max.	Unit «.			
Static									
Drain-Source Breakdown Voltage	$V_{(BR)DSS}$	$V_{GS} = 0V, I_{D} = 250 \mu A$	650			V			
Zero Gate Voltage Drain Current	I _{DSS}	$V_{DS} = 650V, V_{GS} = 0V, T_{J} = 25^{\circ}C$			1	μA			
Gate-Source Leakage	I _{GSS}	V_{GS} = $\pm 30V$			±100	nA			
Gate-Source Threshold Voltage	V _{GS(th)}	$V_{DS} = V_{GS}, I_D = 250 \mu A$	3.0		4.0	V			
Drain-Source On-Resistance (Note3)	R _{DS(on)}	V _{GS} = 10V, I _D = 1.5A		2.7	3.2	Ω			
Dynamic									
Input Capacitance	C _{iss}			462		pF			
Output Capacitance	C _{oss}	$V_{GS} = 0V,$ $V_{DS} = 25V,$		54.2					
Reverse Transfer Capacitance	C _{rss}	f = 1.0MHz		8.8					
Total Gate Charge	Q _g			13.5		nC			
Gate-Source Charge	Q _{gs}	$V_{DD} = 520V, I_D = 3.0A, V_{GS} = 10V$		2					
Gate-Drain Charge	Q _{gd}			6					
Turn-on Delay Time	t _{d(on)}			10		ns			
Turn-on Rise Time	t _r	V 400V I 3.0A		25					
Turn-off Delay Time	t _{d(off)}	$V_{\text{DD}} = 400\text{V}, \text{I}_{\text{D}} = 3.0\text{A},$ $\text{R}_{\text{G}} = 25 \ \Omega$		40					
Turn-off Fall Time	t _f			52					
Drain-Source Body Diode Character	istics								
Continuous Body Diode Current	I _S	T 0500			3	A			
Pulsed Diode Forward Current	I _{SM}	T _C = 25 °C			12				
Body Diode Voltage	V _{SD}	T _J = 25°C, I _{SD} = 3.0A, V _{GS} = 0V			1.4	V			
Reverse Recovery Time	t _{rr}	V _{GS} = 0V,I _S = 3.0A,		220		ns			
Reverse Recovery Charge	Q _{rr}	$di_{\rm F}/dt = 100A /\mu s$		3		μC			

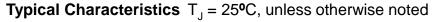
Notes

- 1. Repetitive Rating: Pulse width limited by maximum junction temperature
- 2. I_{AS} = 3A, V_{DD} = 50V, R_{G} = 25 Ω , Starting T_{J} = 25 °C
- 3. Pulse Test: Pulse width \leq 300µs, Duty Cycle \leq 1%

TMA4N65L,TMU4N65L,TMD4N65L, TMP4N65L



Wuxi Tongfang Microelectronics Company



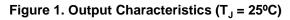
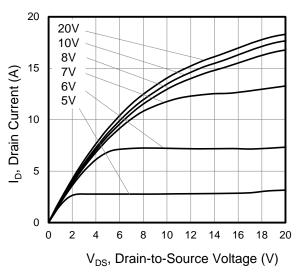
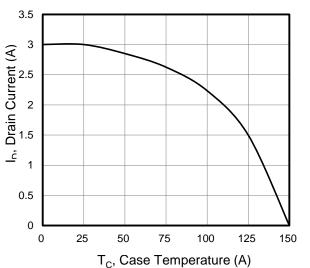


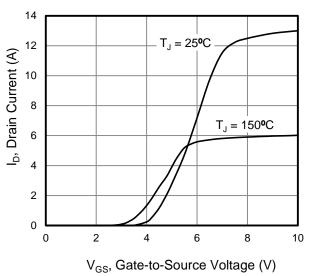
Figure 2. Body Diode Forward Voltage

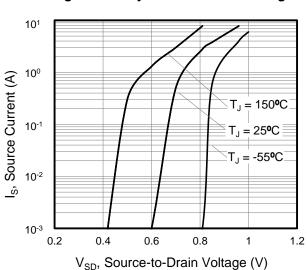




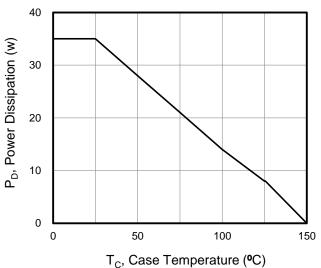




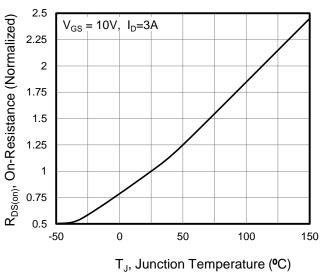










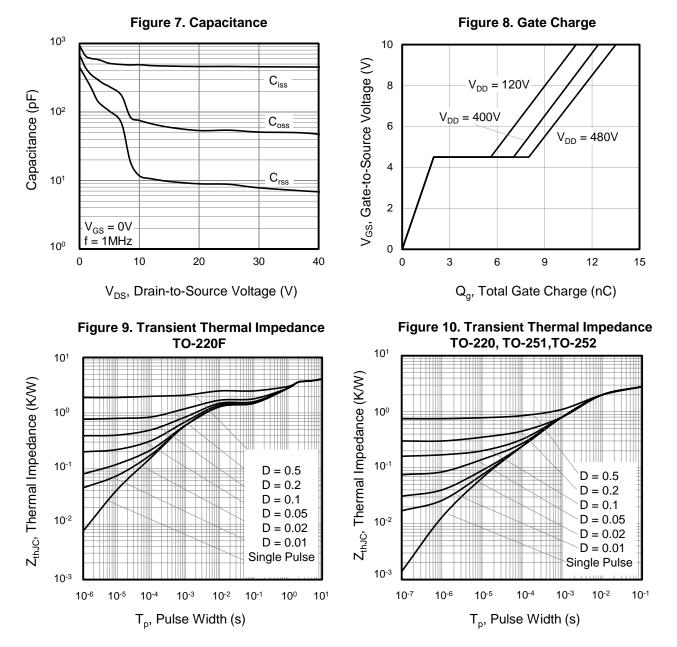


TMA4N65L,TMU4N65L,TMD4N65L, TMP4N65L

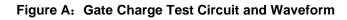


Wuxi Tongfang Microelectronics Company

Typical Characteristics $T_J = 25^{\circ}C$, unless otherwise noted







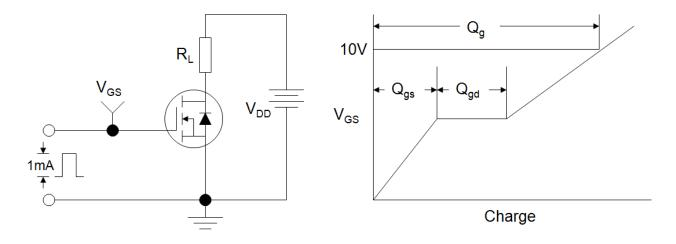


Figure B: Resistive Switching Test Circuit and Waveform

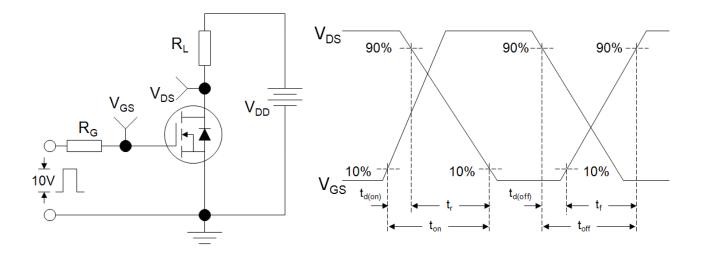
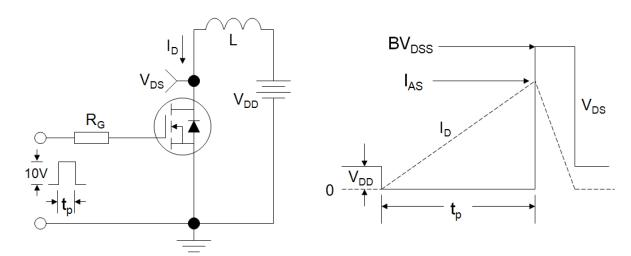
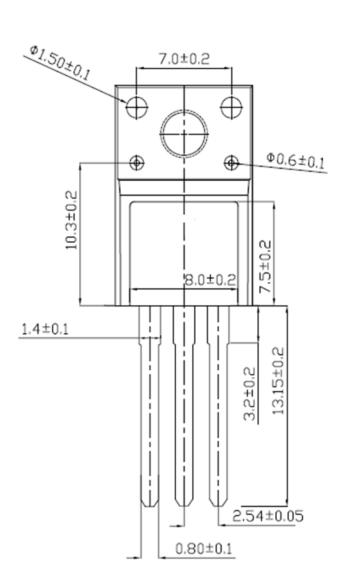


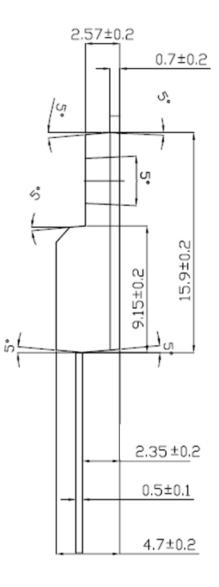
Figure C: Unclamped Inductive Switching Test Circuit and Waveform





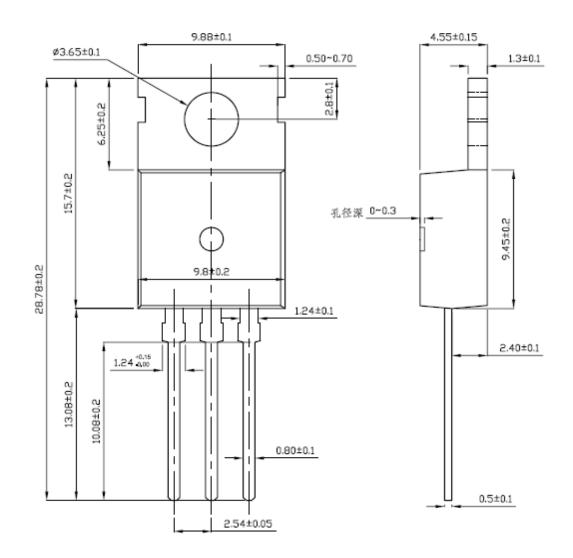
TO-220F





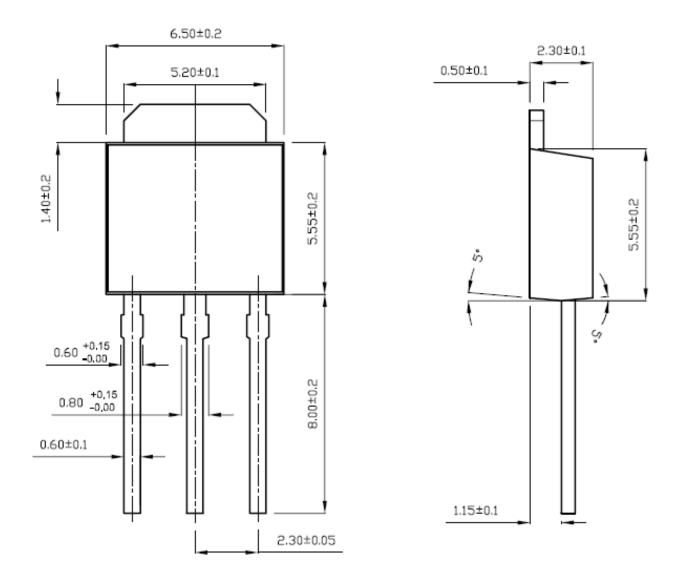


TO-220



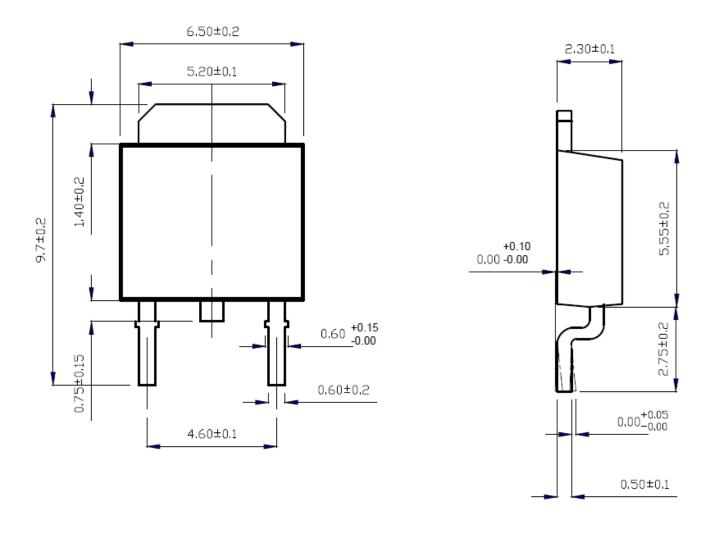


TO-251





TO-252





Disclaimer

All product specifications and data are subject to change without notice.

For documents and material available from this datasheet, Wuxi Tongfang does not warrant or assume any legal liability or responsibility for the accuracy, completeness of any product or technology disclosed hereunder.

No license, express or implied, by estoppels or otherwise, to any intellectual property rights is granted by this document or by any conduct of Wuxi Tongfang.

The products shown herein are not designed for use in medical, life-saving, or life-sustaining applications unless. Customers using or selling Wuxi Tongfang products not expressly indicated for use in such applications do so entirely at their own risk and agree to fully indemnify Wuxi Tongfang for any damages arising or resulting from such use or sale.

Wuxi Tongfang disclaims any and all liability arising out of the use or application of any product described herein or of any information provided herein to the maximum extent permitted by law. The product specifications do not expand or otherwise modify Wuxi Tongfang's terms and conditions of purchase, including but not limited to the warranty expressed therein, which apply to these products.

Wuxi Tongfang Microelectronics CO., LTD. strives to supply high-quality high-reliability products. However, any and all semiconductor products fail with some probability. It is possible that these probabilistic failures could give rise to accidents or events that could endanger human lives that could give rise to smoke or fire, or that could cause damage to other property. When designing equipment, adopt safety measures so that these kinds of accidents or events cannot occur. Such measures include but are not limited to protective circuits and error prevention circuits for safe design, redundant design, and structural design.

In the event that any or all Wuxi Tongfang products (including technical data, services) described or contained herein are controlled under any of applicable local export control laws and regulations, such products must not be exported without obtaining the export license from the authorities concerned in accordance with the above law.

Information (including circuit diagrams and circuit parameters) herein is for example only; it is not guaranteed for volume production. Wuxi Tongfang believes information herein is accurate and reliable, but no guarantees are made or implied regarding its use or any infringements of intellectual property rights or other rights of third parties.