

Hall Effect Base Linear Current Sensor

Features:

- Diameter 9.0 mm conductor through hole
- Output voltage proportional to AC and DC current
- Wide sensing current range 0~70A at 5V volt.
- High sensitivity 36 mV/A
- Wide operating voltage range 3.0~12 V.
- Low operating current 3mA
- Isolation voltage 4000V
- Ratiometric output from supply voltage
- 23K Hz Bandwidth



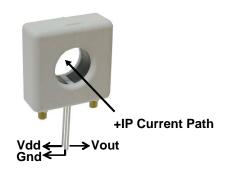
Functional Description:

The Winson WCS1700 current sensor provides economical and precise solution for both DC and AC current sensing in industrial, commercial and communications systems. The unique package provides easy implementation without breaking original system and makes current sensing possible. Typical applications include motor control, load detection and management, over-current fault detection and any intelligent power management system etc...

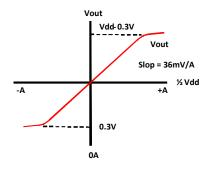
The WCS1700 consists of a precise, low-temperature drift linear hall sensor IC with temperature compensation circuit and a diameter 9.0mm through hole. Users can use system's own electric wire by pass it through this hole to measure passing current. This design allows system designers to monitor any current path without breaking or changing original system layout at all. Any current flowing through this hole will generate a magnetic field which is sensed by the integrated Hall IC and converted into a proportional voltage.

The terminals of the conductive path are electrically isolated from the sensor leads. This allows the WCS1700 current sensor to be used in applications requiring electrical isolation without the use of opto-isolators or other costly isolation techniques and make system more competitive in cost.





Vout vs. Primary Current



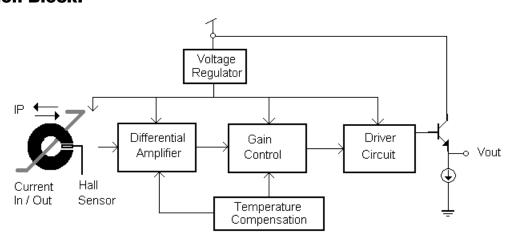
Absolute Maximum Range

Supply Voltage, Vdd	14V
Pass Through Wire Diameter	9.0mm
Output Current Sink	0.4mA
Output Current Source	2mA
Basic Isolation Voltage	4000V
Operating Temperature Range, Ta	
	+125°C
Storage Temperature Range,Ts	
	+150°C
Power Dissipation, Pd	1W

Order Information		(Vdd = 5V)		
Dort No	Concitivity	Current range		

Part No.	Sensitivity	Current range		
WCS1700	26>//A	DC:± 0 ~ 70A		
	36mV/A	AC: rms 50A		

Function Block:



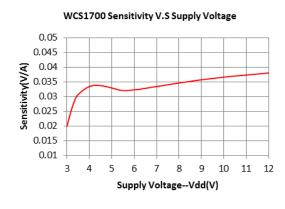
WCS1700

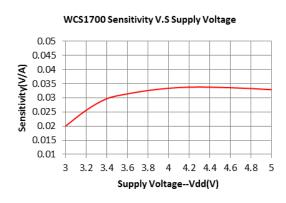
Electrical Characteristics:	(T=+25°C, Vdd=5.0V)
------------------------------------	---------------------

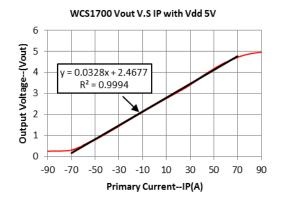
Characteristic	Symbol	Test Conditions	Min	Тур	Max	Units
Supply Voltage	Vdd	_	3.0		12	V
Supply Current	Isupply	IP =0 A		3.5	6.0	mA
Zero Current Vout	Vog	IP =0 A (DC Mode	2.4	2.5	2.6	V
Conductor Through Hole	_	_	_	9.0	_	mm²
Sensitivity	Sens	IP= +-10 A	28	36	42	mV/A
Bandwidth	BW	_		23	_	kHz
Measurable Current Range	MR	Vdd=5V (DC Mode)		±70	_	А
	IVIK	Vdd=5V (AC RMS)		50	_	A
Temperature Drift	riangle Vout	Ip =0 A		±0.5	_	mV/°C
Output Noise	V_{Np-p}	Ip =0 A		7.5	_	mV
	$V_{Np-p(0.01uF)}$	Ip =0 A, C = 0.01uF	_	1	_	IIIV

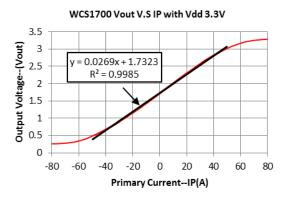
^{1.}All output-voltage measurements are made with a voltmeter having an input impedance of at least $100 k\Omega$

Characteristic Diagrams:



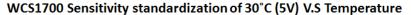


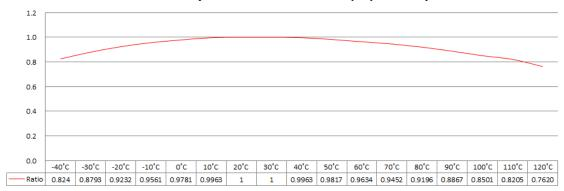




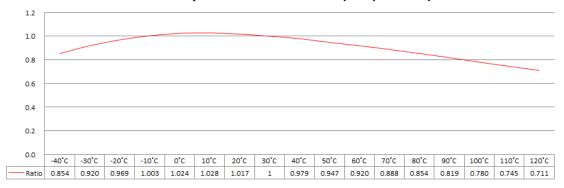
^{2.} Do not apply any 'resistor load' on output pin, it will degrade IC's performance.



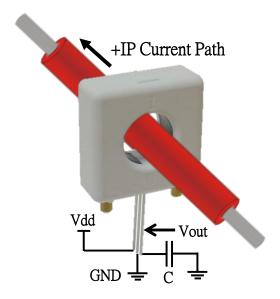




WCS1700 Sensitivity standardization of 30°C (3.3V) V.S Temperature



Application Circuit:

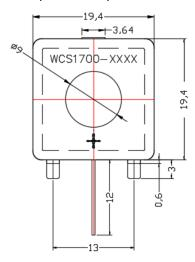


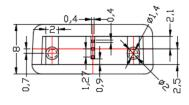
Capacitor C(0.01uF~0.1uF) is recommend to be connected between Vout and GND to reduce output noise.

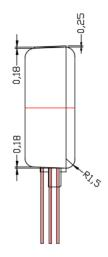


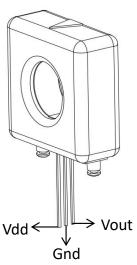
Package Information:



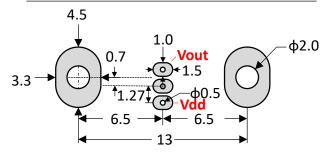








PCB Layout Reference View (Top View)



WCS Application Note : please refer to Winson Website -> Products-> Application Note -> WCS Application Note :

http://www.winson.com.tw/Product/83