ITACHI

www.DataSheetAll.en KAOHSIUNG HITACHI **ELECTRONICS CO.,LTD** P.O. BOX 26-27 2.13TH EAST ST. K.E.P.Z. KAOHSIUNG TAIWAN R.O.C. TEL:(07) 8211101(10 LINE) TELEX:81903 KHE FAX:(07) 821-5860

FOR MESSRS.

DATE, Apr.26, '99

CUSTOMER'S ACCEPTANCE SPECIFICATIONS

SP14Q002-T CONTENTS

No.	ITEM	SHEET No.	PAGE
1	COVER	7B64PS 2701-SP14Q002-T-1	1-1/1
2	RECORD OF REVISION	7B64PS 2702-SP14Q002-T-1	2-1/1
3	MECHANICAL DATA	7B64PS 2703-SP14Q002-T-1	3-1/1
4	ABSOLUTE MAXIMUM RATINGS	7B64PS 2704-SP14Q002-T-1	4-1/1
5	ELECTRICAL CHARACTERISTICS	7B64PS 2705-SP14Q002-T-1	5-1/1
6	OPTICAL CHARACTERISTICS	7B64PS 2706-SP14Q002-T-1	6-1/2~2/2
7	BLOCK DIAGRAM	7B64PS 2707-SP14Q002-T-1	7-1/1
8	INTERFACE TIMING	7B64PS 2708-SP14Q002-T-1	8-1/3~3/3
9	DIMENSIONAL OUTLINE	7B63PS 2709-SP14Q002-T-1	9-1/2
		7B64PS 2709-SP14Q002-T-1	9-2/2
10	QUALITY STANDARD	7B64PS 2710-SP14Q002-T-1	10-1/3~3/3
11	PRECAUTION IN DESIGN	7B64PS 2711-SP14Q002-T-1	11-1/3~3/3
12	DESIGNATION OF LOT MARK	7B64PS 2712-SP14Q002-T-1	12-1/1
13	PRECAUTION FOR USE	7B64PS 2713-SP14Q002-T-1	13-1/1

* WHEN PRODUCT WILL BE DISCONTINUED, CUSTOMER WILL BE INFORMED BY HITACHI WITH TWELVE MONTHS PRIOR ANNOUNCEMENT.

	* 071,511a - H
ACCEPTED BY;	PROPOSED BY,
-	

KAOHSIUNG HITACHI	Sh.			
TO CONTROLLED	O11.	7B64PS 2701-SP14Q002—T-1	PAGE	1-1/1
ELECTRONICO CO LER	NI.	70041 3 2701-31 14002-1-1	IAOL	1 = 1/ 1
ELECTRONICS CO.,LTD.	No.			

RECORD OF REVISION

D	ATE	SHEET No.	SUMMARY

KAOHSIUNG HITACHI		A == 00 200	Sh.	7B64PS 2702-SP14Q002-T-1	DACE	0.4/4
ELECTRONICS CO.,LTD.	DATE		No.	7B04PS 2702-SP14Q002-1-1	PAGE	Z-1/1

3. GENERAL SPECIFICATIONS

(1) PART NAME SP14Q002-T

(2) MODULE SIZE 167.0(W)mm×109.0(H)mm×10.0 (D)mm(max.)

(3) EFFECTIVE DISPLAY AREA 120 mm min. x 89 mm min

(4) DOT SIZE $0.345(W) \text{min.} \times 0.345(H) \text{min}$

(5) DOT PITCH $0.360(W) \text{mm} \times 0.360(H) \text{mm}$

(6) NUMBER OF DOTS 320 (W) \times 240 (H)

(7) DUTY 1/240

(8) LCD BLACK / WHITE TYPE (NEGATIVE TYPE)

THE UPPER POLARIZER IS ANT-GLARE

TYPE

THE POTTOM POLARIZER IS

TRANSFLECTIVE TYPE

(9) VIEWING DIRECTION 6 O'CLOCK

(10) BACK LIGHT COLD CATHODE FLUORESCENT LAMP.

KAOHSIUNG HITACHI ELECTRONICS CO.,LTD. DATE Apr.26.'99 Sh. No. 7B64PS 2703-SP14Q002-T-1 PAGE 3-1/1

4. ABSOLUTE MAXIMUM RATINGS

4.1 ELECTRICAL ABSOLUTE MAXIMUM RATINGS.

VSS=0V:STANDARD

ITEM	SYMBOL	MIN.	MAX.	UNIT	COMMENT
POWER SUPPLY FOR LOGIC	VDD-VSS	0	6	V	
POWER SUPPLY FOR LC DRIVING	VDD-V0	0	27.5	V	
INPUT VOLTAGE	Vi	0.3	VDD+0.3	V	NOTE 1
INPUT CURRENT	li	0	1	Α	
STATIC ELECTRICITY	-	-	100	-	NOTE 2

NOTE 1. DISP-OFF, FRAME, LOAD, CP, D0~D3.

NOTE2. MAKE CERTAINS YOU ARE GROUNDED WHEN HANDLING LCM.

4.2 ENVIRONMENTAL ABSOLUTE MAXIMUM RATINGS.

4.2 ENVIRONMENTAL ADOCESTE MAXIMOM KATINGO.										
ITEM	OPERATING		STO	RAGE	OMMNT					
	MIN.	MAX.	MIN.	MAX.						
AMBIENT TEMPERATURE	0°C	50°C	-20°C	60°C	NOTE 2,3					
		NOTE 5								
HUMIDITY	DITY NOTE 1		NOTE 1		WITHOUT CONDENSATION					
		2.45m/s ²		11.76m/s ²						
VIBRATION	-	(0.25G)	-	(1.2G)	NOTE 4					
				NOTE 5						
		29.4m/s ²		490.0m/s ²						
SHOCK	-	(3 G)	-	(50 G)	XYZ DIRECTIONS					
				NOTE 5						
CORROSIVE GAS	NOT ACC	EPTABLE	NOT ACCEPTABLE							

NOTE 1 Ta<=40°C: 85%RH max.

Ta>40°C: ABSOLUTE HUMIDITY MUST BE LOWER.

THAN THE HUMIDITY OF 85% RH AT 40°C

NOTE 2 Ta AT -0° C < 48HRS, AT 60° C < 168HRS.

NOTE 3 BACKGROUND COLOR CHANGES SLIGHTLY DEPENDING ON AMBIENT TEMPERATURE. THE PHENOMENON IS REVERSIBLE.
HIGHER STARTING VOLTAGE OF CFL AND HIGHER LCD DRIVING VOLTAGE ARE NEEDED WHILE OPERATING AT 0°C. THE FILE TIME OF CFL WILL BE REDUCED WHILE OPERATING AT 0°C WILL BE LOWER.

NOTE 4 5Hz~100Hz (EXCEPT RESONALCE FREQUENCY AND X,Y,Z EACH DIRECTION WITHIN 1 HOUR)

NOTE 5 THE MODULE SHOULD OPERATED NORMALLY AFTER FINISH THE TEST.

KAOHSIUNG HITACHI	DATE	Apr 26 '00	Sh.	7B64PS 2704-SP14Q002-T-1	DACE	4-1/1
ELECTRONICS CO.,LTD.	DATE	Apr.26.'99	No.	7B64PS 2704-SP14Q002-1-1	PAGE	4-1/1

5. ELECTRICAL CHARACTERISTICS

5.1 ELECTRICAL CHARACTERISTICS

ITEM	SYMBOL	CONDITION	MIN.	TYP.	MAX.	UNIT
POWER SUPPLY VOLTAGE	VDD-VSS	-	5.0-5%	5.0	5.0+5%	V
FOR LOGIC						
POWER SUPPLY VOLTAGE	VEE-VSS	-	-23.1	-22.0	-20.9	V
FOR LC DRIVING						
INPUT VOLTAGE	VI	L LEVEL	0.8VDD	•	VDD	V
NOTE 1		H LEVEL	0	1	0.2VDD	V
POWER SUPPLY CURRENT	IDD	VDD-VSS=5.0V	-	6.0	-	mA
FOR LOGIC NOTE 4		VDD-V0=-22.0V				
POWER SUPPLY VOLTAGE	IEE	VDD-VSS=5.0V	-	5.0	-	mA
FOR LC DROVING NOTE 4		VDD-VO=-22.0V				
RECOMMENDED LC		Ta= 0° C , ϕ = 0°	-	23.0	-	V
DROVONG VOLTAGE	VDD-V0	Ta=25°C , φ= 0°	-	22.0	-	V
NOTE 3		Ta=40°C , φ= 0°	-	21.0	-	V
FRAME FREQUENCY	fFRAME	-	70	75	80	Hz

NOTE 1 DISP-OFF, fFRAME, LOAD, CP, D0~D3.

NOTE 2 RECOMMENDED LC DRIVING VOLTAGE FLUCTATE ABOUR +/-1.0V BY EACH MODULE.

NOTE 3 NEED TO MAKE SURE OF FLICKING AND RIPPLING OF DISPLAY WHEN SETTING THE FRAME FREQUENCY IN YOU SET.
TEST PATTERN IS ALL "Q"

NOTE 4 fFRAME=75Hz , D0~D3=0,1,0,1..... VDD-V0=22.0V , Ta=25°C

5.2 ELECTRICAL CHARACTERISTICS OF BACKLIGHT

ITEM	SYMBOL	MIN.	TYP.	MAX.	UNIT	NOTE
LAMP VOLTAGE	VL	-	300	•	V	Ta=25°C
FREQUENCY	fL	-	70	85	kHz	Ta=25°C
LAMP CURRENT	IL	4	5	6	mΑ	Ta=25°C
STARTING	VS	(1000)	-	-	V	Ta=25°C
DISCHARGE COLTAGE						

PLEASE CERTAINLY INFORM HITACHI BEFORE DESIGNING LAMP DRIVE CIRCUIT ACCORDING TO THE ABOVE SPECIFICATIONS.

KAOHSIUNG HITACHI	DATE	Apr 26 '00	Sh.	7B64PS 2705-SP14Q002-T-1	PAGE	E 1/1
ELECTRONICS CO.,LTD.	DATE	Apr.26.'99	No.	7864PS 2705-SP14Q002-1-1	PAGE	5-1/1

6. OPTICAL CHARACTERISTICS

6.1 OPTICAL CHARACTERISTICS

Ta=25°C(BACKLIGHT ON)

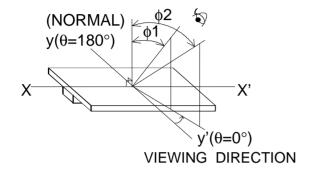
ITEM	SYMBOL	CONDITIONAL	MIN.	TYP.	MAX.	UNIT	NOTE
VIEWING AREA	φ2-φ1	K>=2.0	ı	40	-	deg	1,2
CONTRAST RATIO	K	φ=0°, θ=0°	•	(5)	-	1	3
RESPONSE TIME (RISE)	tr	φ=0°, θ=0°	•	120	-	ms	4
RESPONSE TIME (FALL)	tf	φ=0°, θ=0°	-	150	-	ms	4

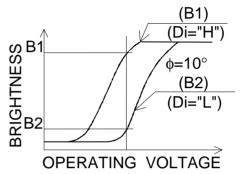
(MEASURE CONDITION BY HITACHI)

NOTE 3. DEFINITION OF CONTRAST "K"

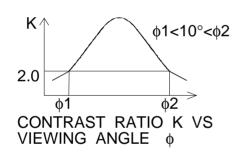
NOTE 1. DEFINITION OF θ AND ϕ

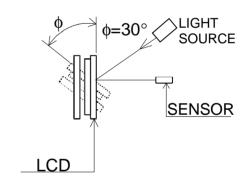
K= BRIGHTNESS ON SELECTED DOT (B1)
BRIGHTNESS ON NON-SELECTED DOT (B2)



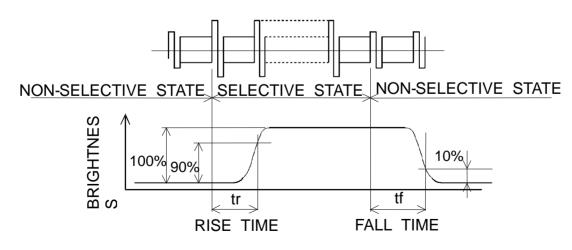


NOTE 2. DEFINITION OF VIEWING ANGLE \$\phi\$1 AND \$\phi\$2.





NOTE 4. DEFINITION OF OPTICAL RESPONSE



KAOHSIUNG HITACHI	DATE	Apr 26 '00	Sh.	7B64PS 2706-SP14Q002-T-1	DACE	6 1/2
ELECTRONICS CO.,LTD.	DATE		No.	7B04P3 2700-3P14Q002-1-1	PAGE	0-1/2

6.2 OPTICAL CHARACTERISTICS OF BACKLIGHT

ITEM	MIN.	TYP.	MAX.	UNIT	NOTE
BRIGHTNESS		(10)		cd/m²	IL=5mA
BRIGHTNESS		(10) - cd/m ²		Cu/III	NOTE 1,2
RISE TIME		E		MINUTE	IL=5mA
RISE TIME		5		IVIINOTE	BRIGHTNESS 80%
BRIGHTNESS UNIFORMITY			. / 20	%	UNDERMENTIONED
DRIGHTINESS UNIFORIVITY	-	-	+/-30	- /0	NOTE 1,3

CFL: INITIAL, Ta=25°C, VDD-V0=22.0V

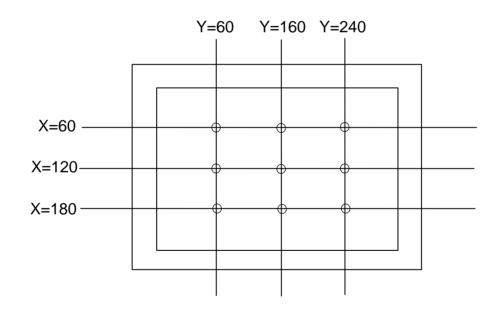
DISPLAY DATA SHOULD BE ALL "ON".

NOTE 1. MEASUREMENT AFTER 10 MINUTES OF CFL OPERATING.

NOTE 2. BRIGHTNESS CONTROL: 100%

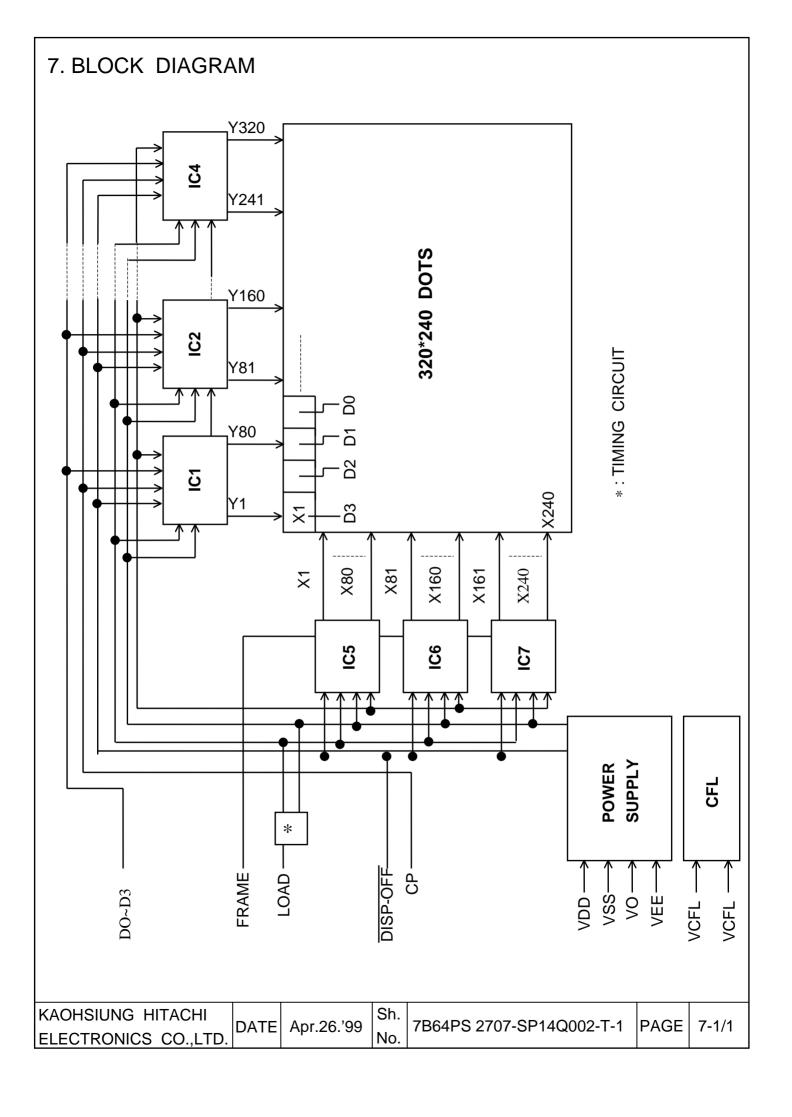
NOTE 3.MEASURE OF THE FOLLOWING 9 PLACES ON THE DISPLAY.

DEFINITION OF THE BRIGHTNESS TOLERANCE.



(MAX OR MIN BRIGHTNESS - AVERAGE BRIGHTNESS) *100%

ELECTRONICS CO.,LTD. DATE Apr.26.'99 No. 7B64PS 2706-SP14Q002-T-1 PAGE 6-2/2	KAOHSIUNG HITACHI	DATE		Sh.	7B64PS 2706-SP14Q002-T-1	PAGE	6-2/2
--	-------------------	------	--	-----	--------------------------	------	-------

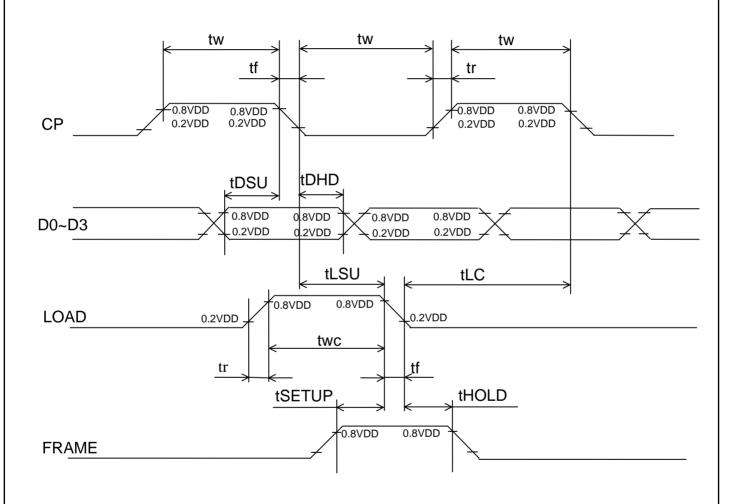


8. INTERFACE TIMING CHART 8.1 INTERFACE TIMING CHART 52.1μS<=T<=59.5μS LOAD СР X1 X240 X1 D3 (Y1 XY5) . Y317 D2 (Y2 XY6 Y318 D1 (Y3 XY7) Y319 Y4 XY8 D0 M **FRAME** LOAD 240*T **FRAME** X1 D0~D3 $\langle x239 \rangle \langle x240 \rangle$ KAOHSIUNG HITACHI Sh. DATE | Apr.26.'99 7B64PS 2708-SP14Q002-T-1 PAGE 8-1/3 ELECTRONICS CO.,LTD. No.

8.2 TIMING CHARACTERISTICS

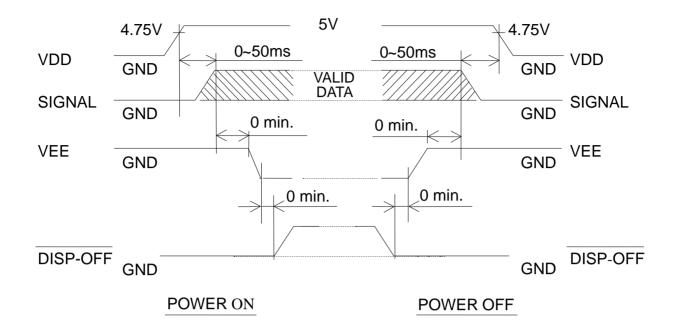
0°C<=Ta=50°C,VDD=5.0V+/-5%

			,		
ITEM	SYMBOL	MIN.	TYP.	MAX.	UMIT
CLOCK FREQUENCY	fCP	-	-	6.5	MHz
CLOCK PULSE WIDTH	tW	63	-	-	ns
CLOCK RISE, FALL TIME	tr,tf	-	-	20	ns
DATA SET UP TIME	tDSU	50	-	-	ns
DATA HOLD TIME	tDHD	50	-	-	ns
LOAD SET UP TIME	tLSU	80	-	-	ns
LOAD _ CLOCK TIME	tLC	100	-	-	ns
"FRAME" SET UP TIME	tSETUP	100	-	-	ns
"FRAME" HOLD TIME	tHOLD	100	-	-	ns
"LOAD" PULSE WIDTH	tWC	125	-	-	ns



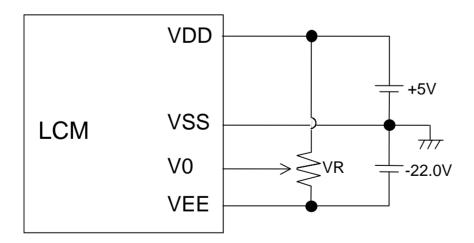
KAOHSIUNG HITACHI	DATE	Apr 26 '00	Sh.	7B64PS 2708-SP14Q002-T-1	PAGE	8-2/3
ELECTRONICS CO.,LTD.	DATE	Apr.26.'99	No.	7B04F3 2708-3F14Q002-1-1	PAGE	0-2/3

8.3 TIMING OF POWER SUPPLY AND INTERFACE SIGNAL



THE MISSING PIXELS MAY OCCUR WHEN THE LCM IS SRIVEN EXCEPT ABOVE POWER INTERFACE TIMING SEQUENCE.

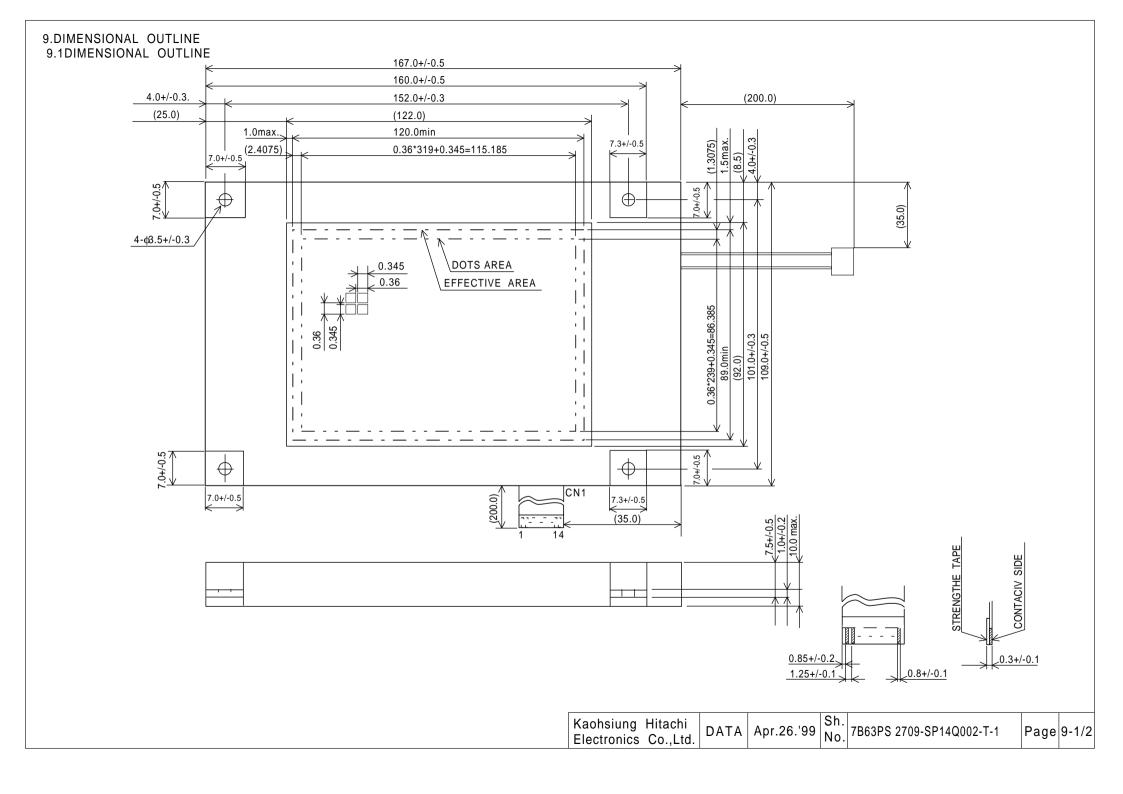
8.4 POWER SUPPLY FOR LCM



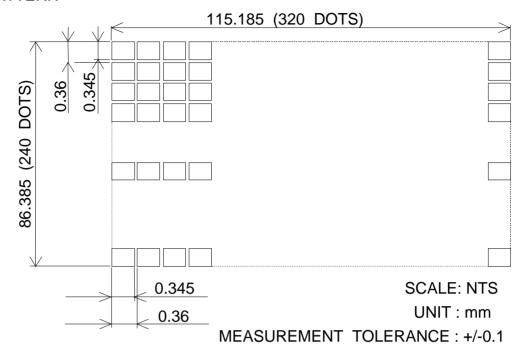
NOTE (1) VR : $10k\Omega$

NOTE (2) WE RECOMMEND TO ADD FUSE (1A) TO VDD LINE.

KAOHSIUNG HITACHI	DATE	An # 00 '00	Sh.	7D64D6 2709 6D44O002 T 4	DACE	0.3/3
ELECTRONICS CO.,LTD.	DATE		No.	7B64PS 2708-SP14Q002-T-1	PAGE	8-3/3



9.2 DISPLAY PATTERN



9.3 INTERFACE PIN CONNECTION

FPC: PITCH 1.0mm 16 PINS INTERFACE **FUNCTION** PIN No. **SIGNAL LEVEL** DISPLAY DATA LCM I/F1 H/L 1 D0 D1 3 D2 4 D3 5 **DISP-OFF** H/L H:ON / L:OFF FIRST LINE MARKER 6 **FRAME** Н 7 N.C 8 LOAD $H \rightarrow L$ DATA LATCH CP $H{
ightarrow} L$ 9 DATA SHIFT 10 **VDD** POWER SUPPLY FOR LOGIC 11 **VSS GND** 12 **VEE** POWER SUPPLY FOR LC 13 V0 OPERATING VOLTAGE LC DRIVING 14 **VSS GND**

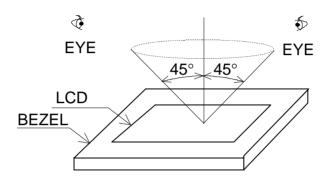
INTER	RFACE PIN No.		SIGNAL LEVEL		FUNCTION		
CFL	CFL I/F	1	VCFL	-	POWER SUPPLY FOR CFL		
		2	N.C	-	-		
		3	N.C	-	-		
		4	VCFL	-	CFL GND		

CFL I/F: J. A. E. / IL - G - 4S - S3C2

KAOHSIUNG HITACHI	DATE	Apr 26 '00	Sh.	7B64PS 2709-SP14Q002-T-1	PAGE	0.2/2
ELECTRONICS CO.,LTD.	DATE		No.	7B04F3 2709-3F14Q002-1-1	PAGE	9-2/2

10. APPEARANCE STANDARD

- 10.1 APPEARANCE INSPECTION CONDITIONS (IN THE EFFECTIVE VIEWING AREA) VISUAL INSPECTION SHOULD BE UNDER THE FOLLOWING CONDITION.
 - (1) IN THE DARK ROOM.
 - (2) WITH CFL PANEL LIGHTED WITH PRESCRIBED INVERTER CIRCUIT.
 - (3) WITH EYES 25cm DISTANCE FROM LCM.
 - (4) VIEWING ANGLE WITHIN 45 DEGREES FROM THE VERTICAL LINE TO THE CENTER LCD.



10.2 DEFINITION OF EACH ZONE

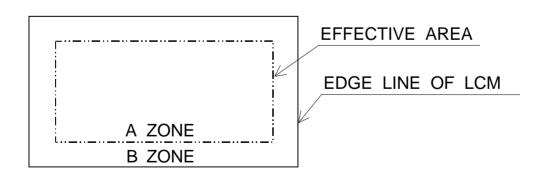
A ZONE: WITHIN THE VIEWING AREA SPECIFIED AT PAGE 9-1/2

OF THIS DOCUMENT.

B ZONE: AREA BETWEEN THE EDGE LINE OF LCD GLASS AND

THE VIEWING AREALINE SPECIFIED AT PAGE 9-1/2 OF THIS

DOCUMENT.



KAOHSIUNG HITACHI	DATE	Apr.26.'99	Sh.	7B64PS 2710-SP14Q002-T-1	DAGE	10.1/3
ELECTRONICS CO.,LTD.	DATE	Apr.26. 99	No.	7B04F3 27 10-3F 14Q002-1-1	FAGE	10-1/3

10.3 APPEARENCE SPECIFICATION

*) IF THE PROBLEM OCCURESS ABOUT THIS ITEM, THE RESPONSIBLE PERSON OF BOTH PARTY (CUSTOMER AND HITACHI) WILL DISCUSS MORE DETAIL.

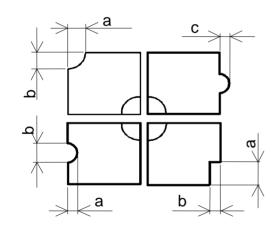
No.	ITEM						Α	В	
	SCRATCHES	DISTINGUISH	ED ONE IS I	NOT AC	CEPT	ABLE	*	-	
		(TO BE JUDG	SED BY HITA	CHI LIN	/IIT S/	AMPLE)			
	DENT	SAME AS AB					*	-	
	WRINKLES IN POLARIZER	SAME AS AB	OVE				*	-	
	BUBBLES	AVERAGE I	DIAMETER	MA	KIMUN	I NUMBER			
		D(m		A		PTABLE			
			<=0.2		IGN	ORE			
		0.2 <d< td=""><td><=0.3</td><td colspan="3">12</td><td>O</td><td>-</td></d<>	<=0.3	12			O	-	
		0.3 <d< td=""><td></td><td colspan="3">3</td><td></td><td></td></d<>		3					
		0.5<	0.5 <d< td=""><td></td><td>NE</td><td></td><td></td></d<>			NE			
	STAINS,		FILAMENTOUS						
	FOREIGN	LENGTH WIDTH				MUM NUMBER	Ο	-	
	MATERIALS	L(mm) W(mm		,		CEPTABLE			
	DARK SPOT	L<=2.0 W<=0				IGNORE			
		L<=3.0	0.03 <w<=0< td=""><td>0.05</td><td></td><td>6</td><td></td><td></td></w<=0<>	0.05		6			
L		-	0.05 <w< td=""><td></td><td></td><td>NONE</td><td></td><td></td></w<>			NONE			
			ROUND						
			AVERAGE DIA- MAXIMUM NUMBER MINIMUM						
		METER D(mm)							
С		D<0.2	IGNOF	RE		-	O	-	
		0.2 <=D<0.33				10mm			
		0.33<=D	NON	l .					
		THE WHOLE	FILAMENT	OUS + R	OUND) = 10			
D		NUMBER							
		THOSE WIPE					О	О	
	COLOR TONE	TO BE JUDG		HI LIMIT	SAM	IPLE	O	-	
	COLOR UNIFORMITY	SAME AS ABO		1			O	-	
	PINHOLE	AVERAGE				NUMBER			
		D(m		A		TABLE			
			=0.15			ORE			
		0.15 <d<=< td=""><td></td><td></td><td></td><td>0</td><td></td><td></td></d<=<>				0			
			=0.015			ORE			
	CONTRAST	AVERAGE	CONTRAST	MAXIN		MINIMUM	O	-	
	IRREGULARITY	DIAMETER		NUME		SPACE			
	(SPOT)	D(mm)		ACCEPT					
		D<=0.25		IGNO		-			
		0.25 <d<=0.35< td=""><td></td><td></td><td></td><td>20mm</td><td></td><td></td></d<=0.35<>				20mm			
		0.35 <d<=0.5< td=""><td>HITACHI</td><td>4</td><td></td><td>20mm</td><td></td><td></td></d<=0.5<>	HITACHI	4		20mm			
		0.5 <d< td=""><td></td><td>NON</td><td>١E</td><td>-</td><td></td><td></td></d<>		NON	١E	-			

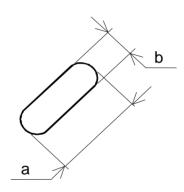
KAOHSIUNG HITACHI	DATE	Apr.26.'99	Sh.	7B64PS 2710-SP14Q002-T-1	DAGE	10-2/3
ELECTRONICS CO.,LTD.	DATE		No.	75041 3 27 10-31 14Q002-1-1	I AGL	10-2/3

No.	ITEM		CRITERIA							
	CONTRAST IRREGULARITY	WIDTH D(mm)	LENGTH L(mm)	MAXIMUM NUMBER	MINIMUM SPACE					
	(LINE)	B(IIIII)	L (111111)	ACCEPTABLE	OI NOL					
L	(FILAMENTOUS)	W<=0.25	L<=1.2	2	20mm					
С		W<=0.2	L<=1.5	3	20mm	О	-			
D		W<=0.15	L<=2.0	3	20mm					
		W<=0.1	L<=3.0	4	20mm					
		THE WHOLE	NUMBER	3						
	RUBBING SCRATCH	TO BE JUDG	SED BY HITA	CHI STANDAF	RD	О	-			

No.	ITEM		CRIT	ERIA
С	DARK SPOTS, WHITE SPOTS	D<=	=0.4	IGNORE
F	FOREIGN MATERIALS (SPOT)	D>	0.4	NONE
L		W<=0.2	L<2.5	<=1
	FOREIGN MATERIALS (LINE)	W<=0.2	L>2.5	NONE
В		W>	0.2	NONE
/		W<=	=0.1	IGNORE
L	SCRATCHES	0.1 <w<=0.2< td=""><td>L<=11.0</td><td><=1</td></w<=0.2<>	L<=11.0	<=1
	SONATORIES	0.1 <w<=0.2< td=""><td>L>=11.0</td><td>NONE</td></w<=0.2<>	L>=11.0	NONE
		W<	0.2	NONE

NOTE (1)





 $\frac{a+b}{2}$ =D...AVERAGE DIANETER

(1) DEFINITION OF LENGTH L AND WIDTH W



KAOHSIUNG HITACHI	DATE	Apr.26.'99	Sh.	7B64PS 2710-SP14Q002-T-1	DAGE	10-3/3
ELECTRONICS CO.,LTD.	DATE		No.	7 DO4F 3 27 10-3F 14Q002-1-1	FAGL	10-3/3

11. PRECAUTION IN DESIGN

11.1 LC DRIVING VOLTAGE (VEE) AND VIEWING ANGLE RANGE.
SETTING VEE OUT OF THE RECOMMENDED CONDITION WILL BE A
CAUSE FOR A CHANGE OF VIEWING ANGLE RANGE.

11.2 CAUTION AGAINST STATIC CHARGE

AS THIS MODULE IS PROVIDED WITH C-MOS LSI, THE CARE TO TAKE SUCH A PRECAUTION AS TO GROUNDING THE OPERATOR'S BODY IS REQUIRED WHEN HANDLING IT.

11.3 POWER ON SEQUENCE

INPUT SIGNALS SHOULD NOT BE APPLIED TO LCD MODULE BEFORE POWER SUPPLY VOLTAGE IS APPLIED AND REACHES TO SPECIFIED VOLTAGE (5V+/-0.5%).

IF ABOVE SEQUENCE IS NOT KEPT, C-MOS LSIS OF LCD MODULES MAY BE DAMAGED DUE TO LATCH UP PROBLEM.

11.4 PACKAGING

- (1) NO. LEAVING PRODUCTS IS PREFERABLE IN THE PLACE OF HIGH HUMIDITY FOR A LONG PERIOD OF TIME. FOR THEIR STORAGE IN THE PLACE WHERE TEMPERATURE IS 35°C OR HIGHER, SPECIAL CARE TO PREVENT THEM FROM HIGH HUMIDITY IS REQUIRED. A COMBINATION OF HIGH TEMPERATURE AND HIGH HUMIDITY MAY CAUSE THEM POLARIZATION DEGRADATION AS WELL AS BUBBLE GENERATION AND POLARIZER PEEL-OFF. PLEASE KEEP THE TEMPERATURE AND HUMIDITY WITHIN THE SPECIFIED RANGE FOR USE AND STORAGE.
- (2) SINCE UPPER/BOTTOM POLARIZERS TEND TO BE EASILY DAMAGED, THEY SHOULD BE HANDLED FULL WITH CARE SO AS NOT TO GET THEM TOUCHED. PUSHED OR RUBBED.
- (3) AS THE ADHESIVES USED FOR ADHERING UPPER/BOTTOM POLERIZERS ARE MADE OF ORGANIC SUBSTANCES WHICH WILL BE DETERIORATED BY A CHEMICAL REACTION WITH SUCH CHEMICALS AS ACETONE, TULUENE, ETHANOLE AND ISOPROPYLALCOHOL. THE FOLLOWING SOLVENTS ARE RECOMMENDED FOR USE:

NORMAL HEXANE

PLEASE CONTACT US WHEN IT IS NECESSARY FOR YOU TO USE CHEMICALS.

(4) LIGHTLY WIPE TO CLEAN THE DIRTY SURFACE WITH ABSORBENT COTTON WASTE OR OTHER SOFT MATERIAL LIKE CHAMOIS, SOAKED IN THE CHAMICALS RECOMMENDED WITHOUT SCRUBBING IT HARDLY. TO PREVENT THE DISPLAY SURFACE FROM DAMAGE AND KEEP THE APPEARANCE IN GOOD STATE, IT IS SUFFICIENT, IN GENERAL, TO WIPE IT WITH ABSORBENT COTTON.

KAOHSIUNG HITACHI	DATE	Apr.26.'99	Sh.	7B64PS 2711-SP14Q002-T-1	DAGE	11_1/3	l
ELECTRONICS CO.,LTD.	DATE	Apr.20. 99	No.	1504F3 2111-3F14Q002-1-1	FAGL	11-1/3	l

- (5) IMMEDIATELY WIPE OFF SALIVA OR WATER DROP ATTACHED ON THE DISPLAY AREA BECAUSE ITS LONG PERIOD ADHERANCE MAY CAUSE DEFORMATION OR FADED COLOR ON THE SPOT.
- (6) FOGY DEW DEPOSITED ON THE SURFACE AND CONTACT TERMINALS DUE TO COLDNESS WILL BE CAUSE FOR POLARIZER DAMAGE, STAIN AND DIRT ON PRODUCT. WHEN NECESSARY TO TAKE OUT THE PRODUCTS FORM SOME PLACE AT LOW TEMPERATURE FOR TEST, ETC. IT IS REQUIRED FOR THEM TO BE WARMED UP IN A CONTAINER ONCE AT THE TEMPERATURE HIGHER THAN THAT OF ROOM.
- (7) TOUCHING THE DISPLAY AREA AND CONTANT TERMINALS WITH BARE HANDS AND CONTAMINATING THEM ARE PROHIBITED, BECAUSE THE STAIN ON THE DISPLAY AREA AND POOR INSULATION BETWEEN TERMINALS ARE OFTEN CAUSED BY BEING TOUCHED BY BARE HANDS. (THERE ARE SOME COSMETICS DETRIMENTAL TO POLARIZERS.)
- (8) IN GENERAL THE QUALITY OF GLASS IS FRAGILE SO THAT IT TENDS TO BE CRACKED OR CHIPPED IN HANDLING, SPECIALLY ON ITS PERPHERY. BECAUSE BE CAREFUL NOT TO GIVE IT SHARP SHOCK CAUSED BY DROPPING DOWN, ETC.

11.5 CAUTION FOR HANDING

THIS LCM (SP14Q002) HAS NO METAL FRAME AND FRONT BEZEL TO PROTECT TCP(TAPE CARRIER PACKAGE). TCP DRIVER IS VERY WEAK AGAINST ANY MECHANICAL STRESS. IF SUCH STRESS APPLIED, OPEN CIRCUIT OF TCP DRIVER MAY OCCUR. AND IT CAN'T BE REPAIRED. PLEASE NOTICE THAT THIS LCM SHOULD BE HANDLED WITH ENOUGH CARE AS FOLLOWS.

- (1) WHEN HANDLING, HOLD LCD GLASS TO AVOID DAMAGING TCP. DO NOT HOLD PCB(PRONTED CIRCUIT BOARD).
- (2) AFTER INCOMING INSPECTION OF THIS LCM, WHEN TAKING OFF INTERFACE CABLE, BE CAREFUL NOT TO MAKE ANY MECHANICAL STRESS TO TCP, SUCH AS BENDING AND TWISTING.

KAOHSIUNG HITACHI		A 00 100	Sh.	7DC4DC 2744 CD44C002 T 4	DAGE	44.0/0
ELECTRONICS CO.,LTD.	DATE	Apr.26.'99	No.	7B64PS 2711-SP14Q002-T-1	PAGE	11-2/3

11.6 CAUTION FOR OPERATION

- (1) IT IS AN INDISPENSABLE CONDITION TO DRIVE LCD'S WITHIN THE SPECIFIED VOLTAGE LIMIT SINCE THE HIGHER VOLTAGE THAN THE LIMIT CAUSES THE SHORTER LCD LIFE. AN ELECTROCHEMICAL REACTION DUE TO DIRECT CURRENT CAUSES LCD'S UNDESIRABLE DETERIORATION, SO THAT THE USE OF DIRECT CURRENT DRIVER SHOULD BE AVOIDED.
- (2) RESPONSE TIME WILL BE EXTREMELY DELAYED AT LOWER
 TEMPERATURE THAN THE OPERATING TEMPERATURE RANGE AND ON
 THE OTHER HAND AT HIGHER TEMPERATURE LCD'S SHOW DARK BULL
 COLOR IN THEM. HOWEVER THOSE PHENOMENA DO NOT MEAN
 MALFUNCTION OR OUT OF ORDER WITH LCD'S WHICH WILL COME
 BACK IN THE SPECIFIED OPERATING TEMPERATURE RANGE.
- (3) IF THE DISPLAY AREA IS PUSHED HARD DURING OPERATION, SOME FONT WILL BE ABNORMALLY DISPLAYED BUT IT RESUMES NORMAL CONDITION AFTER TURNING OFF ONCE.
- (4) A SLIGHT DEW DEPOSITING ON TERMINALS IS A CAUSE FOR ELECTROCHEMICAL REACTION RESULTING IN TERMINAL OPEN CIRCUIT. USAGE UNDER THE RELATIVE CONDITION OF 40°C 50%RH OR LESS IS REQUIRED.

11.7 STORAGE

- IN CASE OF STORING FOR A LONG PERIOD OF TIME (FOR INSTANCE, FOR YEARS) FOR THE PURPOSE OF REPLACEMENT USE, THE FOLLOWING WAYS ARE RECOMMENDED.
- (1) STORAGE IN A PLOYETHYLENE BAG WITH THE OPENING SEALED SO AS NOT TO ENTER FRESH AIR OUTSIDE IN IT, AND WITH NO DESICCANT.
- (2) PLACING IN A DARK PLACE WHERE NEITHER EXPOSURE TO DIRECT SUNLIGHT NOR LIGHT IS, KEEPING TEMPERATURE IN THE RANGE FROM 0 DEGREE C TO 35 DEGREE.
- (3) STORING WITH NO TOUCH ON POLARIZER SURFACE BY ANYTHING ELSE. (IT IS RECOMMENDED TO STORE THEM AS THEY HAVE BEEN CONTAINED IN THE INNER CONTAINER AT THE TIME OF DELIVERY FROM US.)

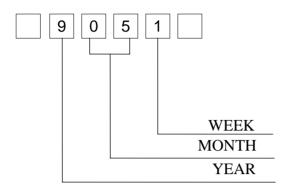
11.8 SAFETY

- (1) IT IS RECOMMENDABLE TO CRASH DAMAGED OR UNNECESSARY LCDS INTO PIECES AND WASH OFF LIQUID CRYSTAL BY EITHER OF SOLVENTS SUCH AS ACETONE AND ETHANOL, WHICH SHOUD BE BURNED UP LATER.
- (2) WHEN ANY LIQUID LEAKED OUT OF A DAMAGED GLASS CELL COMES IN CONTACT WITH YOUR HANDS, PLEASE WASH IT OFF WELL WITH SOAP AND WATER.

KAOHSIUNG HITACHI	DATE	Apr.26.'99	Sh.	7B64PS 2711-SP14Q002-T-1	DAGE	11_3/3
ELECTRONICS CO.,LTD.	DATE		No.	7 B04F 3 27 11-3F 14Q002-1-1	FAGL	11-3/3

12. DESIGNATION OF LOT MARK

LOT MARK
LOT MARK IS CONSISTED OF 4 DIGHT NUMBER.



YEAR	FIGURE IN
	LOT MARK
1999	9
2000	0
2001	1
2002	2
2003	3

NOTE 1. SOME PRODUCTS HAVE ALPHABET AT THE END OR THE FIRST.

	FIGURE IN		FIGURE IN
MONTH	LOT MARK	MONTH	LOT MARK
JAN.	01	JULY.	07
FEB.	02	AUG.	08
MAR.	03	SEPT.	09
APR.	04	OCT.	10
MAY.	05	NOV.	11
JUNE.	06	DEC.	12

WEEK	FIGURE IN
(DAY IN	LOT MARK
CALENDAR	
01~07	1
08~14	2
15~21	3
22~28	4
29~31	5

LOCATION OF LOT MARK: ON THE BACK SIDE OF LCM

9051T

T: MADE IN TAIWAN.

KAOHSIUNG HITACHI	DATE	Apr.26.'99	Sh. No.	7B64PS 2712-SP14Q002-T-1	PAGE	12-1/1
ELECTRONICS CO.,LTD.			INO.			

13. PRECAUTIPON FOR USE

- (1) A LIMIT SAMPLE SHOULD BE PROVIDED BY THE BOTH PARTIES ON AN OCCASION WHEN THE BOTH PARTIES AGREED ITS NECESSITY. JUDGEMENT BY A LIMIT SAMPLE SHALL TAKE EFFECT AFTER THE LIMIT SAMPLE HAS BEEN ESTABLISHED AND CONFIRMED BY THE BOTH PARTIES.
- (2) ON THE FOLLOWING OCCASIONS, THE HANDLING OF THE PROBLEM SHOULD BE DECIDED THROUGH DISCUSSION AND AGREEMENT BETWEEN RESPONSIBLE PERSONS OF THE BOTH PARTIES.
 - (1) WHEN A QUESTION IS ARISEN IN THE SPECIFICATIONS.
 - (2) WHEN A NEW PROBLEM IS ARISEN WHICH IS NOT SPECIFIED IN THIS SPECIFICATIONS.
 - (3) WHEN AN INSPECTION SPECIFICATIONS CHANGE OR OPERATING CONDITION CHANGE IN CUSTOMER IS REPORTED TO HITACHI, AND SOME PROBLEM IS ARISEN IN THIS SPECIFICATION DUE TO THE CHANGE.
 - (4) WHEN A NEW PROBLEM IS ARISEN AT THE CUSTOMER'S OPERAT-ING SET FOR SAMPLE EVALUATION IN THE CUSTOMER SITE.

THE PRECAUTION THAT SHOULD BE OBSERVED WHEN HANDLING LCM HAVE BEEN EXPLAINED ABOVE. IF ANY POINTS ARE UNCLEAR OR IF YOU HAVE ANY REQUESTS, PLEASE CONTACT HITACHI.

KAOHSIUNG HITACHI	DATE	Apr.26.'99	Sh.	 7B64PS 2713-SP14Q002-T-1	DAGE	12_1/1
ELECTRONICS CO.,LTD.	DATE		No.	7 D04F 3 27 13-3F 14Q002-1-1	FAGL	13-1/1